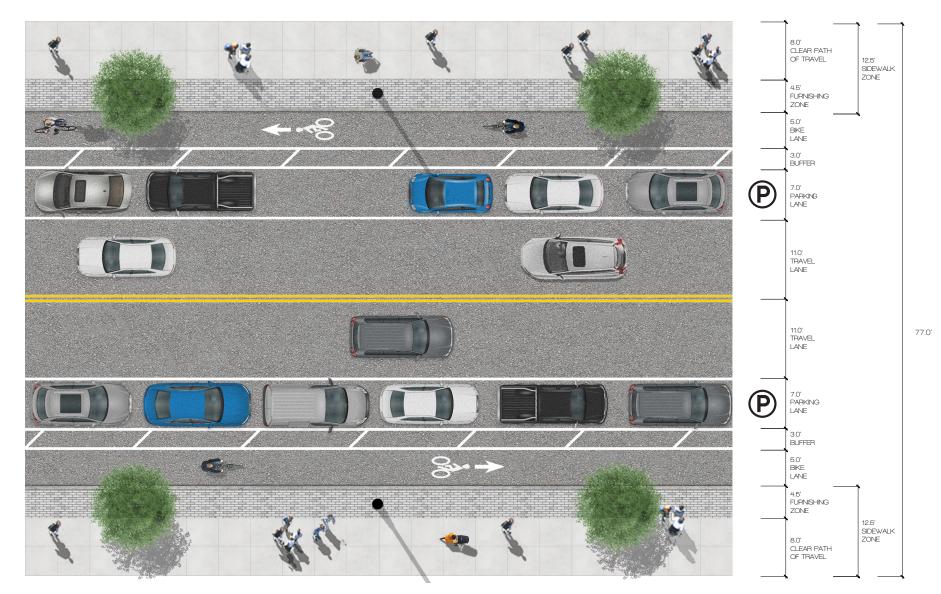


ROADWAY DESIGN GUIDELINES TYPICAL PLANS + CROSS SECTIONS

NOTE: THESE PLANS & CROSS SECTIONS ARE INTENDED TO SERVE AS GENERAL GUIDANCE AND CONSIDERATIONS FOR TYPICAL ROADWAY DESIGNS WITHIN THE CITY OF BOSTON. VARIATIONS TO THESE TYPICAL PLANS & CROSS SECTIONS MAY BE MADE WITH APPROVAL FROM THE PUBLIC WORKS DEPARTMENT DEPENDING ON THE OVERALL DESIGN CONTEXT. STATE AND FEDERAL STANDARDS AND GUIDELINES ALONG WITH ENGINEERING JUDGEMENT MUST ALSO BE CONSIDERED.

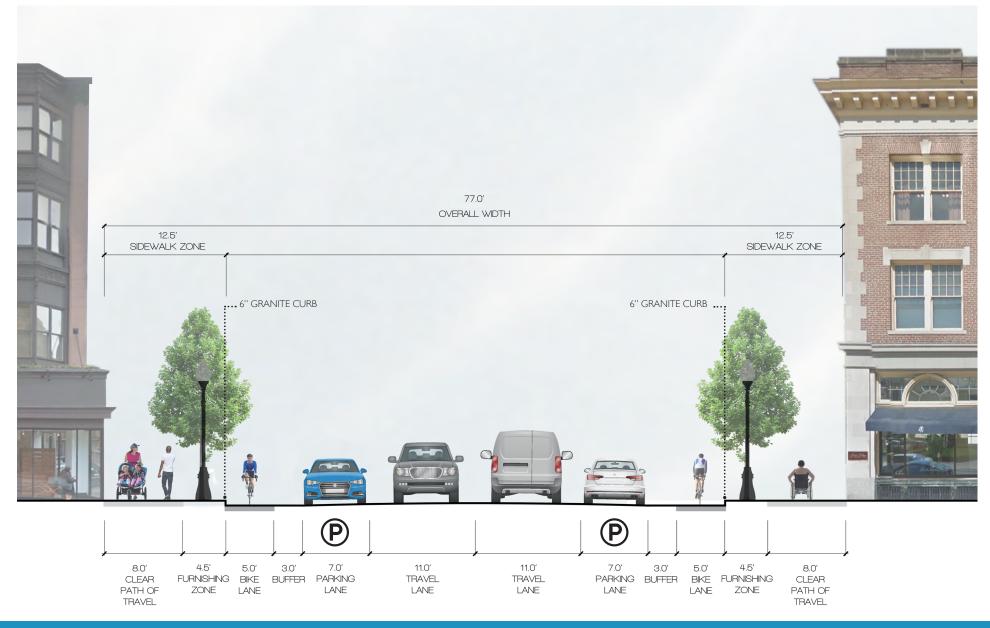


ROADWAY DESIGN GUIDELINES ARTERIAL STREET - TYPICAL LAYOUT - PLAN



I CITY HALL SQUARE ROOM 710 BOSTON, MA 02201-2024

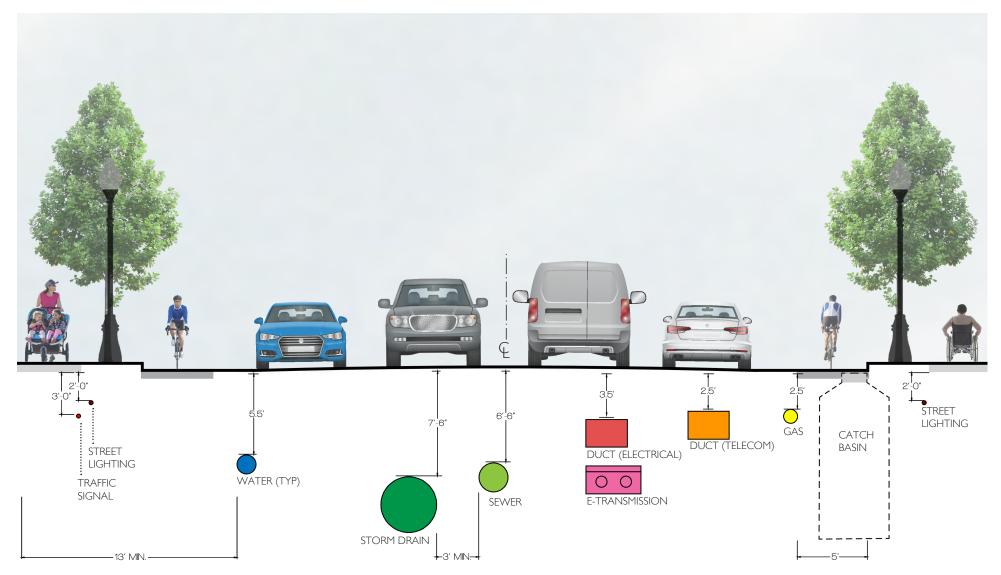
ROADWAY DESIGN GUIDELINES ARTERIAL STREET - TYPICAL LAYOUT - SECTION



I CITY HALL SQUARE ROOM 710 BOSTON, MA 02201-2024 PUBLIC WORKS DEPARTMENT (T): 617 635 4968 (E): PWDEngineering@boston.gov

2

ROADWAY DESIGN GUIDELINES ARTERIAL STREET - TYPICAL LAYOUT - UTILITIES SECTION



NOTE: ALL DIMENSIONS TO BE IMPLEMENTED UNLESS OTHERWISE APPROVED BY PWD.

I CITY HALL SQUARE ROOM 710 BOSTON, MA 02201-2024

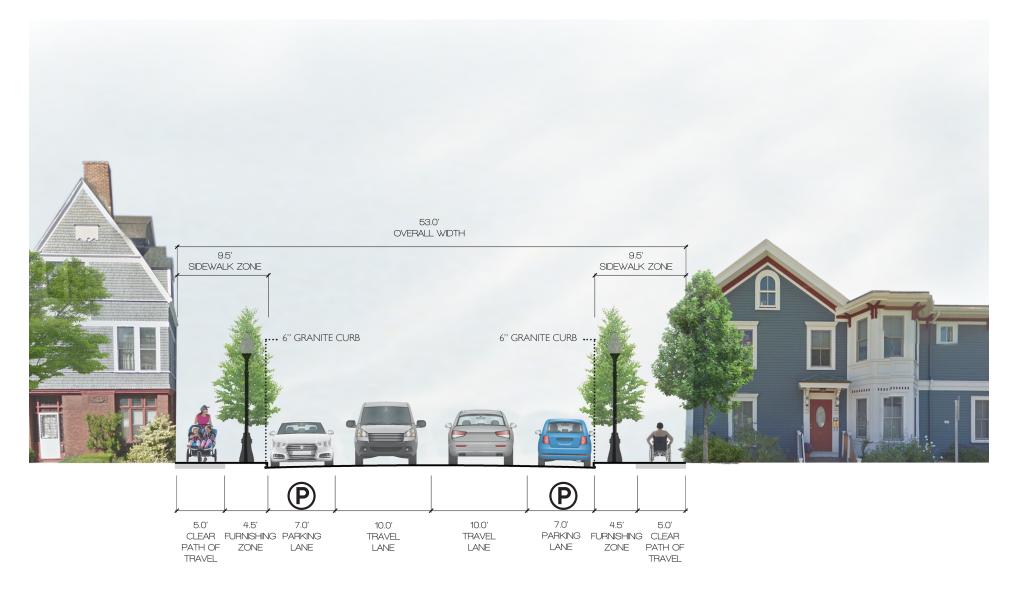
ROADWAY DESIGN GUIDELINES LOCAL STREET - TYPICAL LAYOUT - PLAN



I CITY HALL SQUARE ROOM 710 BOSTON, MA 02201-2024 PUBLIC WORKS DEPARTMENT (T): 617 635 4968 (E): PWDEngineering@boston.gov

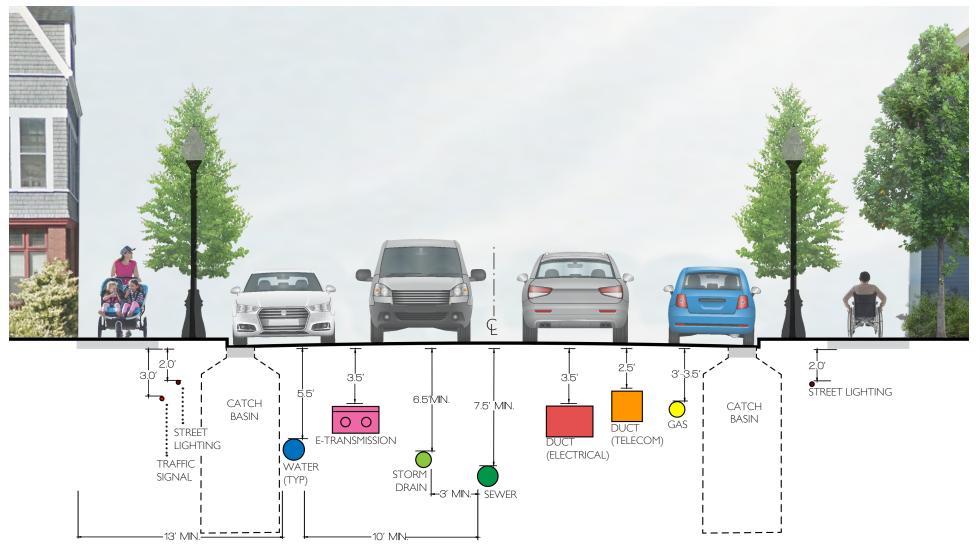
4

ROADWAY DESIGN GUIDELINES LOCAL STREET - TYPICAL LAYOUT - SECTION



I CITY HALL SQUARE ROOM 710 BOSTON, MA 02201-2024

ROADWAY DESIGN GUIDELINES LOCAL STREET - TYPICAL LAYOUT - UTILITIES SECTION



NOTE: ALL DIMENSIONS TO BE IMPLEMENTED UNLESS OTHERWISE APPROVED BY PWD. UTILITIES MAY NEED TO OFFSET AROUND MANHOLES & CATCH BASINS. IF NEEDED, E- TRANSMISSION CAN GO UNDERNEATH ELECTRICAL DUCT.

I CITY HALL SQUARE ROOM 710 BOSTON, MA 02201-2024