

Wastewater Epidemiology COVID-19 Report

Updated: 18-Aug-2023 | Data Complete Through: 13-Aug-2023



Report Contents

Summary Overview and Trends

Results by Neighborhood

BPHC Neighborhood Trends

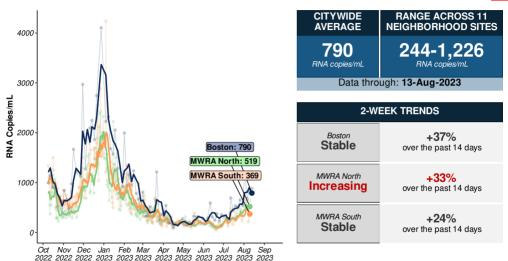
Variant Results

Percent Variant Lineages (Citywide)

Status & Details

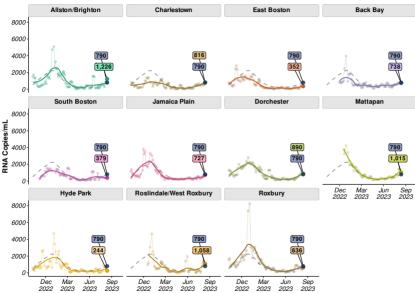
Neighborhood Site Status and Details

Overview and Trends



Updated: 18-Aug-2023 | Samples through: 13-Aug-2023 (BPHC); 10-Aug-2023 (MWRA) | MWRA Data: https://www.mwra.com/biobot/biobotdata.htm

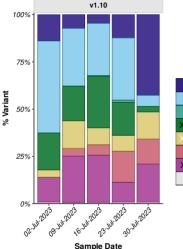
BPHC Neighborhood Trends



Points shown are 3-sample average values (i.e., 8-day moving average); line shows smoothed trend for 8-day moving average; dotted grey line in each panel represents average across all Boston sites weighted by population.

Percent Variant Lineages (Citywide)





| Variant | % | | |
|-----------|-------|--|--|
| XBB* | 42.7% | | |
| XBB.1.5 | 5.9% | | |
| XBB.1.9 | 0.0% | | |
| XBB.1.9.1 | 2.9% | | |
| XBB.1.9.2 | 14.3% | | |
| EG.5 | 13.3% | | |
| XBB.1.16 | 20.2% | | |
| Other | 0.8% | | |

Average variant percentage across all BPHC sites weighted by population size [Table shows variant percentages for samples collected the week of 30-Jul-2023 (most recent available data); Variant results are reported weekly with a 3-week lag due to laboratory processing and analysis.

Sequencing Analysis Protocol Version: v1.10 (20-Jul-2023):

- *XBB includes all XBB sublineages aside from those specifically reported
- "Other variants" contains all variants not explicitly quantified.

Version Changes: • Split out XBB.1.5 from XBB*; Split out XBB.1.9.1 and XBB.1.9.2 from XBB.1.9; EG.5 split out from XBB.1.9.2;

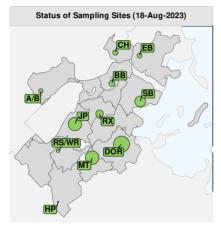
• Removed BA.2, BA.5, BQ.1*

For Additional Info See:

https://www.biobot.io/covid19-variants-report-notes/

Neighborhood Site Status and Details





Site Status

(N=11)

a Active (n=11)

| # | Neighborhood | Date Site Confirmed | Site Status | Pop. Covered | % Neighborhood Covered |
|----|--------------|------------------------|----------------|-----------------|------------------------------|
| 01 | A/B | 02-Oct-2022 | Active | 2,684 | 4.0% |
| 02 | СН | 02-Oct-2022 | Active | 3,736 | 18.3% |
| 03 | EB | 02-Oct-2022 | Active | 3,178 | 6.3% |
| 04 | BB | 20-Nov-2022 | Active | 4,551 | 8.1% |
| 05 | SB | 30-Oct-2022 | Active | 14,962 | 35.8% |
| 07 | JP | 02-Oct-2022 | Active | 23,573 | 56.9% |
| 08 | DOR | 02-Oct-2022 | Active | 34,562 | 23.8% |
| 09 | MT | 11-Dec-2022 | Active | 24,441 | 80.5% |
| 10 | HP | 02-Oct-2022 | Active | 1,262 | 3.5% |
| 11 | RS/WR | 11-Dec-2022 | Active | 2,165 | 3.5% |
| 12 | RX | 02-Oct-2022 | Active | 7,036 | 16.5% |