

Wastewater Epidemiology COVID-19 Report

Updated: 04-Aug-2023 | **Data Complete Through**: 30-Jul-2023



Report Contents



Summary

Overview and Trends

Results by Neighborhood

BPHC Neighborhood Trends

Variant Results

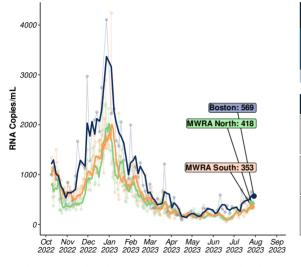
Percent Variant Lineages (Citywide)

Status & Details

Neighborhood Site Status and Details

Overview and Trends





CITYWIDE AVERAGE

569
RNA copies/mL

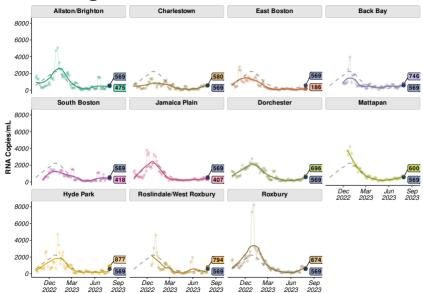
Pata through: 30-Jul-2023

2-WEEK TRENDS			
Boston Increasing	+28% over the past 14 days		
MWRA North Increasing	+47% over the past 14 days		
MWRA South Stable	+25% over the past 14 days		

Updated: 04-Aug-2023 | Samples through: 30-Jul-2023 (BPHC); 27-Jul-2023 (MWRA) | MWRA Data: https://www.mwra.com/biobot/biobotdata.htm

BPHC Neighborhood Trends

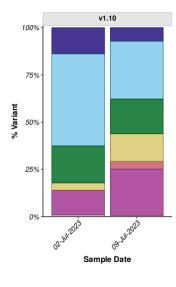




Points shown are 3-sample average values (i.e., 8-day moving average); line shows smoothed trend for 8-day moving average; dotted grey line in each panel represents average across all Boston sites weighted by population,

Percent Variant Lineages (Citywide)





Variant	%		
XBB*	7.3%		
XBB.1.5	30.5%		
XBB.1.9	0.0%		
XBB.1.9.1	18.3%		
XBB.1.9.2	14.6%		
EG.5	4.1%		
XBB.1.16	24.5%		
Other	0.7%		

Average variant percentage across all BPHC sites weighted by population size | Table shows variant percentages for samples collected the week of 09-Jul-2023 (most recent available data); Variant results are reported weekly with a 3-week lag due to laboratory processing and analysis.

Sequencing Analysis Protocol Version: v1.10 (20-Jul-2023):

- *XBB includes all XBB sublineages aside from those specifically reported
- "Other variants" contains all variants not explicitly quantified.

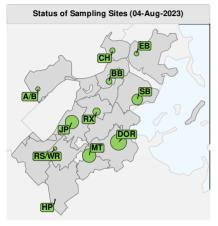
Version Changes: • Split out XBB.1.5 from XBB*; Split out XBB.1.9.1 and XBB.1.9.2 from XBB.1.9; EG.5 split out from XBB.1.9.2;

Removed BA.2, BA.5, BQ.1*

For Additional Info See: https://www.biobot.io/covid19-variants-report-notes/

Neighborhood Site Status and Details





#	Neighborhood	Date Site Confirmed	Site Status	Pop. Covered	% Neighborhood Covered
01	A/B	02-Oct-2022	Active	2,684	4.0%
02	CH	02-Oct-2022	Active	3,736	18.3%
03	EB	02-Oct-2022	Active	3,178	6.3%
04	BB	20-Nov-2022	Active	4,551	8.1%
05	SB	30-Oct-2022	Active	14,962	35.8%
07	JP	02-Oct-2022	Active	23,573	56.9%
80	DOR	02-Oct-2022	Active	34,562	23.8%
09	MT	11-Dec-2022	Active	24,441	80.5%
10	HP	02-Oct-2022	Active	1,262	3.5%
11	RS/WR	11-Dec-2022	Active	2,165	3.5%
12	RX	02-Oct-2022	Active	7,036	16.5%

Site Status (N=11)