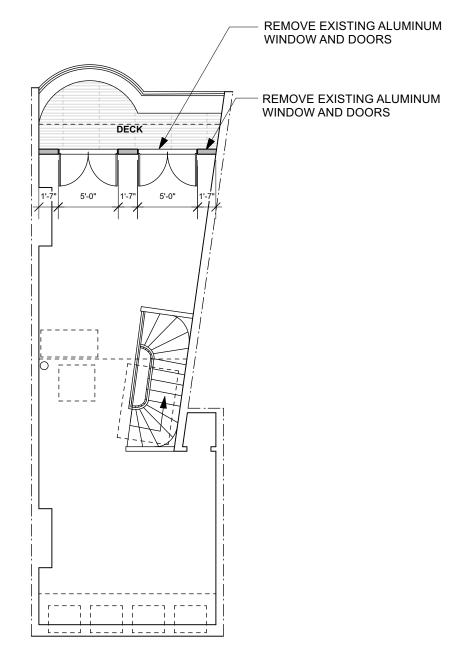
START DATE: 5/10/23 DRAWN BY: TS SCALE: 1/8" = 1'-0" PROJECT #: 2023-12

**A1** 



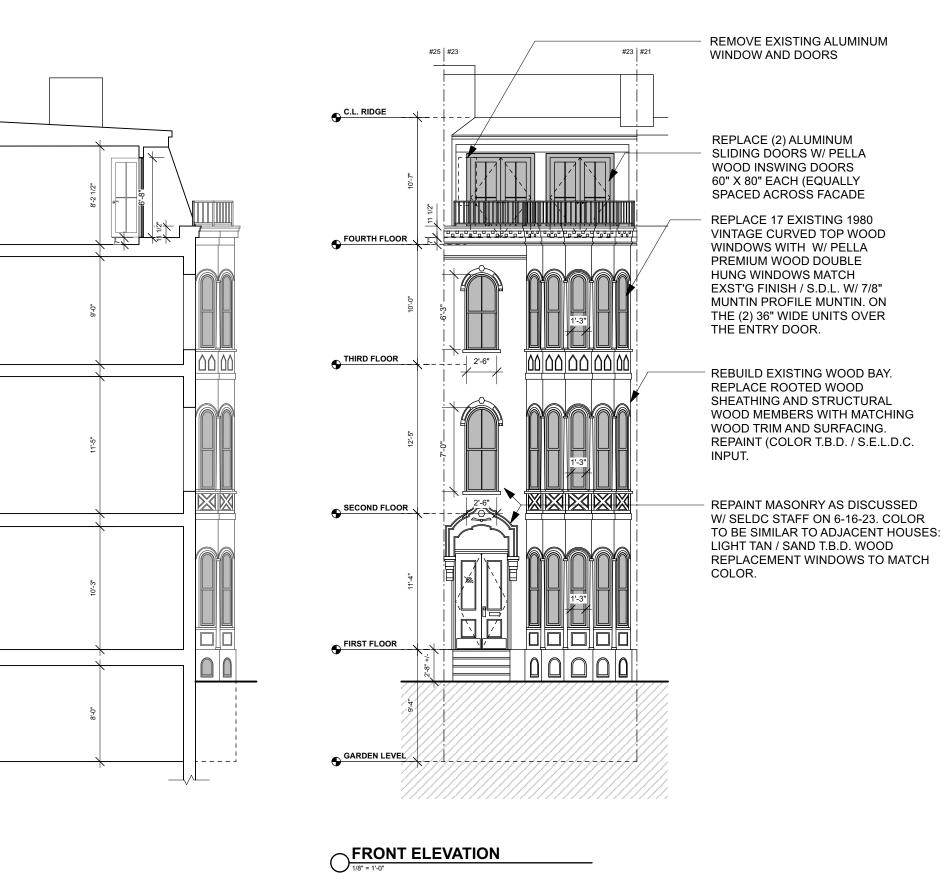
FOURTH FLOOR PLAN

1/8" = 1'-0"

ROOF PLAN

1/8" = 1'-0"

SELDC WINDOWS REV'D 6-17-23 7-5-23 SELDC AGENDA



BUILDING SECTION

1/8" = 1'-0"

**REAR WORK NOT** 

FOURTH FLOOR

THIRD FLOOR

SECOND FLOOR

FIRST FLOOR

**GARDEN LEVEL** 

VISIBLE FROM A

PUBLIC WAY

START DATE: 5/10/23 DRAWN BY: TS SCALE: 1/8" = 1'-0" PROJECT #: 2023-12

1/2" = 1'-0"

SELDC WINDOW REPLACEMENT



TIMOTHY SHEEHAN ARCHITECT 9 WALL STREET CHARLESTOWN, MA. 02129

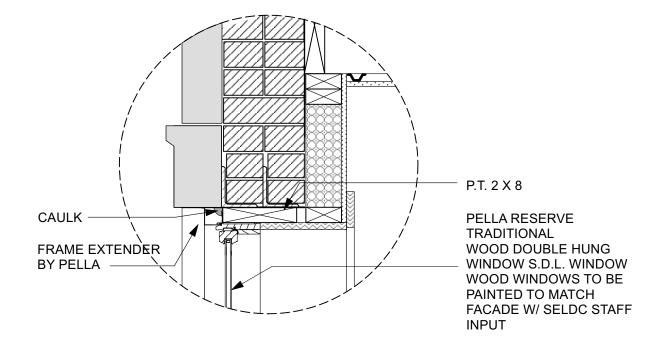
RENOVATIONS AT 23 RUTLAND SQUARE BOSTON, MA.

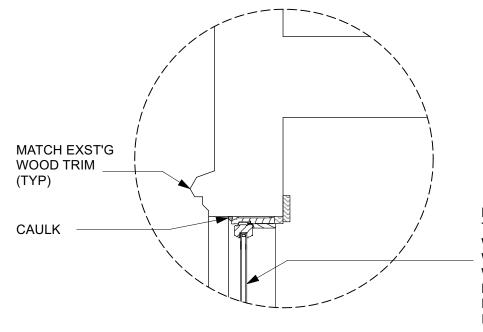
START DATE: 5/10/2: DRAWN BY: TS SCALE: 1/8" = 1'-0" PROJECT #: 2023-12

A2a

7-5-23 SELDC AGENDA



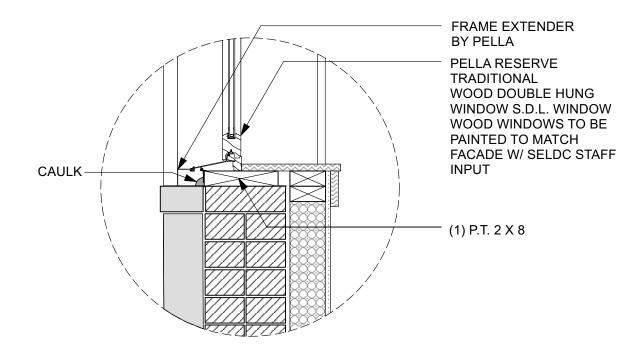




PELLA RESERVE TRADITIONAL WOOD DOUBLE HUNG WINDOW S.D.L. WINDOW WOOD WINDOWS TO BE PAINTED TO MATCH FACADE W/ SELDC STAFF INPUT

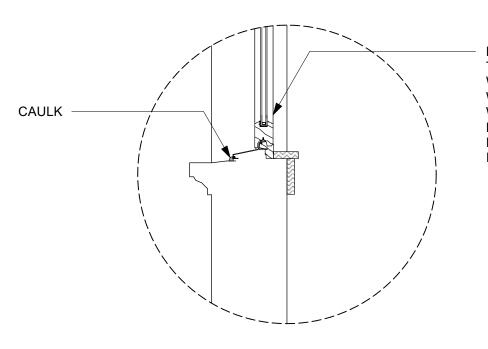
## **WINDOW HEAD (MASONRY)**

N.T.S



# WINDOW HEAD (WOOD BAY)

N.T.S



PELLA RESERVE TRADITIONAL WOOD DOUBLE HUNG WINDOW S.D.L. WINDOW WOOD WINDOWS TO BE PAINTED TO MATCH FACADE W/ SELDC STAFF INPUT

## WINDOW SILL (MASONRY)


N.T.S.

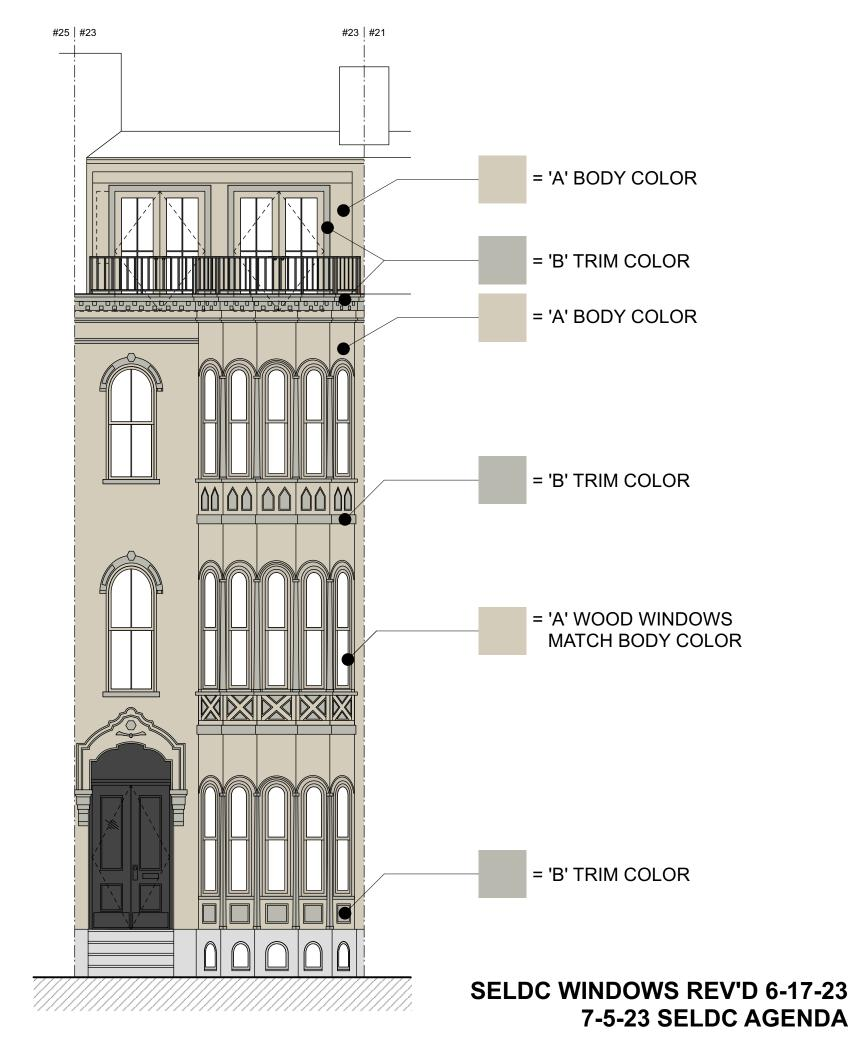
WINDOW SILL (WOOD BAY)

N.T.S.

SELDC WINDOWS REV'D 6-17-23 7-5-23 SELDC AGENDA

START DATE: 5/10/23 DRAWN BY: TS SCALE: NTS PROJECT #: 2023-12





## Pella<sup>®</sup> Reserve<sup>™</sup>

## Traditional Wood & Clad/Wood



Exquisitely designed windows and doors with unparalleled historical detailing.

Double-Hung Interior



Double-Hung Exterior



### Historical details

Our most historically authentic line of wood windows and patio doors. Featuring through-stile construction, deliberate proportions and intricate profiles. Pella Reserve - Traditional products are the ideal choice for historical renovations and traditional building projects.

### • Authentic hardware

Complement your project with historically authentic spoon-lock window hardware. Our Antiek casement window hardware is inspired by period furniture to deliver authentic traditional style.

#### • Architectural interest

Featuring the industry's only foam spacer solution, Pella's Integral Light Technology® grille helps capture the look of true-divided-light without sacrificing energy performance. Further your aesthetic with the putty profile, recreated with historically accurate angles - providing meaningful depth and a realistic shadow. Pella Reserve products offer the industry's deepest sash dimension.

#### · Virtually unlimited customization

If you can dream it, we can build it with our most customizable product line. From extra tall to extra wide, Pella can craft unique windows that complement your aesthetic. Custom sizes, grille patterns and designs, finishes, wood types and glass options are available

#### • Tailor-made solutions

From preliminary drawings to installation, Pella's expert team of architects, engineers, drafters and consultants can work to deliver custom window and door solutions for your project. Partner with Pella to achieve your unique vision without concessions

## Intentional innovation

Winner of the 2019 Most Innovative Window from Window and Door Magazine, the Integrated Rolscreen® retractable screen preserves aesthetics and the view. It is a double- and single-hung screen that appears when you open the window, and rolls away, out of sight, when you close it.

### • Durable interiors and extruded aluminum exteriors

To help save you time on the jobsite, interior finish options are available in a variety of paints and stains, or primed and ready-to-paint. To complement your exterior aesthetic, choose from our carefully curated color palette or define your own custom color for your project.

#### • ENERGY STAR\* certified1

Pella wood products offer energy-efficient options that will meet or exceed ENERGY STAR guidelines in all 50 states.

#### • Testing beyond requirements

At Pella, our products are tested beyond requirements to help ensure they have long-lasting performance and reduce call-backs for you.

## • Best limited lifetime warranty<sup>2</sup>

Pella Reserve products are covered by the best limited lifetime warranty in the business for wood windows and patio doors.2

### Available in these window and patio door styles:



1,2 See back cover for disclosures.

## Colors

## **Wood Types**

Choose the wood species that best complements your project's interior.











#### **Prefinished Pine** Interior Colors

Custom interior finishes, unfinished or primed and ready-to-paint are also available.



#### Extruded Aluminum-Clad **Exterior Colors**

Our low-maintenance EnduraClad® exterior finish resists fading. Take durability one step further with EnduraClad Plus which also resists chalking and corrosion.



## **Added Peace of Mind**

Custom colors

are also available

Integrated Security

Integrated wireless security sensors maintain aesthetics, streamline security installation and ensure no warranty loss is caused by post-installation drilling. Sensors can be monitored via the free Pella\* Insynctive\* App and are compatible with major security panel systems.8 For more information, go to connectpella.com.



## The Best Limited Lifetime Warranty in the Industry

We know your reputation matters and you stake your reputation on quality, dependable products. That's why we have the best limited lifetime warranty in the industry for wood windows and patio doors.<sup>2</sup>

- Some Pella products may not meet ENERGY STAR® quidelines in Canada, For more information, contact your local Pella sales repre
- Shared on comparing written limited warranties of leading national wood window and wood patio door brands. See written limited warranty for details, including limitations, at pella.com/warranty or contact Pella Customer Service.

  Ratings are contingent on product configurations.
- Color-matched to your product's interior and exterior color

Blue Ash

Flush multi-slide handle is a Pella exclusive design.
Flush multi-slide handle is not available in Champagne

Frost Blue

- Findura Clad Plus protective finish is not available with all colors. See your local Pella sales representative for availability

© 2022 PELLA CORPORATION • 102 MAIN STREET • PELLA, IOWA 50219 • PRTB2B0222 • W144299

**SELDC WINDOWS REV'D 6-17-23** 7-5-23 SELDC AGENDA

SELDC WINDOW REPLACEMENT

ARCHITECT 02129 Σ Α SHEEHAN WALL STREET HARLESTOWN, TIMOTHY 9 WALL ST

AT QUAI S RENOVATIONS 23 RUTLAND S 30STON, MA. **见**200

START DATE: 5/10/2 DRAWN BY: TS SCALE: NTS PROJECT #: 2023-1:

						Performance Values			1
Window & Patio Door Styles	Min. Width	Min. Height	Max. Width	Max. Height	Performance Class & Grade	U-Factor	SHGC	STC	Frame / Install
Awning	13-¾"	13-¾"	59"	59"	LC40-CW50	0.25-0.29	0.18-0.47	27-35	Fold-out Fin, Block Frame, EnduraClad Exterior Trim / Brickmould
Precision Fit Awning	17"	17"	53"	29"	R45-CW50	0.28-0.32	0.18-0.47	27-30	Pocket Replacement
Casement	13-¾"	13-¾"	47"	108"	R35-CW50	0.25-0.29	0.18-0.47	27-34	Fold-out Fin, Block Frame, EnduraClad Exterior Trim / Brickmould
Precision Fit Casement	17"	17"	35"	73"	R35-CW50	0.28-0.33	0.18-0.47	27-30	Pocket Replacement
Fixed Casement	10"	10"	144"	144"	R35-CW50	0.25-0.29	0.18-0.47	27-35	Fold-out Fin, Block Frame, EnduraClad Exterior Trim / Brickmould
Precision Fit Fixed Casement	17"	17"	59"	73"	R45-CW50	0.28-0.33	0.18-0.47	27-30	Pocket Replacement
Double-Hung	14"	24-3/8"	48"	96"	CW30-CW50	0.25-0.30	0.19-0.53	28-35	Fold-out Fin, Block Frame, EnduraClad Exterior Trim / Brickmould
Precision Fit Double-Hung	13-1/2"	23-¾"	48"	84"	CW40-CW50	0.25-0.31	0.19-0.53	26-30	Pocket Replacement
Monumental Hung	13-¾"	24"	72"	144"	LC25-CW50	0.25-0.30	0.17-0.47	29-34	Fold-out Fin, Block Frame, EnduraClad Exterior Trim / Brickmould
In-Swing Hinged Patio Door (Single)	18"	36"	48"	199-1/2"	LC40-LC55	0.25-0.29	0.14-0.40	31-35	
In-Swing Hinged Patio Door (Double)	36"	36"	96"	119-1⁄2"	LC40-LC55	0.25-0.29	0.14-0.40	31-35	
Out-Swing Hinged Patio Door (Single)	18"	36"	48"	119-1⁄2"	R50-LC70	0.25-0.30	0.14-0.39	30-36	
Out-Swing Hinged Patio Door (Double)	36"	36"	96"	119-1⁄2"	R50-LC70	0.25-0.30	0.14-0.39	30-36	
Sliding Patio Door (O)	30-¾"	74"	60-¾"	119-1⁄2"	LC40-LC70	0.29-0.32	0.15-0.42	_	
Sliding Patio Door (OX, XO)	59-1/4"	74"	119-1/2"	119-1⁄2"	LC35-LC65	0.29-0.32	0.15-0.42	29-35	
Sliding Patio Door (OXO)	90"	74"	180"	119-1⁄2"	LC30-LC45	0.29-0.32	0.15-0.42	_	
Sliding Patio Door (OXXO)	116-1/8"	74"	236-1/8"	119-1⁄2"	LC25-LC40	0.29-0.32	0.15-0.42	_	
Multi-Slide Patio Door	40-1/4"	50-1/2"	701-5/8"	119-1⁄2"	R15-LC25 <sup>3</sup>	0.30 - 0.36	0.15 - 0.46	31	For more info visit PellaADM.com
Bifold Patio Door	31-¾"	55-1/2"	312"	119-1/2"	R15-LC25 <sup>3</sup>	0.26-0.44	0.13-0.45	_	

Window sizes available in 1/8" increments

## **Grilles**

**Integral Light** Technology\*

Choose the look of true divided light featuring the industry's only foam spacer.



Putty Glaze Exterior with Ogee Interior<sup>4</sup> 7/8", 1-1/4" or 2"

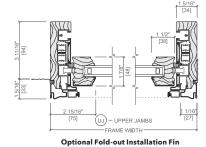


Putty Glaze Exterio



## **Cross Sections**

**Cross Sections** 



The double-hung cross sections provide visual reference to the historic putty exterior profile and traditional, beveled Ogee interior that add architectural interest to your project.

3,4 See back cover for disclosures.

## **Window Hardware**

#### Classic Collection

Get a timeless look with authentic styles in classic finishes.






Spoon-Style Lock









Rustic Collection Create a distinct and charming look with distressed finishes.



Fold-away Crank





Select from popular designs and finishes to suit every style.

**Essential** Collection













## **Patio Door Hardware**

Classic Collection

**Essential** 

BALDWIN

Choose timeless pieces, created in collaboration with Baldwin\* Hardware, for a look that will never go out of style.
















Satin Brass

Collection

Elevate your style and transform a home with elegant selections.







Door Handle







Oil-Rubbed

Additional hardware collections available. Visit PellaADM.com for more information.

5,6 See back cover for disclosures.

**SELDC WINDOWS REV'D 6-17-23** 7-5-23 SELDC AGENDA

SELDC WINDOW REPLACEMENT

SHEEHAN ARCHITECT 02129 TIMOTHY SHEEHAN AF 9 WALL STREET CHARLESTOWN, MA. 0

AT QUARE RENOVATIONS / 23 RUTLAND SG BOSTON, MA.

START DATE: 5/10/23

PROJECT #: 2023-12

DRAWN BY: TS SCALE: NTS