

Wastewater Epidemiology COVID-19 Report

Updated: 30-Jun-2023 | Data Complete Through: 25-Jun-2023



Report Contents



Summary

Overview and Trends

Results by Neighborhood

BPHC Neighborhood Trends

Variant Results

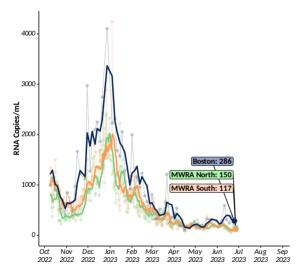
Percent Variant Lineages (Citywide)

Status & Details

Neighborhood Site Status and Details

Overview and Trends





CITYWIDE RANGE NEIGO

RANGE ACROSS 11 NEIGHBORHOOD SITES

> 45-529 RNA copies/mL

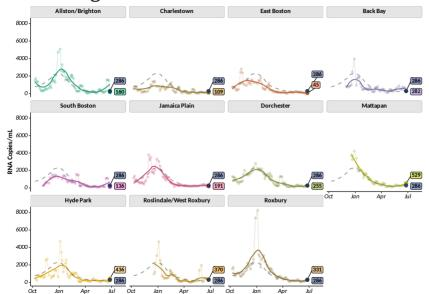
Data through: 25-Jun-2023

| 2-WEEK TRENDS | | | | |
|-----------------------|--------------------------------------|--|--|--|
| Boston Stable | -24% over the past 14 days | | | |
| MWRA North Stable | -24% over the past 14 days | | | |
| MWRA South Decreasing | -48% over the past 14 days | | | |

Updated: 30-Jun-2023 | Samples through: 25-Jun-2023 (BPHC); 27-Jun-2023 (MWRA) | MWRA Data: https://www.mwra.com/biobot/biobotdata.htm

BPHC Neighborhood Trends

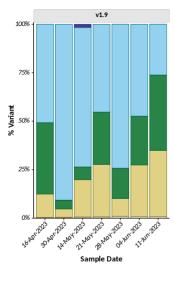




Points shown are 3-sample average values (i.e., 8-day moving average); line shows smoothed trend for 8-day moving average; dotted grey line in each panel represents average across all Boston sites weighted by population.

Percent Variant Lineages (Citywide)





| % | |
|-------|--|
| 0.0% | |
| 26.2% | |
| 38.8% | |
| 34.1% | |
| 0.0% | |
| 0.0% | |
| 0.8% | |
| | |

Average variant percentage across all BPHC sites weighted by population size | Table shows variant percentages for samples collected the week of 11-Jun-2023 (most recent available data); Variant results are reported weekly with a 3-week lag due to laboratory processing and analysis.

Sequencing Analysis Protocol Version: v1.9 (28-Apr-2023):

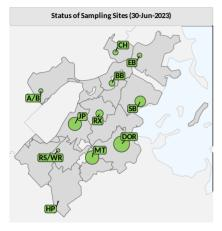
- BA.2* includes BA.2, BA.2.12, BA.2.12.1, and other BA.2 sub-lineages.
- BA.5* includes the sublineages of BA.5, except BQ.1*.
- BQ.1* includes BQ.1 and its sublineages, including BQ.1.1.
- XBB* includes all XBB sublineages except XBB.1.16 and XBB.1.9, including XBB.1.5. The progenitor lineages of XBB are BA.2.75 and BA.2.10. Since neither progenitor is circulating, we combine abundances of genomic fragments of these BA.2 lineages with XBB.
- "Other variants" contains all variants not explicitly quantified.

Version Changes: Split XBB* into XBB, XBB.1.16 and XBB.1.9. XBB includes all XBB lineages aside from 1.9 and 1.16 Permoved: BF 7 and BA 4^*

For Additional Info See: https://www.biobot.io/covid19-variants-report-notes/

Neighborhood Site Status and Details





| # | Neighborhood | Date Site Confirmed | Site Status | Pop. Covered | % Neighborhood Covered |
|----|--------------|------------------------|----------------|-----------------|------------------------------|
| 01 | A/B | 02-Oct-2022 | Active | 2,684 | 4.0% |
| 02 | CH | 02-Oct-2022 | Active | 3,736 | 18.3% |
| 03 | EB | 02-Oct-2022 | Active | 3,178 | 6.3% |
| 04 | BB | 20-Nov-2022 | Active | 4,551 | 8.1% |
| 05 | SB | 30-Oct-2022 | Active | 14,962 | 35.8% |
| 07 | JP | 02-Oct-2022 | Active | 23,573 | 56.9% |
| 80 | DOR | 02-Oct-2022 | Active | 34,562 | 23.8% |
| 09 | MT | 11-Dec-2022 | Active | 24,441 | 80.5% |
| 10 | HP | 02-Oct-2022 | Active | 1,262 | 3.5% |
| 11 | RS/WR | 11-Dec-2022 | Active | 2,165 | 3.5% |
| 12 | RX | 02-Oct-2022 | Active | 7,036 | 16.5% |

Site Status (N=11) Active (n=11)