# Boston Public Health Commission Wastewater Epidemiology Program COVID-19 Report

Updated: 09-Jan-2023 | Data Complete Through: 04-Jan-2023

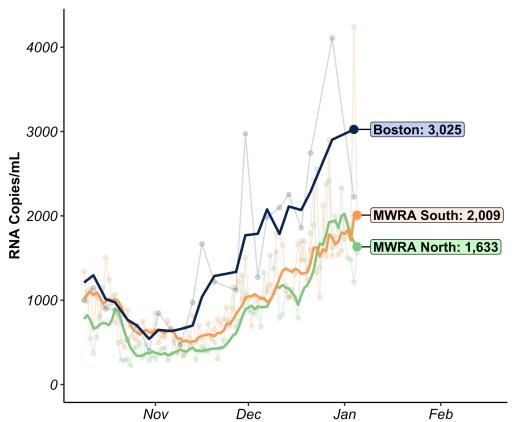


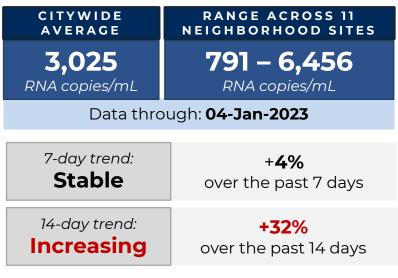
## **Report Contents**

- 1. Overview and Summary
- 2. Results by Neighborhood
- 3. Variant Results
- 4. Neighborhood Site Status & Details



# **Overview/Summary**



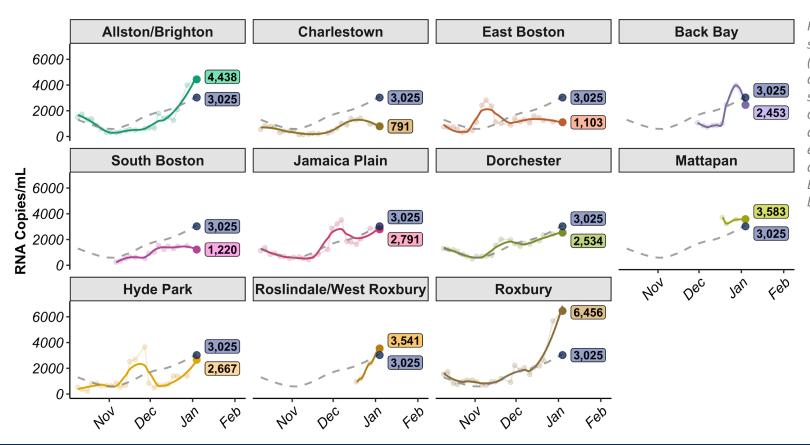




### **RESULTS BY NEIGHBORHOOD**



# **BPHC Neighborhood Trends**



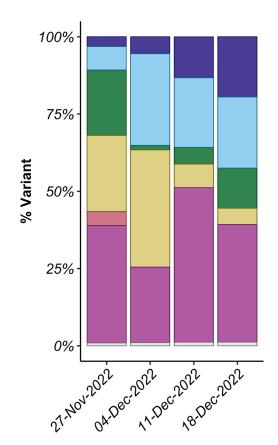
Points shown are 3sample average values (i.e., 8-day moving average); line shows smoothed trend for 8day moving average; dotted grey line in each panel represents average across all Boston sites weighted by population.



### **VARIANT RESULTS**



## **Percent Variant Lineages (Citywide)**



Variant	%	
BA.2*	19.5%	
XBB	23.0%	
BA.4*	13.0%	
BA.5*	5.3%	
BF.7	0.0%	
BQ.1*	38.1%	
Other	1.2%	
BA.5* BF.7 BQ.1*	5.3% 0.0% 38.1%	

Average variant percentage across all BPHC sites weighted by population size; Table shows variant percentages for samples collected the week of 18-Dec-2022 (most recent available data); Variant results are reported weekly with a 3-week lag due to laboratory processing and analysis.

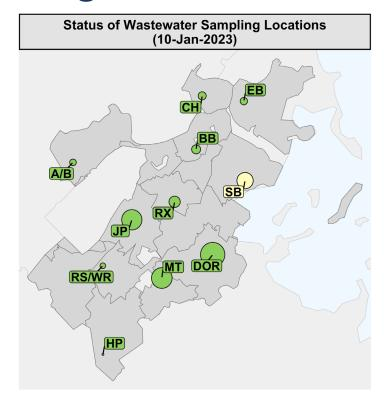
BA.2\* includes BA.2, BA.2.12, BA.2.12.1, and other BA.2 sub-lineages; BA.4\* includes BA.4 and its sublineages, including BA.4.6; BA.5\* includes the sublineages of BA.5, except BQ.1\* and BF.7; BQ.1\* includes BQ.1 and its sublineages, including BQ.1.1; 'Other variants' contains all variants not explicitly quantified.; See: <a href="https://www.biobot.io/covid19-variants-report-notes/">https://www.biobot.io/covid19-variants-report-notes/</a>



### **NEIGHBORHOOD SITE STATUS & DETAILS**



## **Neighborhood Site Status and Details**



#	Site	Date Site Confirmed	Site Status	Pop. Covered	% Neighborhood Covered
01	A/B	02-Oct-2022	Active	2,684	4.0%
02	СН	02-Oct-2022	Active	3,736	18.3%
03	EB	02-Oct-2022	Active	3,178	6.3%
04	BB	20-Nov-2022	Active	4,551	8.1%
05	SB	30-Oct-2022	Paused: Construction <sup>1</sup>	14,962	35.8%
07	JP	02-Oct-2022	Active	23,573	56.9%
08	DOR	02-Oct-2022	Active	34,562	23.8%
09	MT	11-Dec-2022	Active	24,441	80.5%
10	HP	02-Oct-2022	Active	1,262	3.5%
11	RS/WR	11-Dec-2022	Active	2,165	3.5%
12	RX	02-Oct-2022	Active	7,036	16.5%

<sup>1</sup>Sampling at the South Boston site was paused starting on 28-Dec-2022 due to construction. Sampling is expected to resume in mid-January 2023.

Site Status (N=11)

a Activ

Paused: Construction (n=1)

