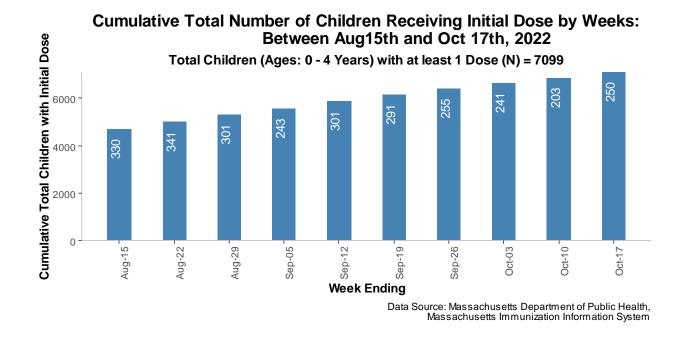
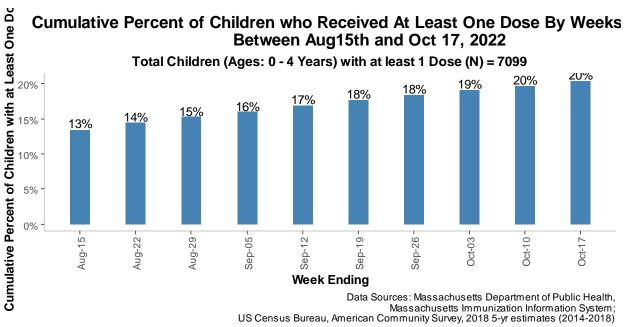
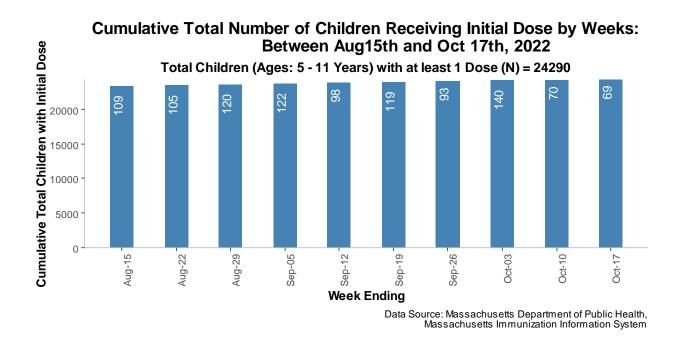
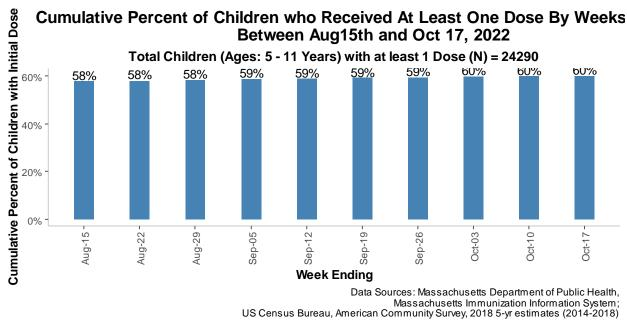
	10-Oct-22		17-Oct-22		Week to Week	
Age Group	# At Least 1	-22 % age	# At Least 1	% age	#	Increase %age Point
0 - 4 Years	6510	18.7%	7099	20.4%	589	0.017
5 - 11 Years	22839	56.5%	24290	60.1%	1451	0.036
12 - 17 Years	31816	97.2%	32137	98.2%	321	0.010

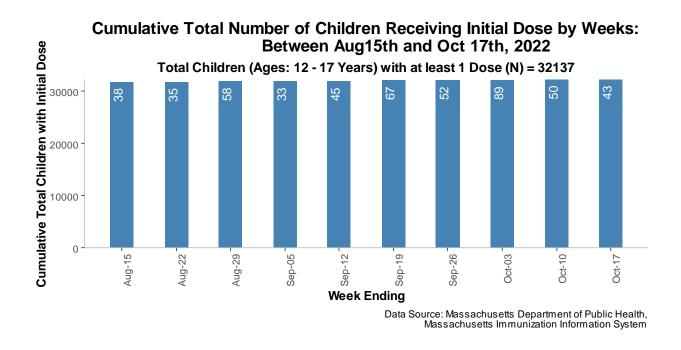
At Least One Dose of COVID-19 Vaccine Received Boston Children Ages, 0 - 17 Years

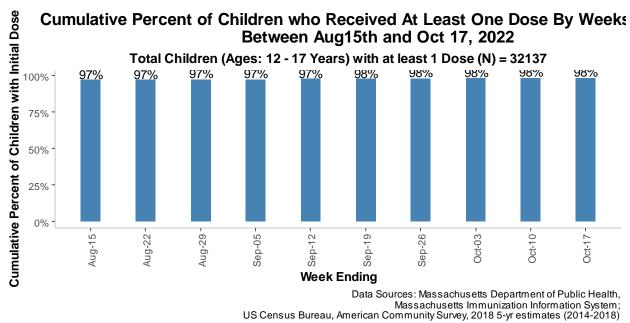


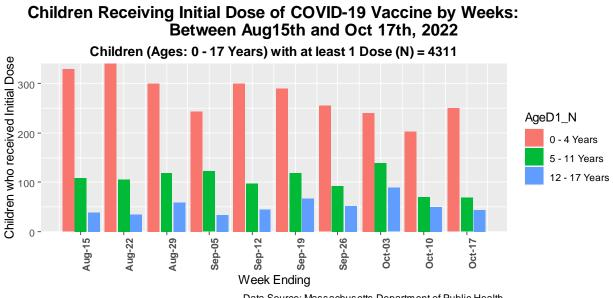






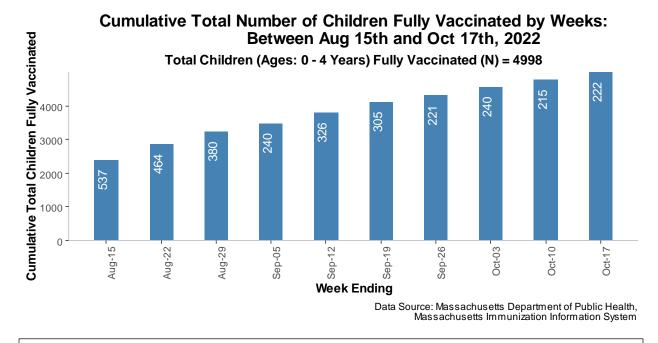


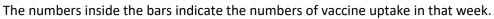


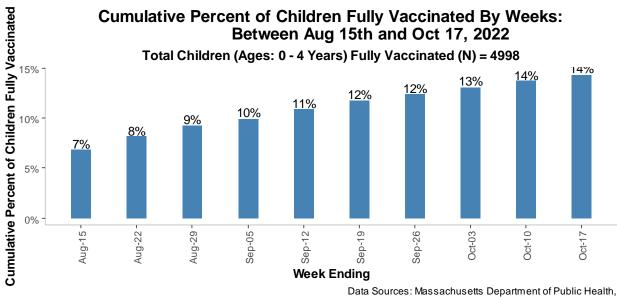


	10-Oct-22		17-Oct-22		Week to Week Increase	
Age Group	Fully Vaccinated	% age	Fully Vaccinated	% age	#	%age Point
0 - 4 Years	4521	13.0%	4998	14.4%	477	0.014
5 - 11 Years	19091	47.2%	20557	50.9%	1466	0.036
12 - 17 Years	27904	85.3%	27978	85.5%	74	0.002

Fully Vaccinated for COVID - 19, Boston Children Ages 0 - 17 Years







Massachusetts Immunization Information System; US Census Bureau, American Community Survey, 2018 5-yr estimates (2014-2018)

