At Least One Dose of COVID-19 Vaccine Received Boston Children Ages, 0 - 17 Years

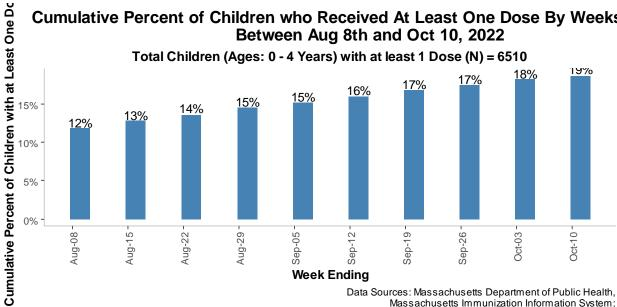
	3-Oct-22		10-Oct-22		Week to Week Increase	
Age Group	# At Least 1	% age	# At Least 1	% age	#	%age Point
0 - 4 Years	6278	18.1%	6510	18.7%	232	0.007
5 - 11 Years	22762	56.3%	22839	56.5%	77	0.002
12 - 17 Years	31755	97.0%	31816	97.2%	61	0.002

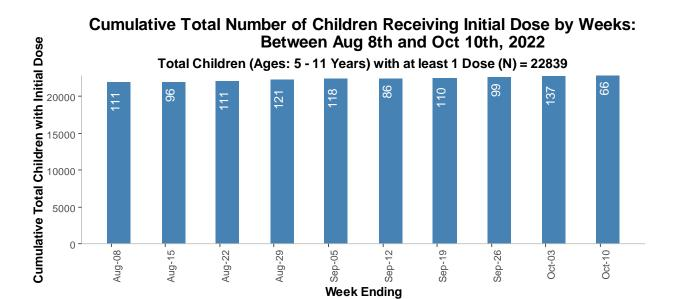
Cumulative Total Number of Children Receiving Initial Dose by Weeks: Between Aug 8th and Oct 10th, 2022 Total Children (Ages: 0 - 4 Years) with at least 1 Dose (N) = 6510 Total Children (Ages: 0 - 4 Years) with at least 1 Dose (N) = 6510 Week Ending

Data Source: Massachusetts Department of Public Health, Massachusetts Immunization Information System

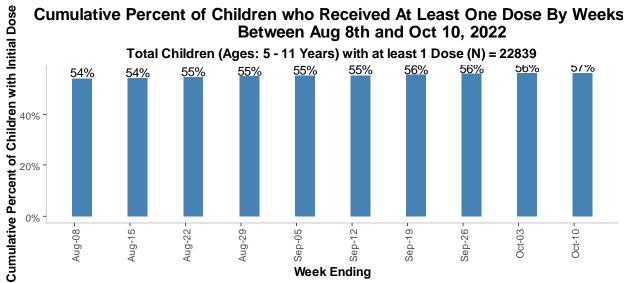
The numbers inside the bars indicate the numbers of vaccine uptake in that week.



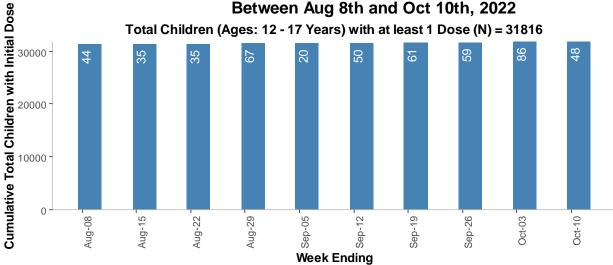




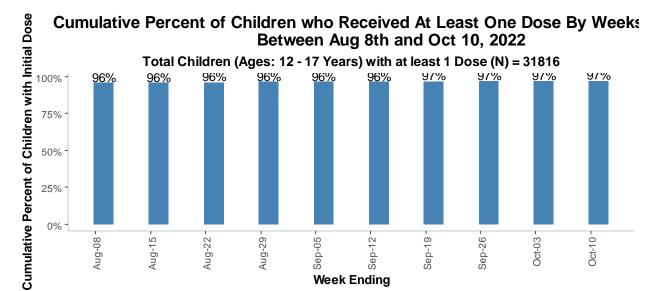
The numbers inside the bars indicate the numbers of vaccine uptake in that week.



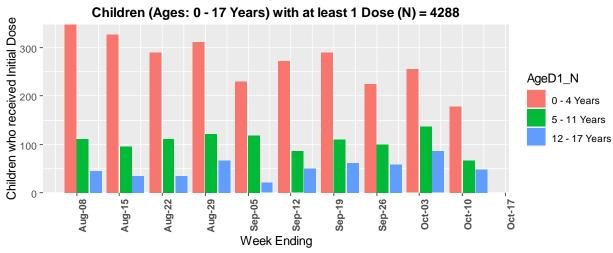




The numbers inside the bars indicate the numbers of vaccine uptake in that week.

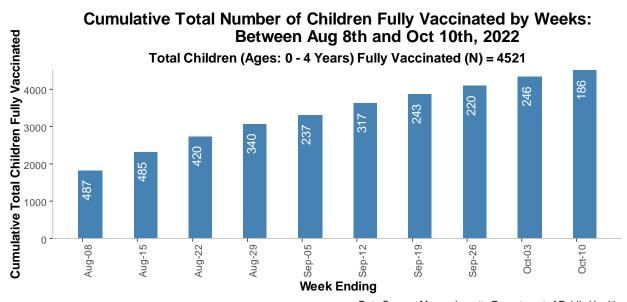


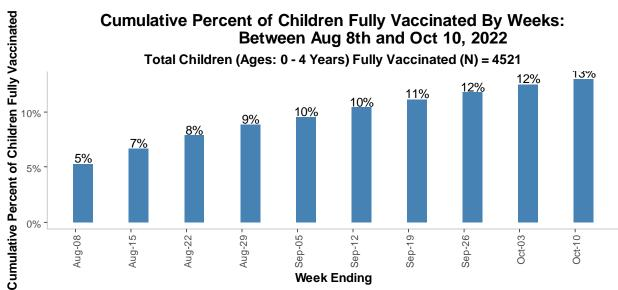
Children Receiving Initial Dose of COVID-19 Vaccine by Weeks: Between Aug 8th and Oct 10th, 2022

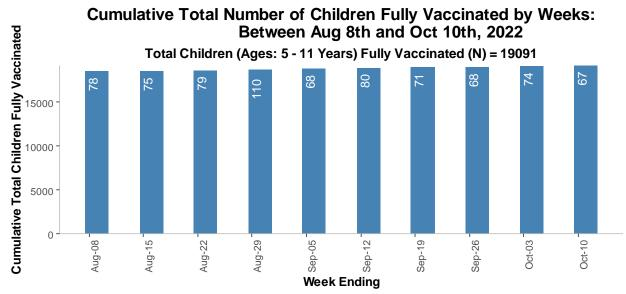


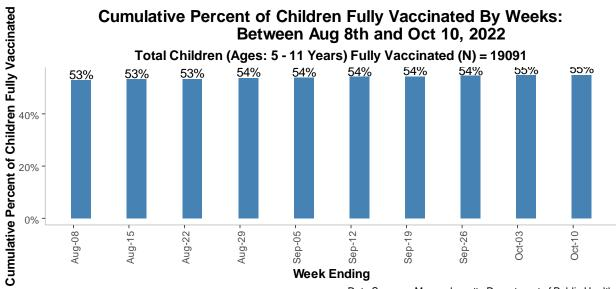
Fully Vaccinated for COVID - 19, Boston Children Ages 0 - 17 Years

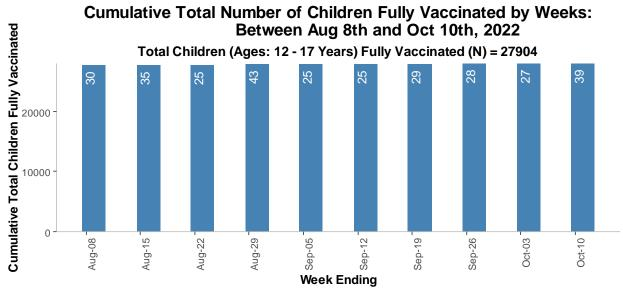
	3-Oct-22		10-Oct-22		Week to Week Increase	
Age Group	Fully Vaccinated	% age	Fully Vaccinated	% age	#	%age Point
0 - 4 Years	4275	12.3%	4521	13.0%	246	0.007
5 - 11 Years	19008	47.0%	19091	47.2%	83	0.002
12 - 17 Years	27852	85.1%	27904	85.3%	52	0.002

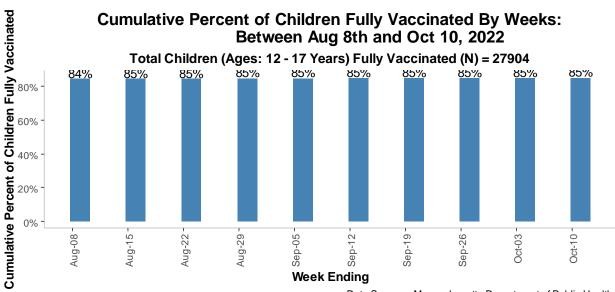






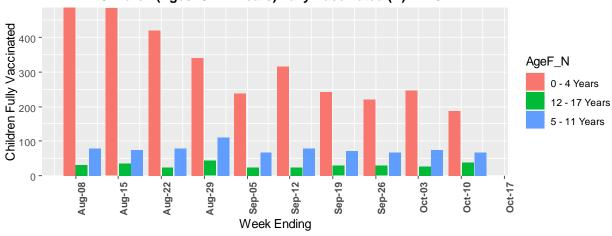




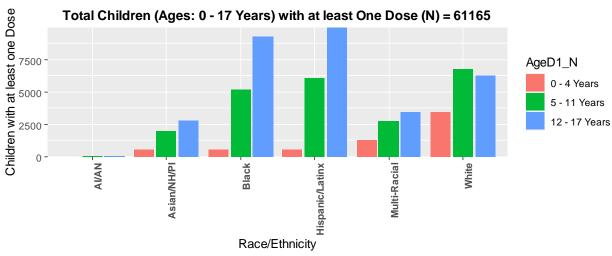


Children Fully Vaccinated by Weeks: Between Aug 8th and Oct 10th, 2022

Children (Ages: 0 - 17 Years) Fully Vaccinated (N) = 4257

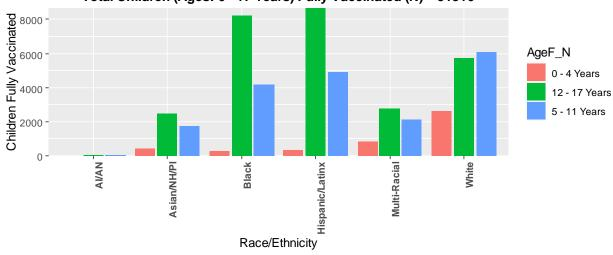


Children who Received at least one Dose By Race/Ethnicity: as of Oct 10th

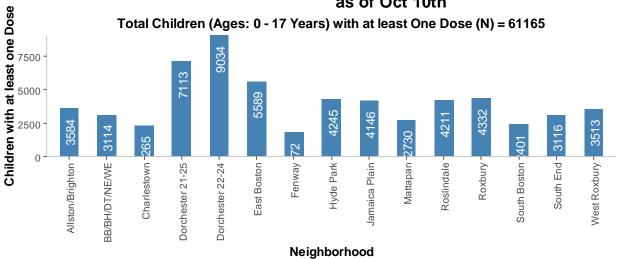


Children Fully Vaccinated By Race/Ethnicity - as of Oct 10th

Total Children (Ages: 0 - 17 Years) Fully Vaccinated (N) = 51516



Children who Received at least one Dose By Neighborhood: as of Oct 10th



Children Fully Vaccinated By Neighborhood - as of Oct 10th

Total Children (Ages: 0 - 17 Years) Fully Vaccinated (N) = 51516

