

17A Chestnut Street Boston, MA 02108

September 23, 2022

To: BHAC Re: BHAC Application for Design Review From: Rob Ferree, President, Ferree Group, Inc. (General Contractor)

This application is for work proposed on the roof of the bump-out off the rear of 44 Chestnut Street. This application is being submitted as an Emergency Application due to chronic water infiltration into the interior living spaces of the building.

The proposed Scope Of Work is:

- Install new Carlisle EPDM roof
- Install new copper gutters in kind
- Perform spot pointing on chimney using same color mortar
- Install new roof deck on same footprint as existing roof deck

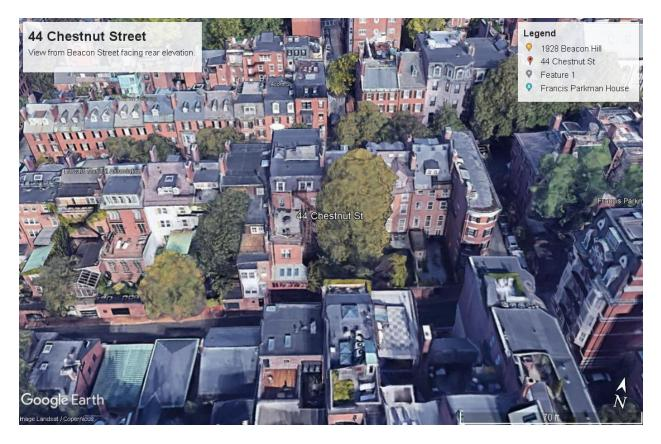
Below please find the following supporting files:

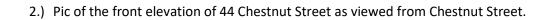
- Bird's-eye street view of subject building location
- Pic of front elevation of 44 Chestnut Street
- Pics of interior water damage and roof deck existing conditions
- Pic looking out from SE corner of roof deck to corner Branch Street and Spruce Street
- Pics of view from various angles toward existing roof deck location from Branch Street (public way)
- Proposed deck plan view (same as existing)
- Spec sheets of Bison Innovative products deck system

If you have any questions, please call me at (617) 372-6700 or email me at rob@ferreegroup.com.

Thank you.

1.) Bird's-eye view of 44 Chestnut Street within the surrounding streetscape. The perspective is from Beacon Street looking toward Chestnut Street – and shows the rear elevation of the subject building where the work will be performed.









3.) Four pics of water damage to ceiling below bump-out roof.











4.) Pic of the existing conditions of the roof and roof deck on the rear bump-out of 44 Chestnut Street looking across Branch Street to the rear of buildings on Beacon Street.



5.) Pic of the existing conditions of the roof and roof deck as seen looking from the Branch Street end of the deck to the rear elevation of 44 Chestnut Street.



6.) Existing conditions pic of roof and roof deck showing setback. View is across Branch Street to the rear of buildings on Beacon Street.





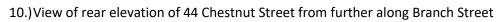


8.) View from the corner of Spruce Street and Branch Street



9.) View of rear elevation of 44 Chestnut Street from Branch Street







11.) Proposed roof deck plan (same as existing). Existing 42" height railings to be re-used in same locations (East, South and West sides)

44 Chestnut Street Rear Elevation Deck Plan (same as existing) Yard below He emstruit 5%. 20'0" 16'8" Х Set back 713" N W 5 - Branch street Below - \rightarrow 37

Bison Ipê Wood Tiles



Model: WTIPE24-SM

Model: WTIPE24-SM Model: WTIPE24-R Model: WTIPE3030-10PLANK-SM Species: Ipê Color: Brown* ASTM E108: Class A Spread of Flame Janka Hardness Rating: 3,680 lbs. Dimensions: 23.875" x 23.875" x 1.69" 29.875" x 29.875" x 1.69" Weight: 24 lbs. / 34 lbs. Weight psf: 6 psf / 5.4 psf Bison Continuous Kerf cut design



Model: WTIPE3030-10PLANK-SM



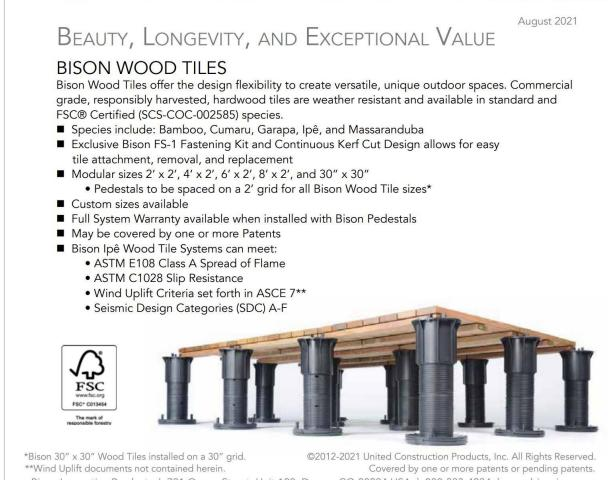
Model: WTIPE48 Species: Ipê Surface: Smooth or Ribbed Color: Brown* ASTM E108: Class A Spread of Flame Janka Hardness Rating: 3,680 lbs. Dimensions: 47.9375" x 23.875" x 1.69" Weight: 48 lbs. Weight psf: 6 psf Bison Continuous Kerf cut design 13.) Bison IPE Wood Tile Finished Deck Example



Bison FSC[©] Ipê AB Wood Tiles



Model: WTFSC-100%IPE-AB-24-8PLANK-SM Species: Ipê Surface: Smooth Color: Brown* ASTM E108: Class A Spread of Flame Janka Hardness Rating: 3,680 lbs. Dimensions: 23.875" x 23.875" x 1.69" Weight: 24 lbs. Weight psf: 6 psf Bison Continuous Kerf cut design



Bison Innovative Products | 701 Osage Street, Unit 120, Denver CO 80204 USA | 800-333-4234 | www.bisonip.com