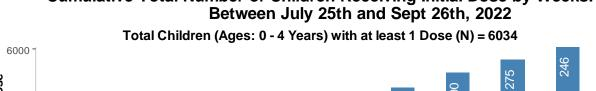
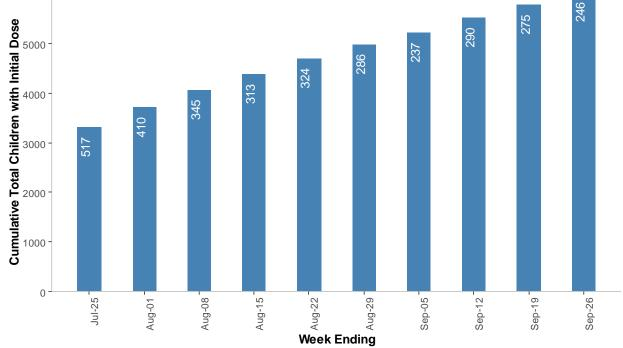
At Least One Dose of COVID-19 Vaccine Received **Boston Children Ages, 0 - 17 Years**

	19-Sep-22		26-Sep-22		Week to Week Increase	
Age Group	# At Least 1	% age	# At Least 1	% age	#	%age Point
0 - 4 Years	5774	16.6%	6034	17.3%	260	0.007
5 - 11 Years	22533	55.8%	22621	56.0%	88	0.002
12 - 17 Years	31604	96.6%	31662	96.8%	58	0.002

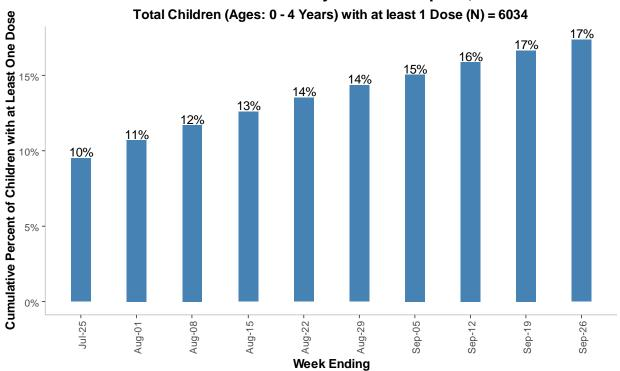
Cumulative Total Number of Children Receiving Initial Dose by Weeks:





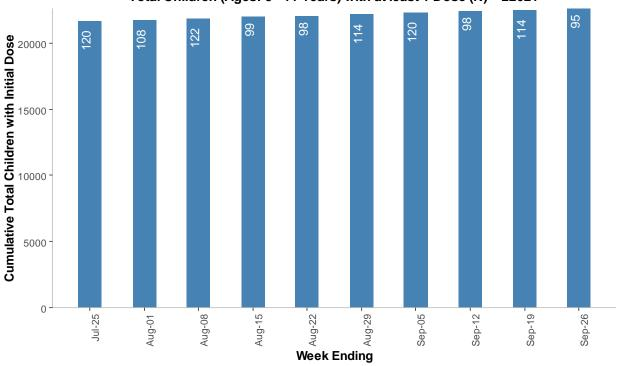
Data Source: Massachusetts Department of Public Health, Massachusetts Immunization Information System

Cumulative Percent of Children who Received At Least One Dose By Weeks Between July 25th and Sept 26, 2022



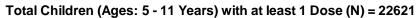
Cumulative Total Number of Children Receiving Initial Dose by Weeks: Between July 25th and Sept 26th, 2022

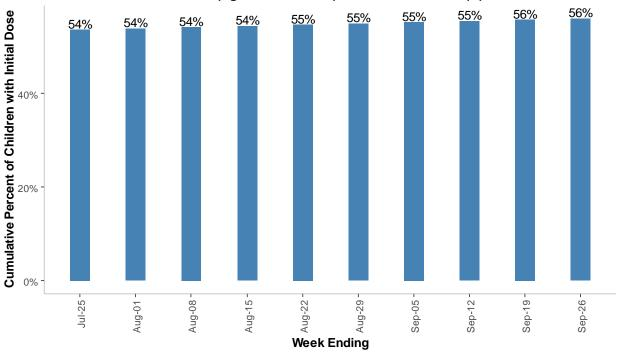
Total Children (Ages: 5 - 11 Years) with at least 1 Dose (N) = 22621



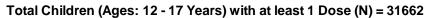
Data Source: Massachusetts Department of Public Health, Massachusetts Immunization Information System

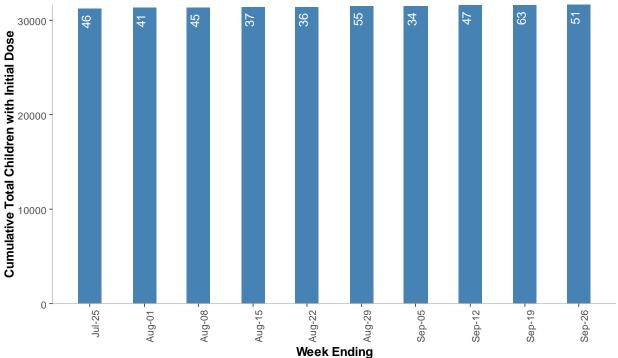
Cumulative Percent of Children who Received At Least One Dose By Weeks Between July 25th and Sept 26, 2022





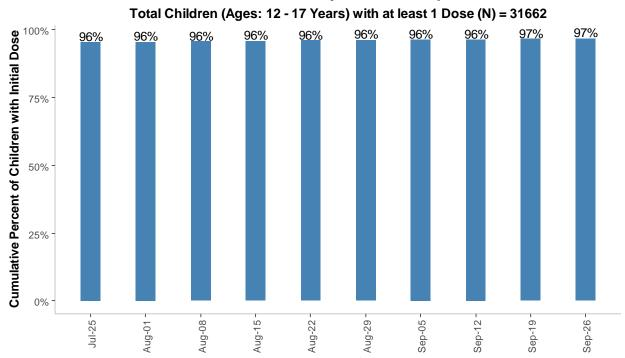
Cumulative Total Number of Children Receiving Initial Dose by Weeks: Between July 25th and Sept 26th, 2022





Data Source: Massachusetts Department of Public Health, Massachusetts Immunization Information System

Cumulative Percent of Children who Received At Least One Dose By Weeks Between July 25th and Sept 26, 2022



Week Ending

Children Receiving Initial Dose of COVID-19 Vaccine by Weeks: Between July 25th and Sept 26th, 2022

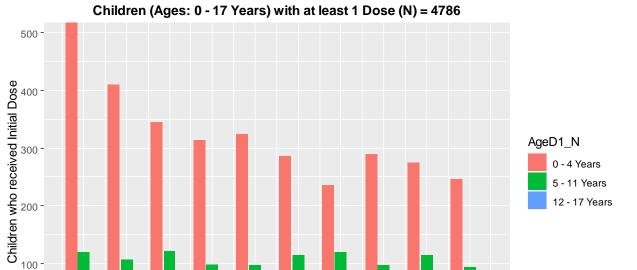
Aug-15

Aug-08

Jul-25

Aug-01 -

Veek Ending



Data Source: Massachusetts Department of Public Health, Massachusetts Immunization Information System

Sep-12

Sep-19

Sep-26

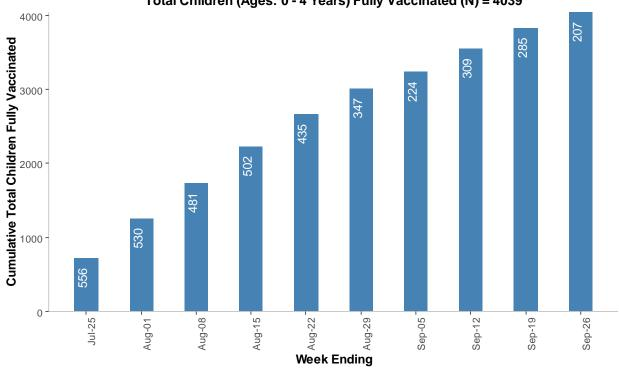
Sep-05

Fully Vaccinated for COVID - 19, Boston Children Ages 0 - 17 Years

	19-Sep-22		26-Sep-22		Week to Week Increase	
	Fully					
Age Group	Vaccinated	% age	Fully Vaccinated	% age	#	%age Point
0 - 4 Years	3818	11.0%	4039	11.6%	221	0.006
5 - 11 Years	18852	46.6%	18863	46.7%	11	0.000
12 - 17 Years	27768	84.9%	27810	85.0%	42	0.001

Cumulative Total Number of Children Fully Vaccinated by Weeks: Between July 25th and Sept 26th, 2022

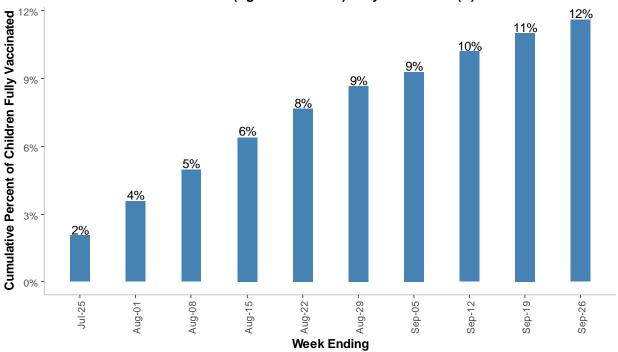




Data Source: Massachusetts Department of Public Health, Massachusetts Immunization Information System

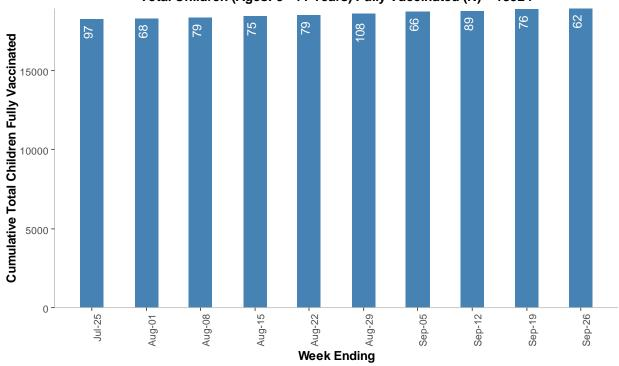
Cumulative Percent of Children Fully Vaccinated By Weeks: Between July 25th and Sept 26, 2022

Total Children (Ages: 0 - 4 Years) Fully Vaccinated (N) = 4039



Cumulative Total Number of Children Fully Vaccinated by Weeks: Between July 25th and Sept 26th, 2022

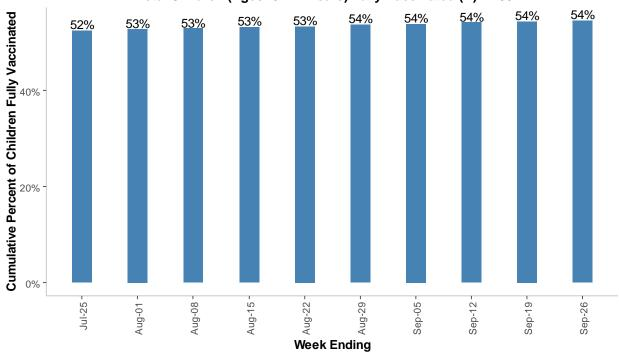
Total Children (Ages: 5 - 11 Years) Fully Vaccinated (N) = 18924



Data Source: Massachusetts Department of Public Health, Massachusetts Immunization Information System

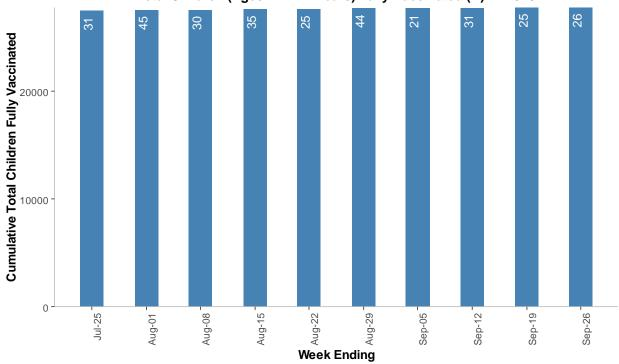
Cumulative Percent of Children Fully Vaccinated By Weeks: Between July 25th and Sept 26, 2022

Total Children (Ages: 5 - 11 Years) Fully Vaccinated (N) = 18924



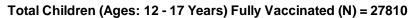
Cumulative Total Number of Children Fully Vaccinated by Weeks: Between July 25th and Sept 26th, 2022

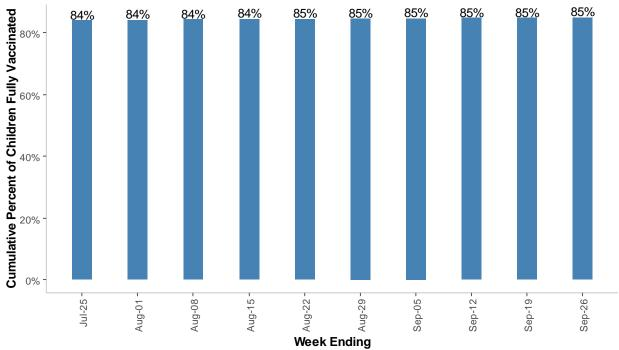




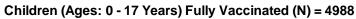
Data Source: Massachusetts Department of Public Health, Massachusetts Immunization Information System

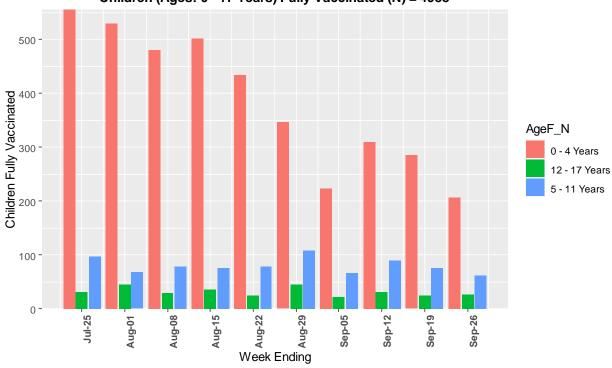
Cumulative Percent of Children Fully Vaccinated By Weeks: Between July 25th and Sept 26, 2022





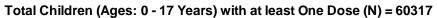
Children Fully Vaccinated by Weeks: Between July 25th and Sept 26th, 2022

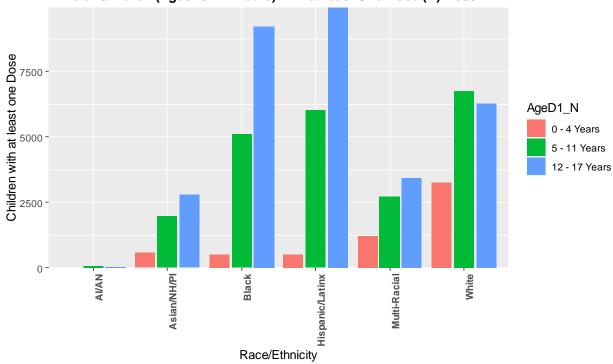




Data Source: Massachusetts Department of Public Health, Massachusetts Immunization Information System

Children who Received at least one Dose By Race/Ethnicity: as of Sept 26th



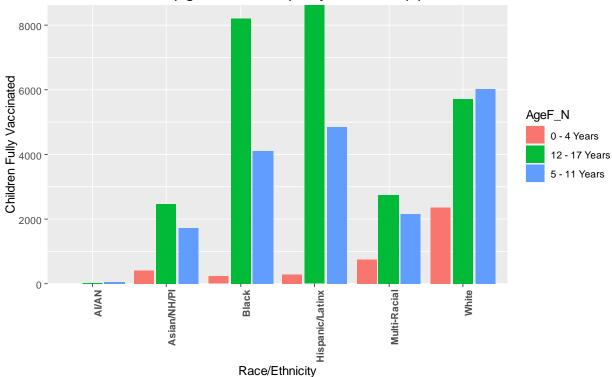


Data Source: Massachusetts Department of Public Health, Massachusetts Immunization Information System

AI/AN = American Indian or Alaskan Native Asian/NH/PI = Asian, Native Hawaiian, or Pacific Islander

Children Fully Vaccinated By Race/Ethnicity - as of Sept 26th

Total Children (Ages: 0 - 17 Years) Fully Vaccinated (N) = 50773

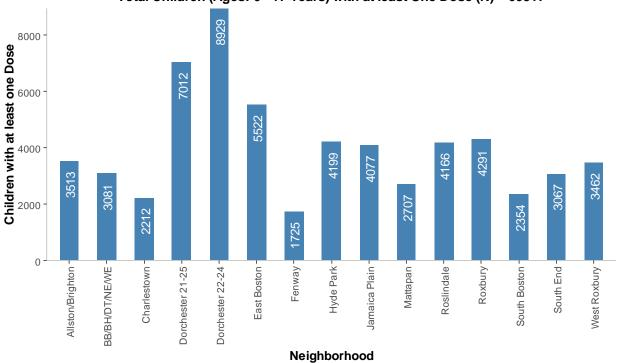


Data Source: Massachusetts Department of Public Health, Massachusetts Immunization Information System

AI/AN = American Indian or Alaskan Native Asian/NH/PI = Asian, Native Hawaiian, or Pacific Islander

Children who Received at least one Dose By Neighborhood: as of Sept 26th

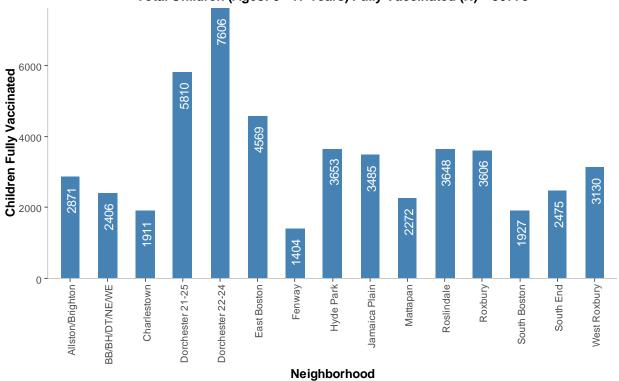
Total Children (Ages: 0 - 17 Years) with at least One Dose (N) = 60317



Data Source: Massachusetts Department of Public Health, Massachusetts Immunization Information System

Children Fully Vaccinated By Neighborhood - as of Sept 26th

Total Children (Ages: 0 - 17 Years) Fully Vaccinated (N) = 50773



Data Source: Massachusetts Department of Public Health, Massachusetts Immunization Information System