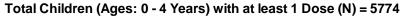
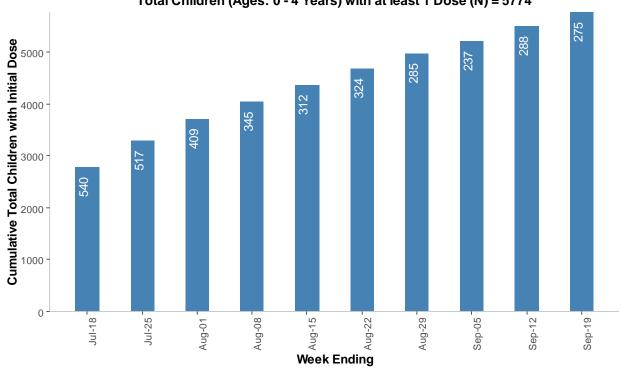
At Least One Dose of COVID-19 Vaccine Received Boston Children Ages, 0 - 17 Years

					Week to Week	
	12-Sep-22		19-Sep-22		Increase	
Age Group	# At Least 1	% age	# At Least 1	% age	#	%age Point
0 - 4 Years	5448	15.7%	5774	16.6%	326	0.009
5 - 11 Years	22329	55.3%	22533	55.8%	204	0.005
12 - 17 Years	31399	96.0%	31604	96.6%	205	0.006

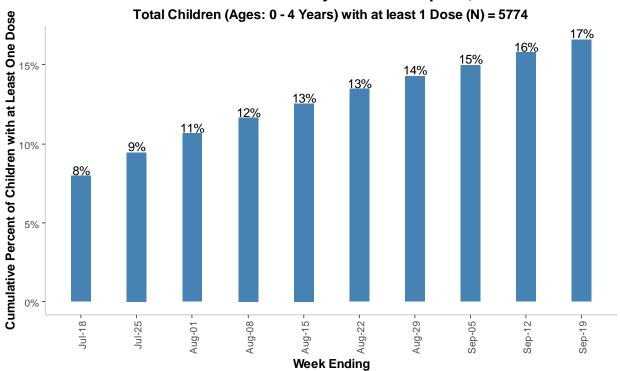
Cumulative Total Number of Children Receiving Initial Dose by Weeks: Between July 18th and Sept 19th, 2022



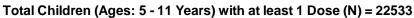


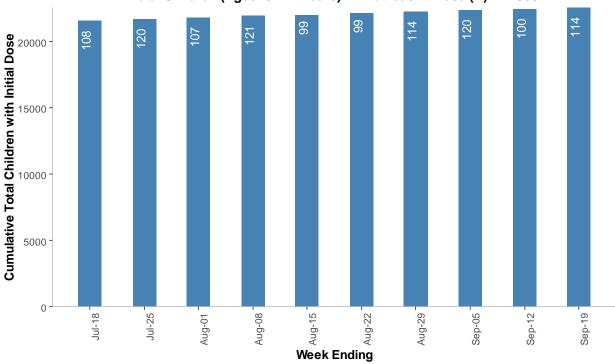
Data Source: Massachusetts Department of Public Health, Massachusetts Immunization Information System

Cumulative Percent of Children who Received At Least One Dose By Weeks Between July 18th and Sept 19, 2022



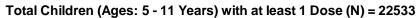
Cumulative Total Number of Children Receiving Initial Dose by Weeks: Between July 18th and Sept 19th, 2022

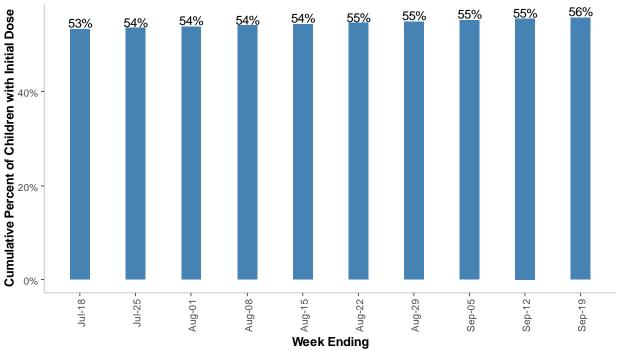




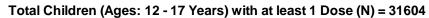
Data Source: Massachusetts Department of Public Health, Massachusetts Immunization Information System

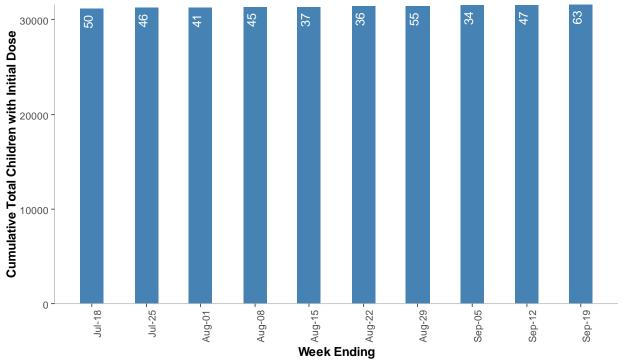
Cumulative Percent of Children who Received At Least One Dose By Weeks Between July 18th and Sept 19, 2022





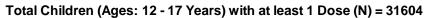
Cumulative Total Number of Children Receiving Initial Dose by Weeks: Between July 18th and Sept 19th, 2022

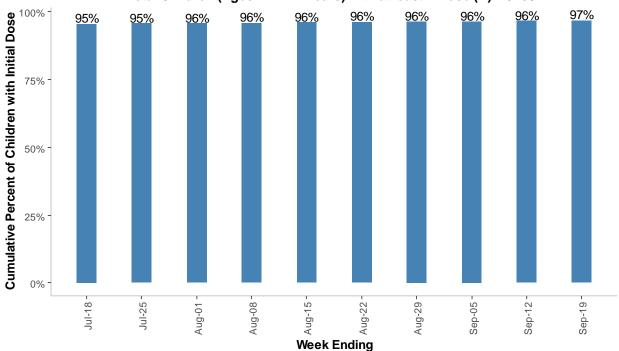




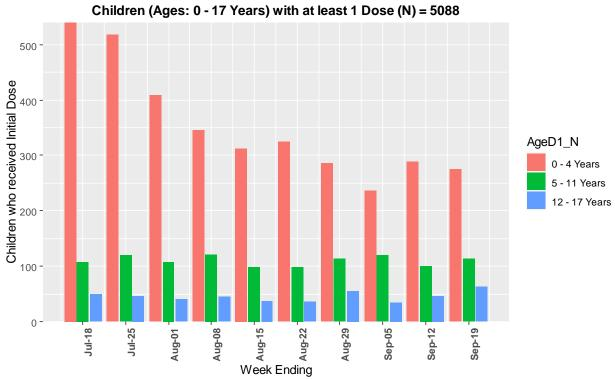
Data Source: Massachusetts Department of Public Health, Massachusetts Immunization Information System

Cumulative Percent of Children who Received At Least One Dose By Weeks Between July 18th and Sept 19, 2022





Children Receiving Initial Dose of COVID-19 Vaccine by Weeks: Between July 18th and Sept 19th, 2022

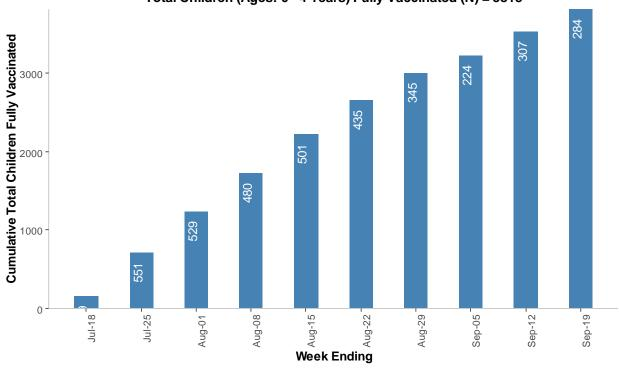


Fully Vaccinated for COVID - 19, Boston Children Ages 0 - 17 Years

	12-Sep-22		19-Sep-22		Week to Week Increase	
Age Group	Fully Vaccinated	% age	Fully Vaccinated	% age	#	%age Point
0 - 4 Years	3490	10.0%	3818	11.0%	328	0.009
5 - 11 Years	18674	46.2%	18852	46.6%	178	0.004
12 - 17 Years	27578	84.3%	27768	84.9%	190	0.006

Cumulative Total Number of Children Fully Vaccinated by Weeks: Between July 18th and Sept 19th, 2022

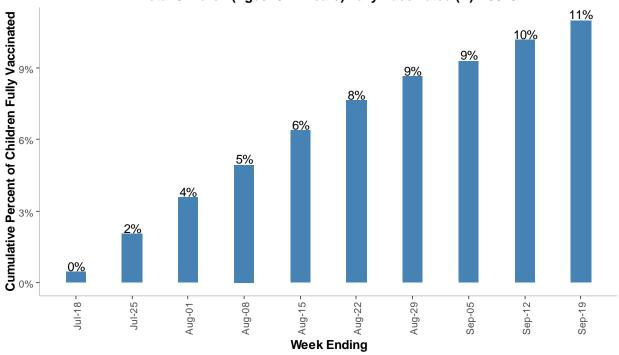




Data Source: Massachusetts Department of Public Health, Massachusetts Immunization Information System

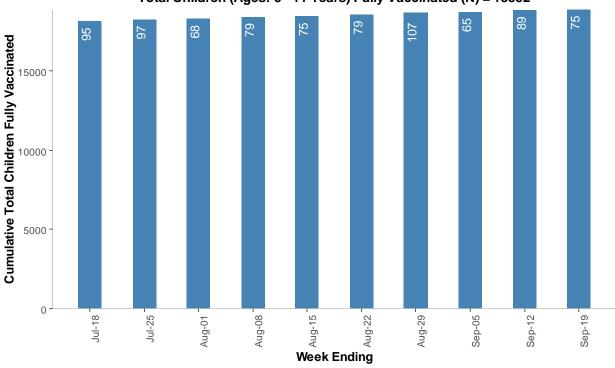
Cumulative Percent of Children Fully Vaccinated By Weeks: Between July 18th and Sept 19, 2022

Total Children (Ages: 0 - 4 Years) Fully Vaccinated (N) = 3818



Cumulative Total Number of Children Fully Vaccinated by Weeks: Between July 18th and Sept 19th, 2022

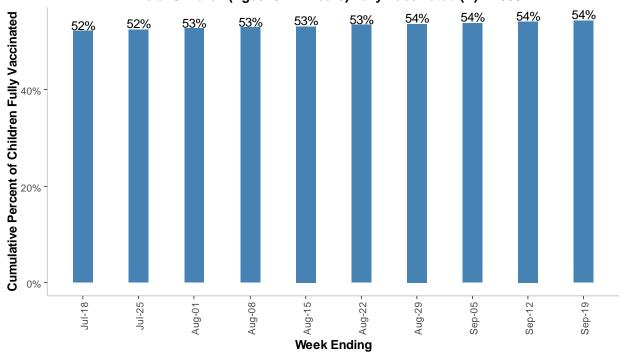
Total Children (Ages: 5 - 11 Years) Fully Vaccinated (N) = 18852



Data Source: Massachusetts Department of Public Health, Massachusetts Immunization Information System

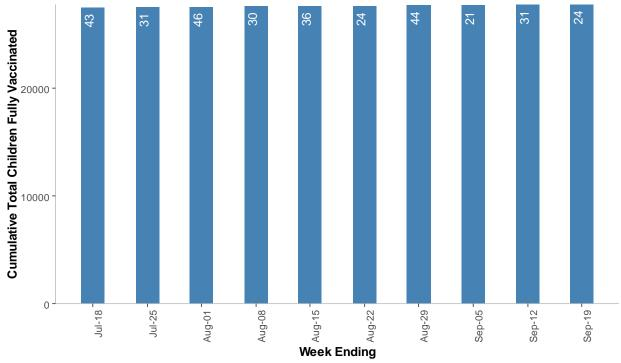
Cumulative Percent of Children Fully Vaccinated By Weeks: Between July 18th and Sept 19, 2022

Total Children (Ages: 5 - 11 Years) Fully Vaccinated (N) = 18852



Cumulative Total Number of Children Fully Vaccinated by Weeks: Between July 18th and Sept 19th, 2022

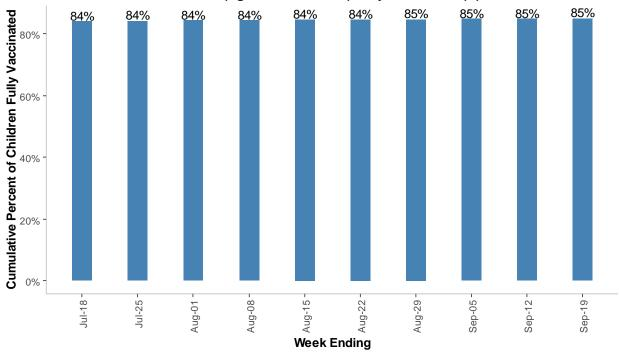




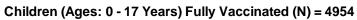
Data Source: Massachusetts Department of Public Health, Massachusetts Immunization Information System

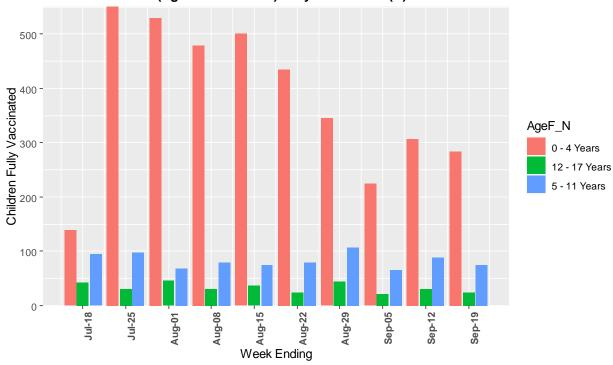
Cumulative Percent of Children Fully Vaccinated By Weeks: Between July 18th and Sept 19, 2022

Total Children (Ages: 12 - 17 Years) Fully Vaccinated (N) = 27768

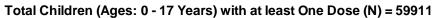


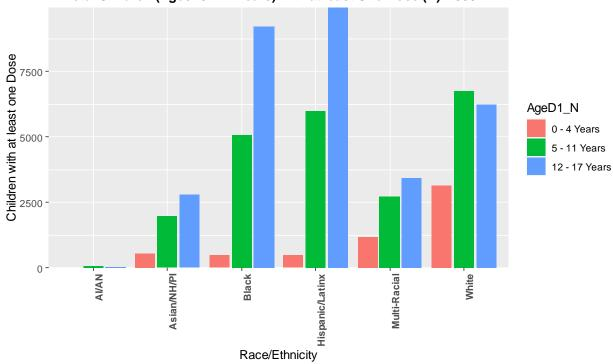
Children Fully Vaccinated by Weeks: Between July 18th and Sept 19th, 2022





Children who Received at least one Dose By Race/Ethnicity: as of Sept 19th



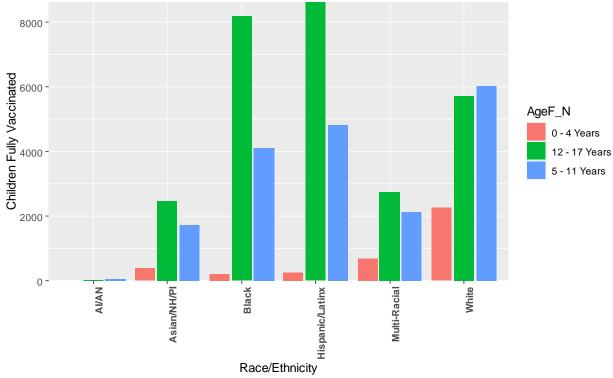


Data Source: Massachusetts Department of Public Health, Massachusetts Immunization Information System

AI/AN = American Indian or Alaskan Native Asian/NH/PI = Asian, Native Hawaiian, or Pacific Islander

Children Fully Vaccinated By Race/Ethnicity - as of Sept 19th



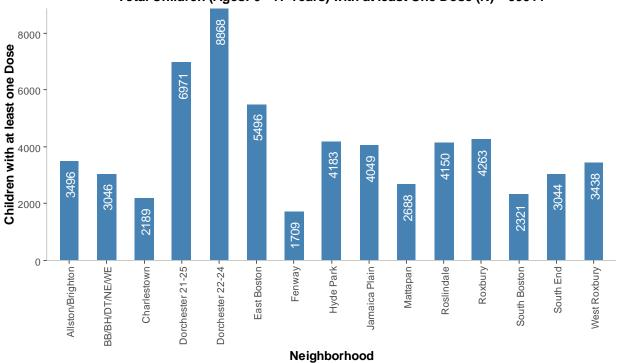


Data Source: Massachusetts Department of Public Health, Massachusetts Immunization Information System

AI/AN = American Indian or Alaskan Native Asian/NH/PI = Asian, Native Hawaiian, or Pacific Islander

Children who Received at least one Dose By Neighborhood: as of Sept 19th

Total Children (Ages: 0 - 17 Years) with at least One Dose (N) = 59911



Children Fully Vaccinated By Neighborhood - as of Sept 19th

Total Children (Ages: 0 - 17 Years) Fully Vaccinated (N) = 50438

