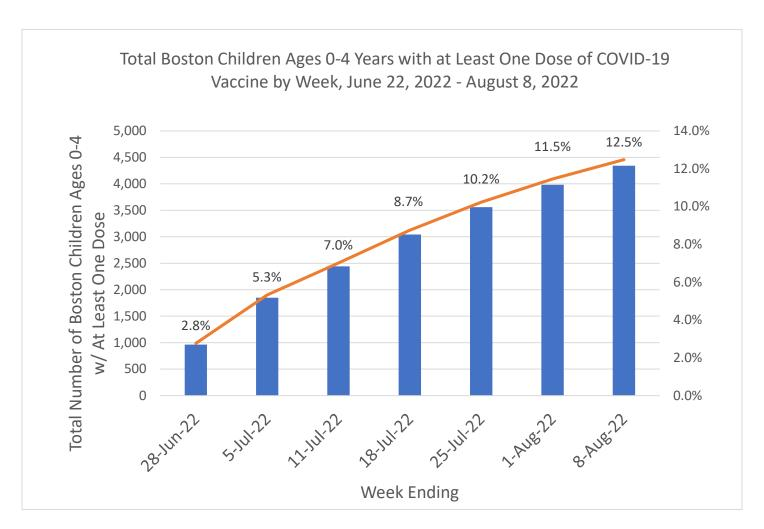
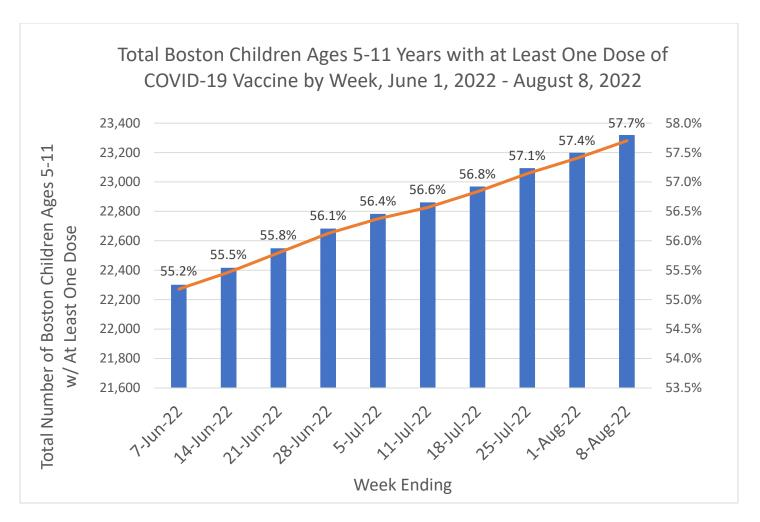
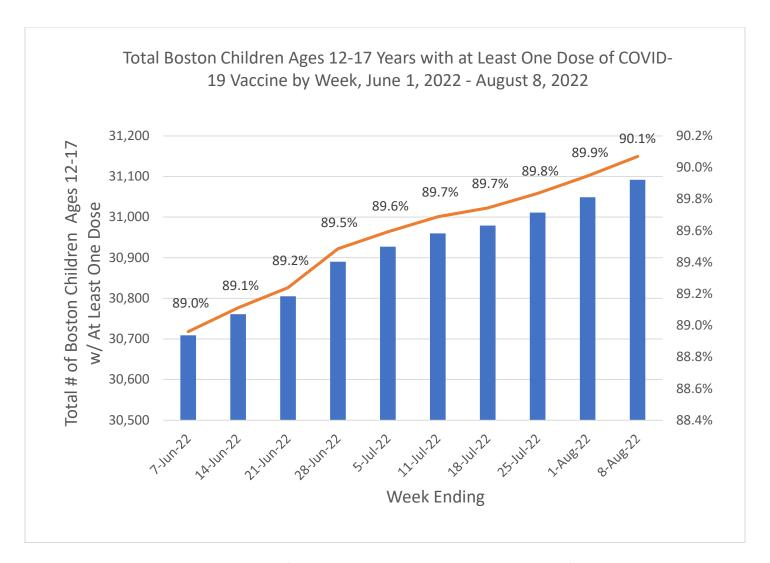
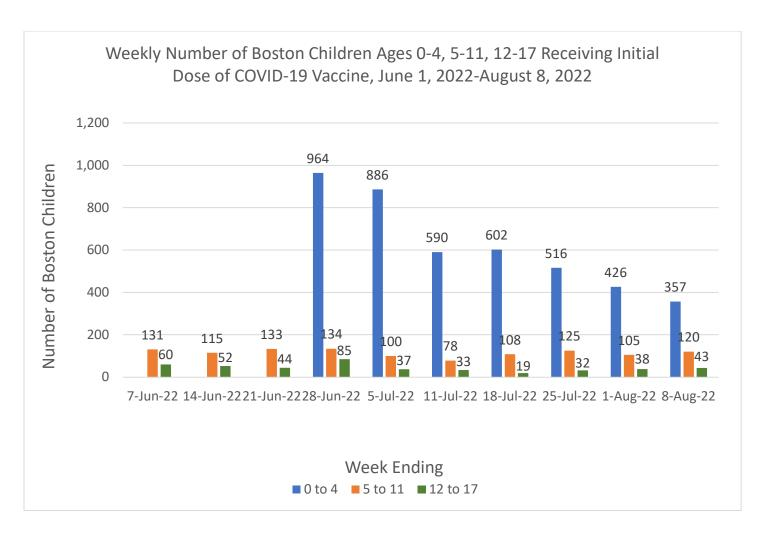
At Least One Dose of COVID-19 Vaccine Received, Boston Children Ages 0-17										
	1-Aug-22		8-Aug-22		Week-to-Week Increase					
	# at least one dose	% at least one dose	# at least one dose	% at least one dose	#	% Point				
Ages 0-4	3,984	11.5%	4,341	12.5%	357	1.0				
Ages 5-11	23,199	57.4%	23,319	57.7%	120	0.3				
Ages 12-17	31,049	89.9%	31,092	90.1%	43	0.2				

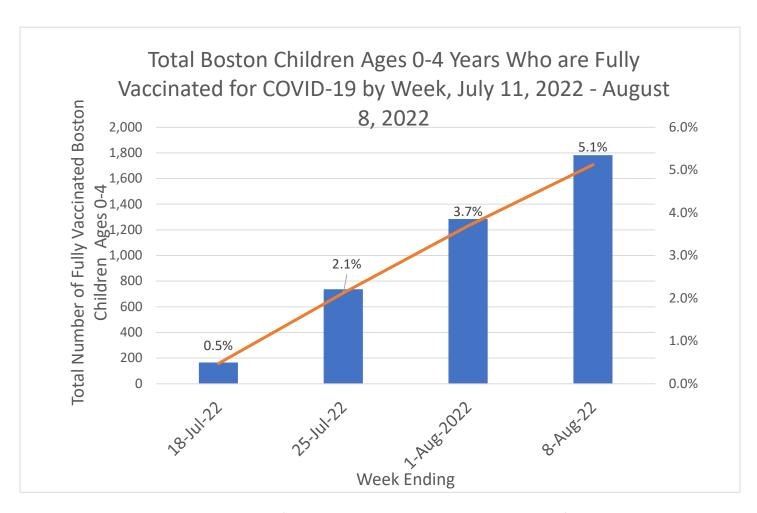


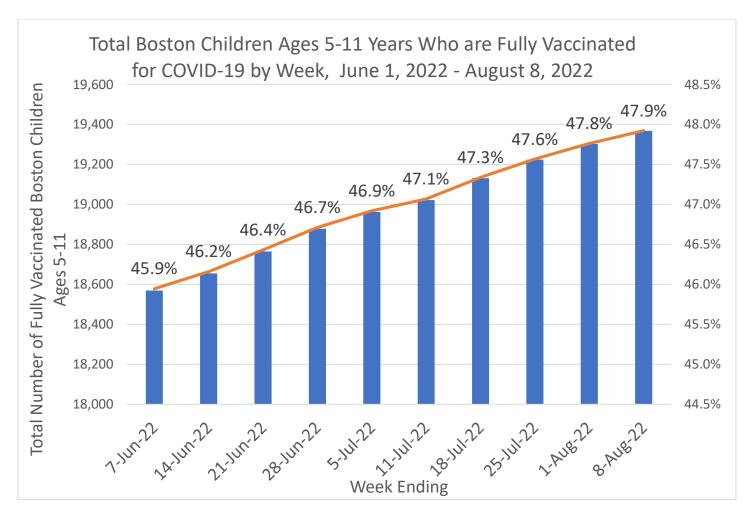


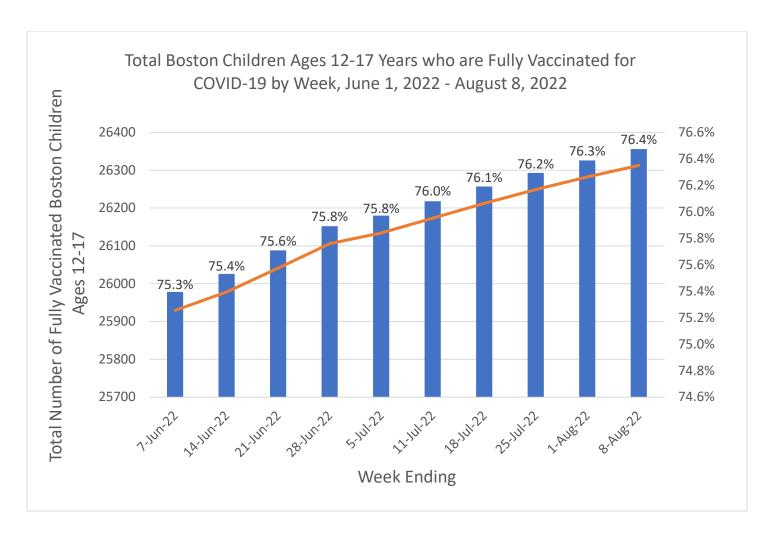


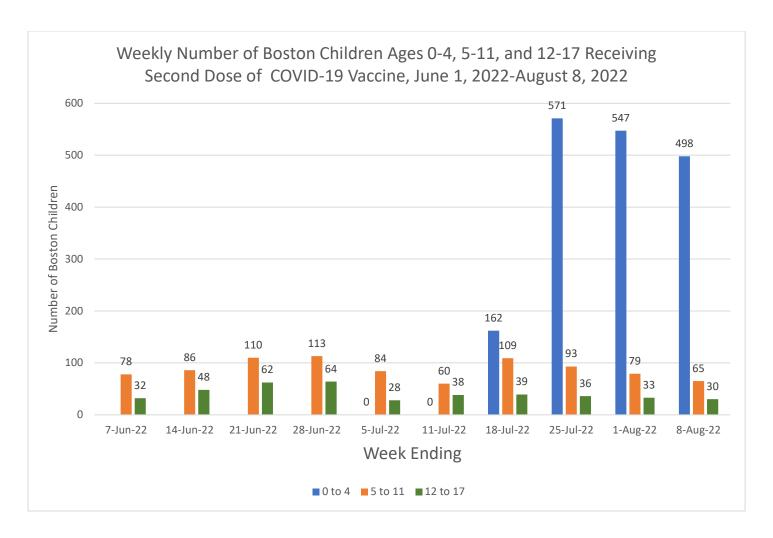


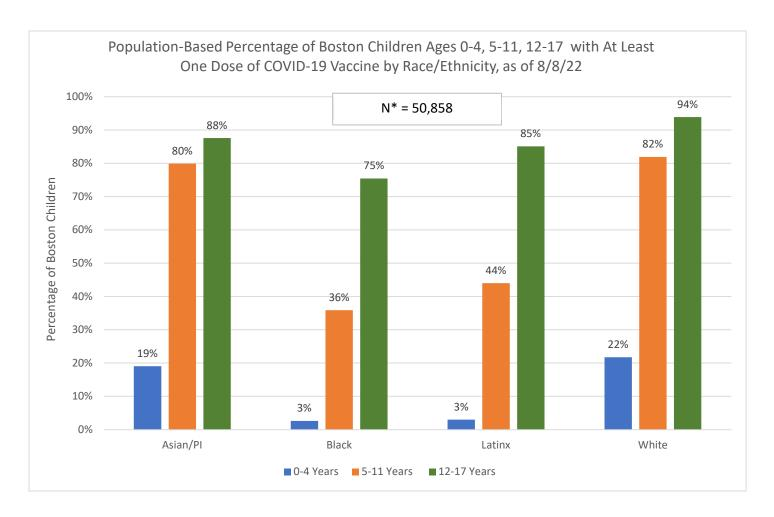
Fully Vaccinated for COVID-19, Boston Children Ages 0-17										
	1-Aug-22		8-Aug-22		Week-to-Week Increase					
	# fully Vaccinated	% fully vaccinated	# fully vaccinated	% fully vaccinated	#	% Point				
Ages 0-4	1,284	3.7%	1,782	5.1%	498	1.4				
Ages 5-11	19,303	47.8%	19,368	47.9%	65	0.1				
Ages 12-17	26,326	76.3%	26,356	76.4%	30	0.1				







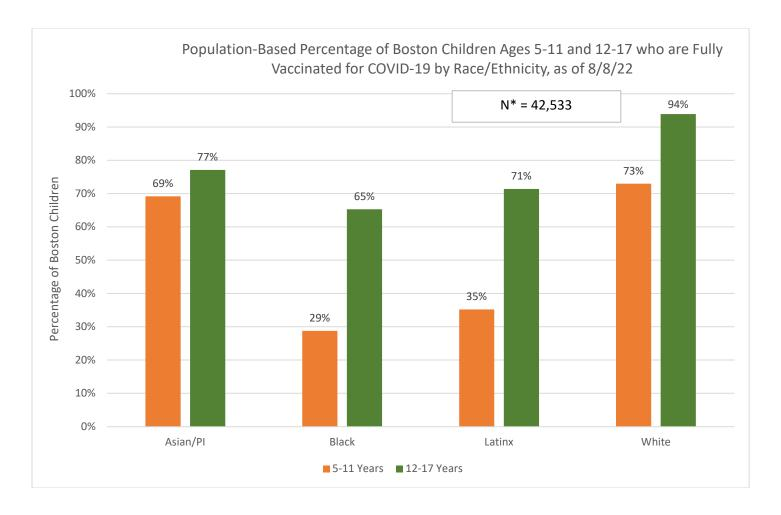




^{*} Total number of Boston children with at least one dose is 58,752 as of 8/8/2022; population-based percentages for children of other racial/ethnic groups (n=7,894) are not included in this chart due to unavailable comparable population data.

Asian/PI = Asian, Native Hawaiian, and Pacific Islander.

NOTE: Population estimates for the specified age group of children ages 5-11 are not available by race/ethnicity. Therefore, the population size of children ages 5-11 in each racial/ethnic group was approximated as follows: population estimate of children ages 5-9 + 40% of the population estimate of children ages 10-14. The population size of children ages 12-17 in each racial/ethnic group was approximated as follows: 60% of the 10-14 group + the 15-17 group.



^{*} Total number of Boston children who are fully vaccinated is 46,913 as of 8/8/2022; population-based percentages for children of other racial/ethnic groups (n=4,380) are not included in this chart due to unavailable comparable population data.

Asian/PI = Asian, Native Hawaiian, and Pacific Islander.

NOTE: Population estimates for the specified age group of children ages 5-11 are not available by race/ethnicity. Therefore, the population size of children ages 5-11 in each racial/ethnic group was approximated as follows: population estimate of children ages 5-9 + 40% of the population estimate of children ages 10-14. The population size of children ages 12-17 in each racial/ethnic group was approximated as follows: 60% of the 10-14 group + the 15-17 group.