
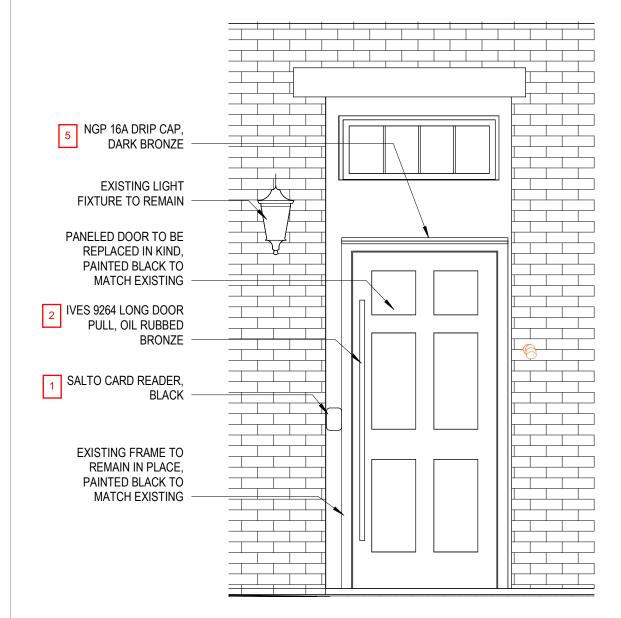
EXISTING

PROPOSED



GENERAL NOTE: EXISTING DOOR INSTALLED 2000



BRANCH ST EMERGENCY EXIT DOOR

H5.01

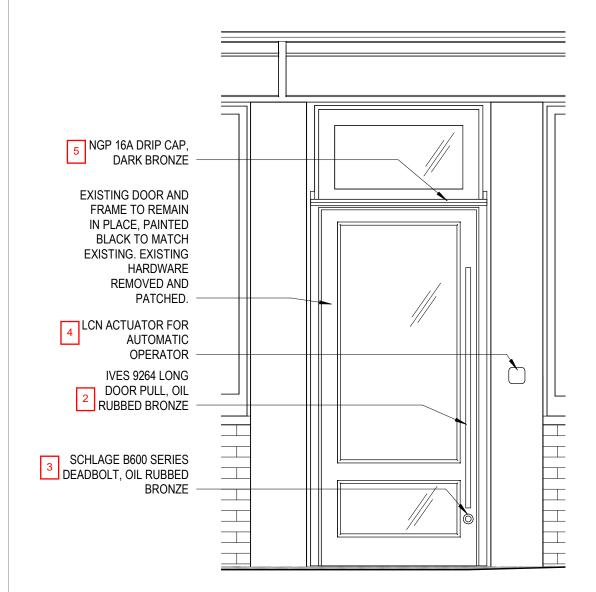
BEACON HILL HOTEL 02/24/2022 25 Charles St

HARDWARE AND FINISHES



PROPOSED





GENERAL NOTE: EXISTING DOOR INSTALLED 2000

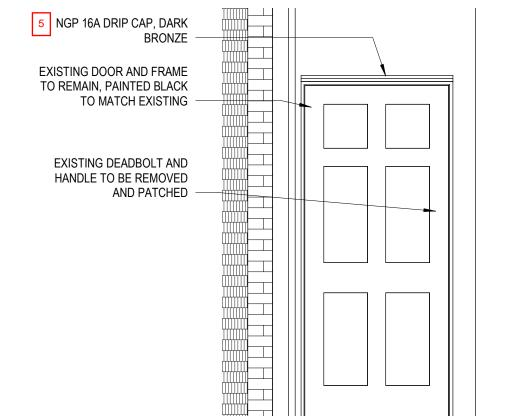
CHARLES ST ENTRY DOOR



EXISTING

PROPOSED





GENERAL NOTE: EXISTING DOOR INSTALLED 2000

H5.03

BEACON HILL HOTEL 02/24/2022 25 Charles St

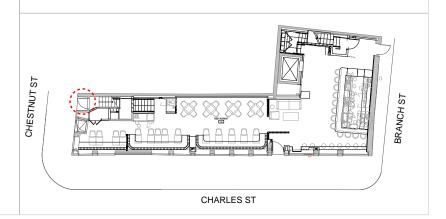
CHESTNUT ST HOTEL STAIR EMERGENCY EXIT DOOR

HARDWARE AND FINISHES





5 NGP 16A DRIP CAP, DARK BRONZE



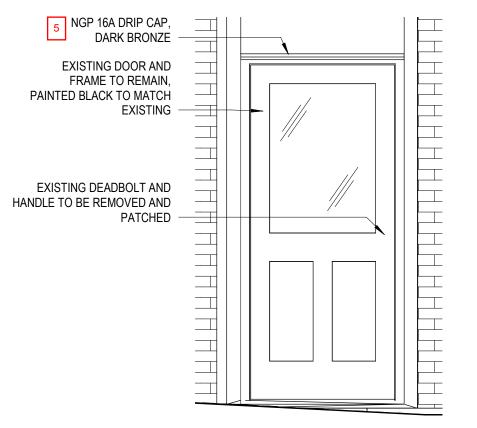
16'

8'

EXISTING

PROPOSED





GENERAL NOTE: EXISTING DOOR INSTALLED 2000

H5.04

BEACON HILL HOTEL 02/24/2022 25 Charles St

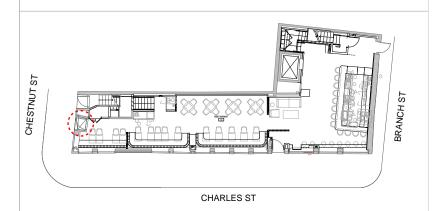
CHESTNUT ST RESTAURANT EMERGENCY EXIT DOOR

HARDWARE AND FINISHES





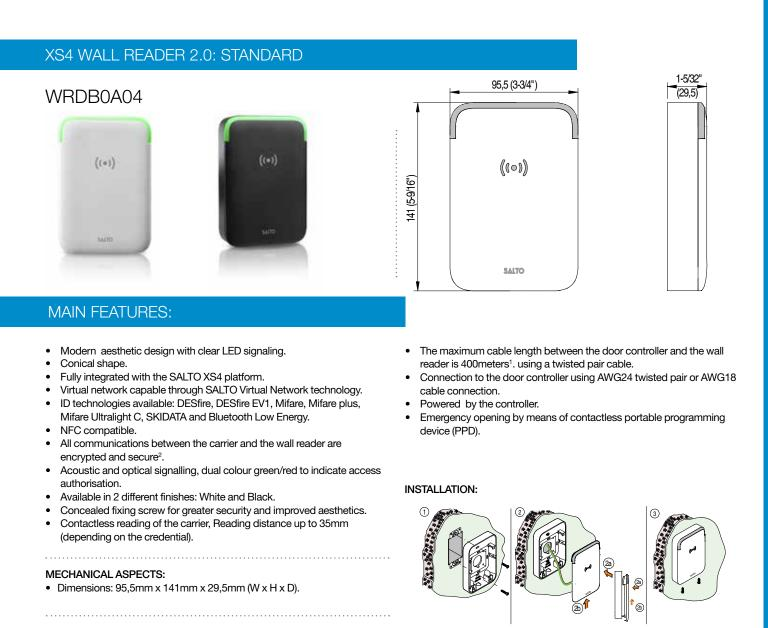
5 NGP 16A DRIP CAP, DARK BRONZE



1 SALTO XS4 WALL READER

The SALTO XS4 Wall Reader 2.0 incorporates the cutting-edge design standard of the XS4 2.0 product range in this technological powerhouse. The SALTO XS4 Wall Reader 2.0 in combination with the SALTO XS4 2.0 Controller, facilitates the integration of the wall reader with almost any SALTO interface such as SALTO ProAccess SPACE, to provide your facility with a complete security solution.

This wall reader has been designed to fit on standard ANSI electrical box.



CERTIFICATIONS:

- IP 66 compliant, suitable for outdoor and indoor use.
- CE comform (pending).
- UL 294 (pending).
- FCC certified (pending).



29/32'

(23mm)

COMPATIBLE WITH STANDARD ANSI ELECTRICAL BOX

² Depending on the card and the RFID technology



<u>`</u>@°

৻৾ড়

9/32" 3 mr



5-9/16" (141mm)

9264 Offset long door pull, rounded tip9266 Straight long door pull, rounded tip

- 1-1/4" Diameter tubular bar
- Round tip is standard
- Optional flat Tip (F) is available. Specify F after model number when ordering.
- Available in whole 1" increments from 12" to 96"
- Other lengths available as engineering special, consult customer service.

Certifications

Meets ANSI A156.06

Mounting

- Heavy duty mounting hardware exceeds industry standards
- 3/8-16 mounting hardware
- Specify door thickness. Standard mounting hardware for door thickness of 1-1/2" to 1-3/4" unless otherwise specified. Optional package available for 2" and 2-1/4" thick doors.
- Comes standard with through bolt screws and decorative washers.
- Optional mounting hardware available (see general information section for details)
 A, I, L, N, O, P, Q, X
- Mounting hardware for other door thicknesses are available as engineering special, consult customer service.

Standard lengths

Product number	Projection	Clearance	Offset	Overall Length	СТС
9264-72-56	2-3/4"	1-1/2"	15/8"	72"	56"
9264-36-20	2-3/4"	1-1/2"	1 5/8"	36"	20''
9264-24-18	2-3/4"	1-1/2"	15/8"	24"	18"
9264-18-12	2-3/4"	1-1/2"	15/8"	18"	12"
9264-12-8	2-3/4"	1-1/2"	1 5/8"	12"	8"
9266-72-56	2-3/4"	1-1/2"	—	72"	56"
9266-36-20	2-3/4"	1-1/2"	_	36"	20''
9266-24-18	2-3/4"	1-1/2"	—	24"	18"
9266-18-12	2-3/4"	1-1/2"	_	18"	12"
9266-12-8	2-3/4"	1-1/2"	—	12"	8"

Material substrate

- Made from brass or stainless steel (316 Series)
- 316 Series Stainless Steel standard, exceeding industry standards for corrosion resistance
- Recommended for external applications

Finishes

	BHMA	Description	Substrate	Finish		
	605	Bright brass	Brass	US3		
-	606	Satin brass	Brass	US4		
	613	Oil rubbed bronze	Brass	US10B		
	619	Satin nickel	Stainless Steel	US15		
_	629-316	Bright stainless	Stainless steel	32-316		
	630-316	Satin stainless	Stainless steel	32D-316		
	630-AM	Satin stainless anti-microbial	Stainless steel	US32D-AM		
_	631	Matte black	Stainless steel	BLK		
	643e/716*	Aged bronze	Stainless steel	643e/716		

Note: For other colors, consult factory.

* Max length for 643e/716 is 36".

Additional information

- If not specified, standard center to center length for pulls 36" or longer is 16" less than total pull length (8" from each end of the pull). Center to center length must be specified for lengths less than 36".
- Ex. 72" Long pull has a 56" Center to Center
- If the center to center length is less than half the total pull length, consult customer service.
- Specify PR when ordering a set of push bars for back to back mounting
- For one back to back machined push bar, specify Nsgl or Psgl (glass doors)
- Additional mounting post required for lengths greater than 96". Mid posts are optional for other lengths. Specify mid post location when ordering.

Caution

• Recommend the length of the ladder pull should not exceed 4" less than the door height

A Hinges & pivots

Stops

B39



9266 Straight long door pull





Note: A middle position bracket is required for pulls over 8 feet.

3 Deadbolt designs

B600 Series

Schlage's toughest heavy duty Grade 1 commercial deadbolt.

Furnished with conventional cylinder standard.

Also available with full size interchangeable core cylinder or small format interchangeable core (SFIC) cylinder.

Requires 2¹/₈" (54mm) prep. UL10B and UL 10C listing standard for auxiliary lock on A label fire doors. Not all functions available as fire rated auxiliary locks. See function charts for required cross bore dimensions.





B700 Series

Same lock as B600 Series but furnished with Primus XP controlled access cylinder for patented key control, geographical exclusivity and resistance to picking and impressioning. Also available with Primus XP full size interchangeable core cylinder.





B800 Series

Same lock as B700 Series but Primus XP high security cylinder is UL437 listed to resist drilling and other forms of physical attack. Not available in interchangeable core.

All designs shown in 626 satin chrome





Automatic Operator Actuators & Accessories



8310-853 Wall Mounted Actuator

- Hardwired low voltage actuator with stainless steel touch plate in 4-3/4" (121mm) square
- Engraved blue filled handicap symbol conforms to most accessibility codes
- Designed to mount in a flush or surface mount box (sold separately) in/on a vertical surface near the controlled door
- Optional mounting in single gang electrical box (by others) or double gang box (4" x 4" by others) or on an 8310-866 bollard post
- Heavy industrial grade components provide vandal resistant mounting and weather resistant switch standard



8310-853WP Surface Mounted Actuator

- Wireless, low profile, low voltage actuator with square, stainless steel touch plate in 4-3/4" (121mm) square
- Engraved blue filled handicap symbol conforms to most accessibility codes
- Surface mount box includes integral transmitter w/ battery and actuator switch
- Heavy industrial grade components provide vandal resistant mounting and weather resistant switch standard
- Requires 8310-865 Receiver



Wall Mounted Actuator

 Same as the 8310-853, with the added engraving of "Push to Open"



Auto Operator Actuators & Accessories

4-3/4" Square Surface and Flush Mounts



8310-853TWP Surface Mounted Actuator

 Same as the 8310-853WP, with the added engraving of "Push to Open"



8310-867F Flush Mount Box

- Rugged Plastic Box
- 4-3/4" Square
- Optional accessory can be used w/ any 4-3/4" square actuator



8310-801 Weather/Trim Ring

- Plastic Weather Ring, 4-3/4" Square
- Optional accessory can be used w/ any 4-3/4" square plastic mounting box



8310-844 Transmitter

- Wireless, 1 Channel, 9v battery included
- Use to convert standard wall mount actuator to wireless
- Requires 8310-865 Receiver



8310-865 Receiver

- Wireless, 1 Channel, w/ Sequencing Feature
- Used in conjunction w/ Wireless Actuators & Transmitter(s)



8310-867S

Square

.

Surface Mount Box

Rugged Plastic Box, 4-3/4"

Optional accessory - can be used

w/ any 4-3/4" square actuator

8310-813 Touchless Wall Mounted Actuator

- Hardwired low voltage actuator with plastic plate in 4-3/4" (121mm) square
- Optional mounting in single gang electrical box (by others) or double gang box (4" x 4" by others)

Table of Contents ptione:8777-6771-70011 = ffax:80 Beacon Hill Hotel



G121



16 Rain Drip Guard

PRODUCT CUT SHEET

Material

Aluminum Alloy 6063, T5 Temper

- BHMA Certified to ANSI/BHMA A156.22 Performance Tests for Heat and Cold
- 2 ½" Wide x 1 ½" Tall
- > #6 x ¾" Stainless Steel SMS Furnished
- Screw Holes Slotted for Adjustment

Finishes

16A Anodized Aluminum16B Gold16DKB Dark Bronze

Options FATT - Fast Attach Tape

5/8"		
1 1/2"		
H	2 1/2"	—



ו מסחובריד
I FNUJLUI

SUBMITTED BY:

DATE:

NOTES:



8

