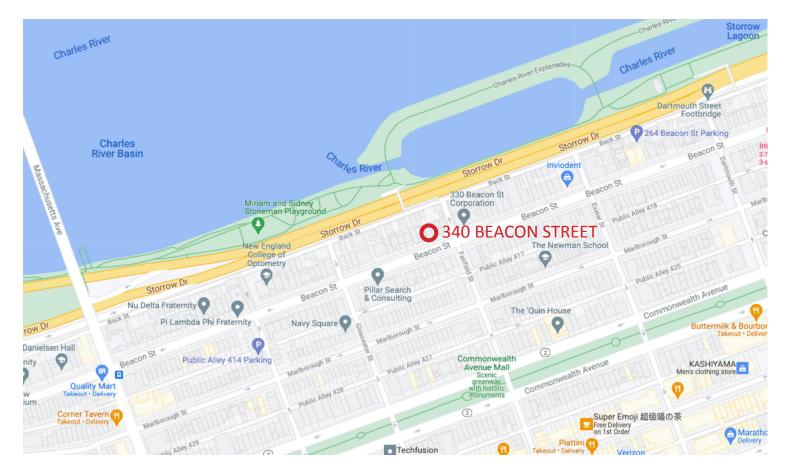
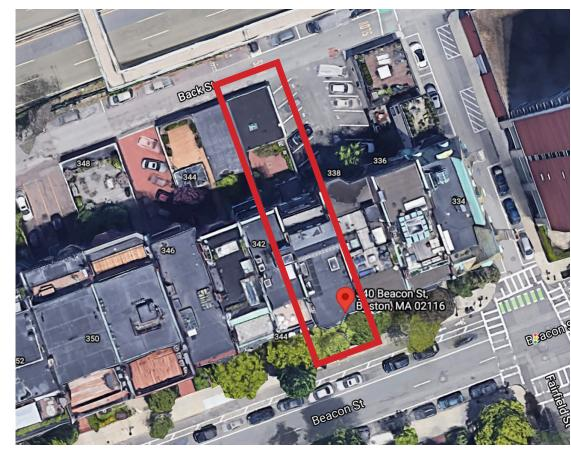


NEIGHBORHOOD ASSOCIATION OF THE BACK BAY


340 BEACON STREET, UNIT 1 BOSTON, MA 02115





340 BEACON - SITE MAP 340 BEACON - AERIAL PHOTO

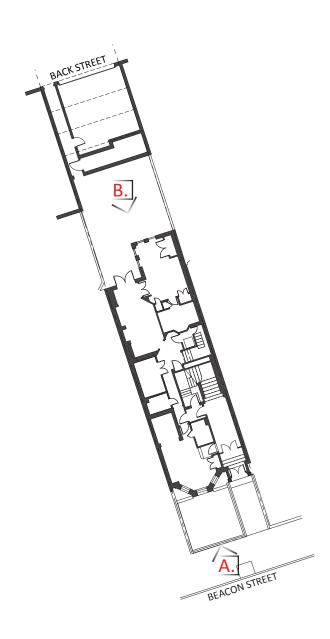
SITE LOCATION



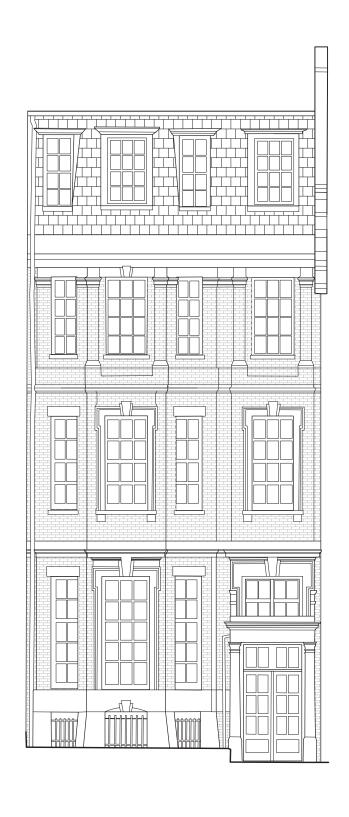
A. SOUTH FACADE - NO PROPOSED WORK TO UNIT 1 (FIRST FLOOR LEVEL AND COURTYARD LEVEL)

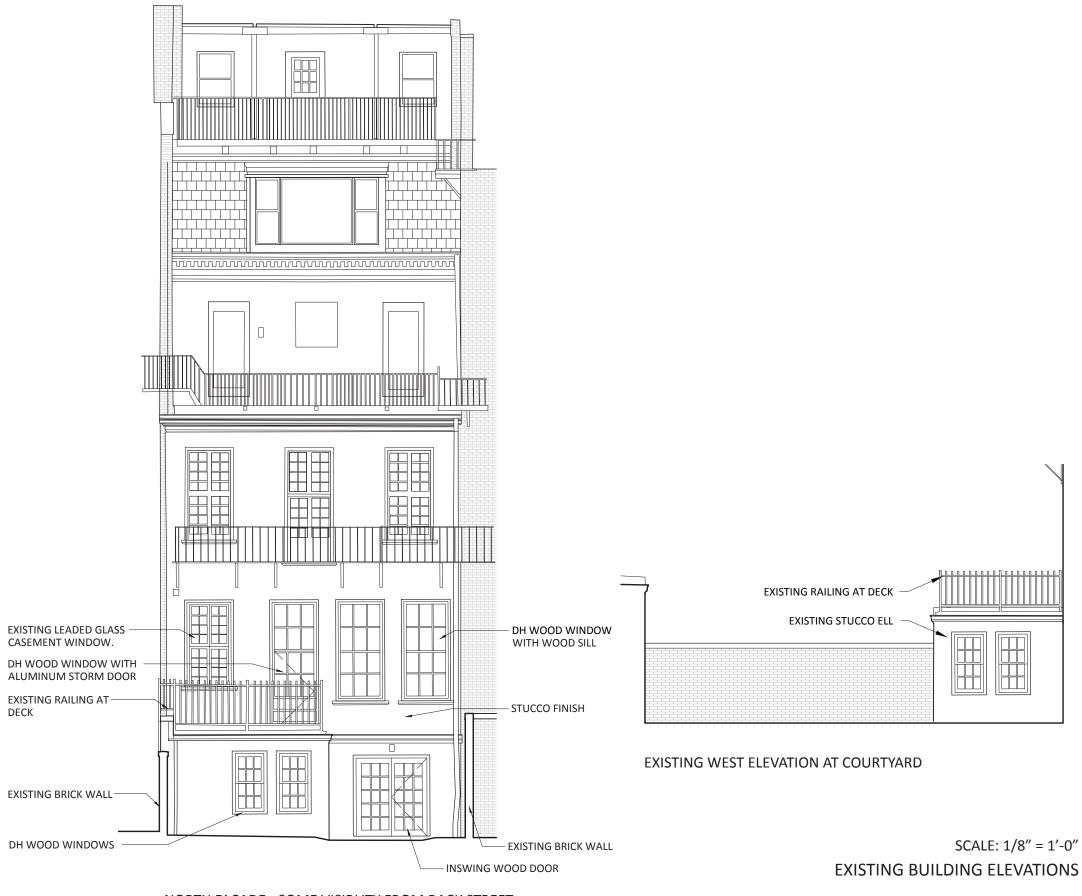


B. NORTH FACADE - PROPOSED WORK TO UNIT 1 (FIRST FLOOR LEVEL AND COURTYARD LEVEL)



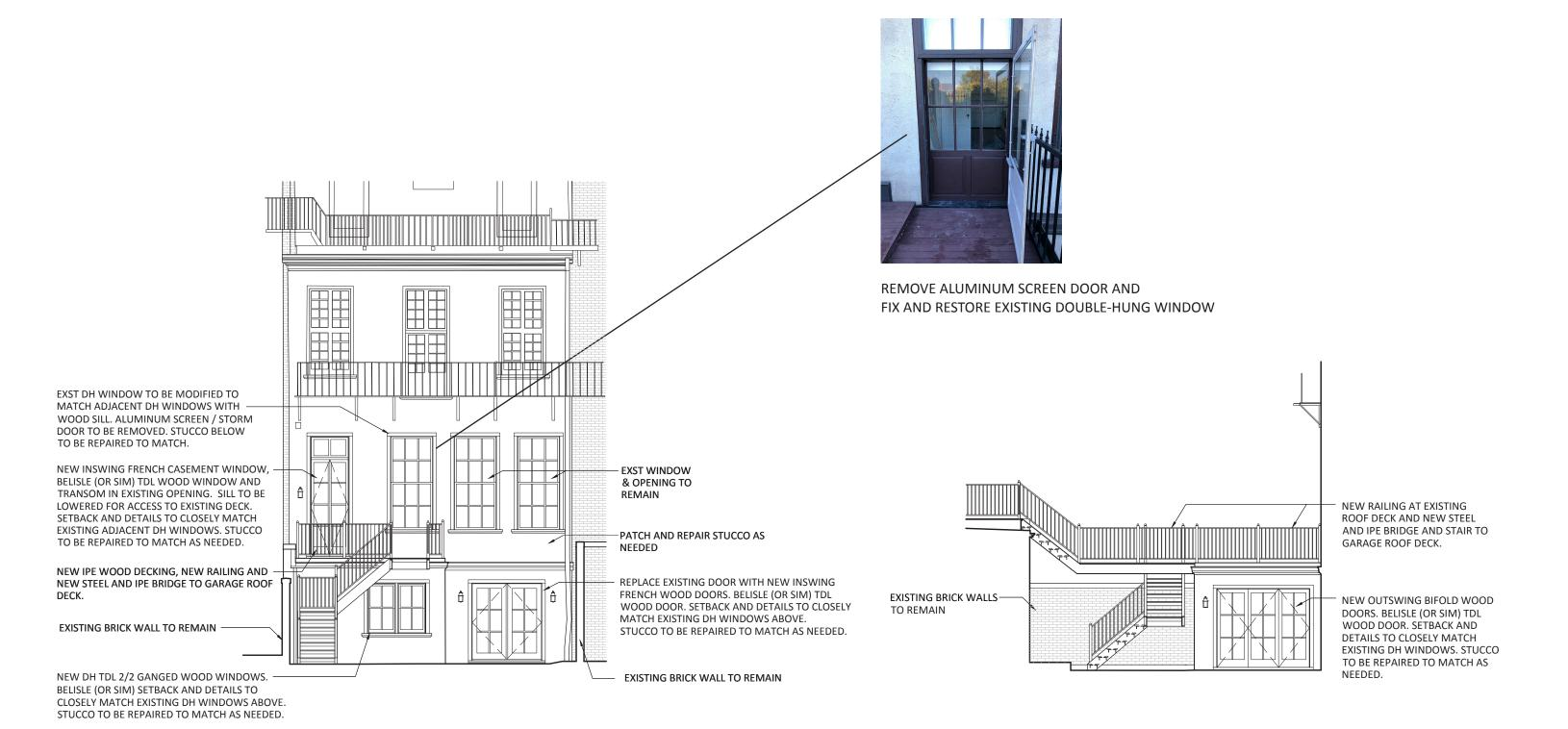
EXISTING BUILDING ELEVATIONS





SOUTH FACADE - BEACON STREET -NO PROPOSED WORK SHOWN FOR CONTEXT ONLY

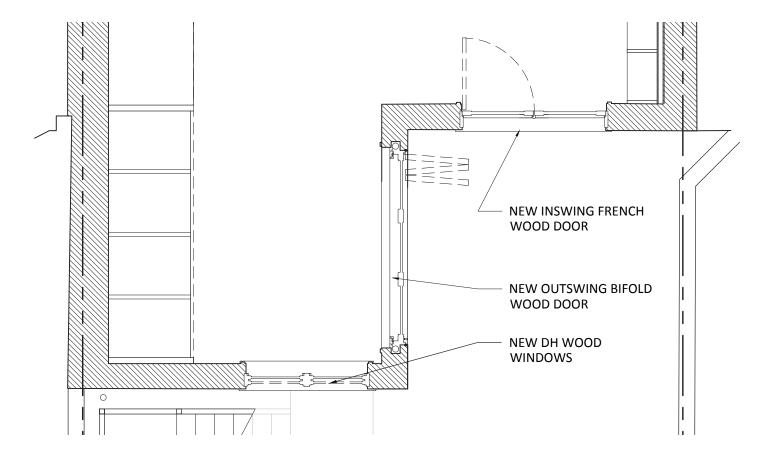
NORTH FACADE - SOME VISIBLITY FROM BACK STREET



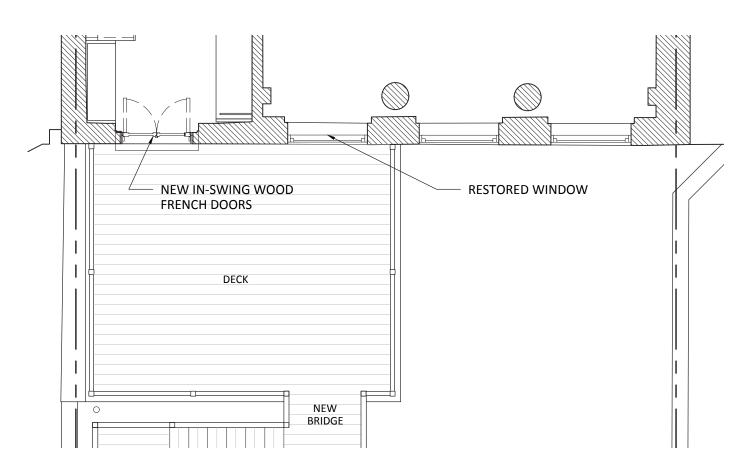
NORTH COURTYARD FACADE WEST COURTYARD FACADE

SCALE: 1/8" = 1'-0"

PRPOSED BUILDING ELEVATIONS - REAR AREAS OF WORK




GARDEN LEVEL PLAN - NORTH WINDOWS



FIRST FLOOR LEVEL PLAN - NORTH WINDOWS

SCALE: 1/4" = 1'-0" PROPOSED PLANS - COURTYARD LEVEL AND FIRST FLOOR



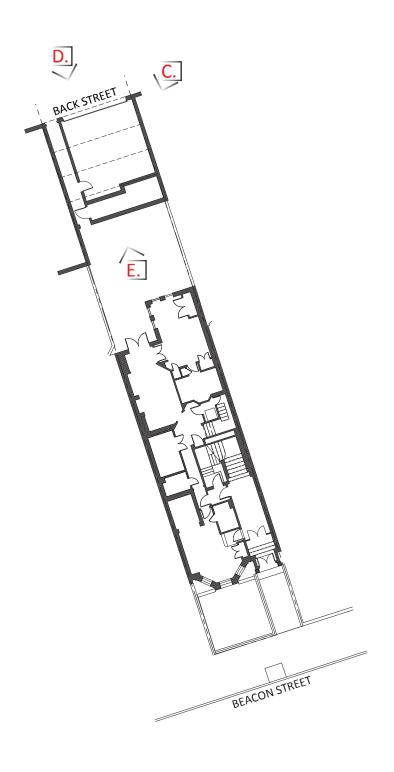
C. EAST GARAGE FACADE - VISIBILTY FROM BACK STREET



D. NORTH FACADE - BACK STREET



E. SOUTH GARAGE FACADE - COURTYARD



340 BEACON STREET

2 NOVEMBER 2021

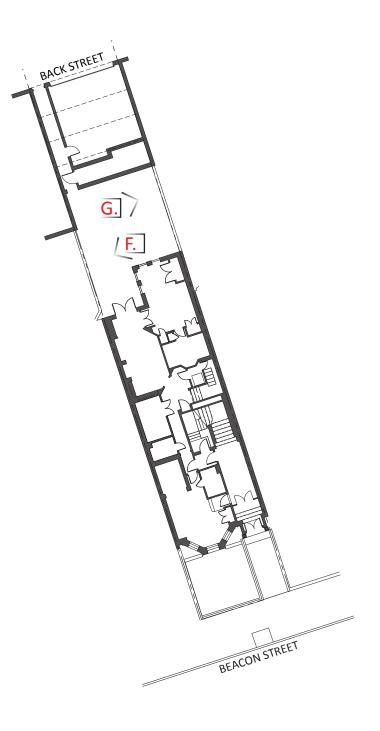
CATHERINE TRUMAN ARCHITECTS



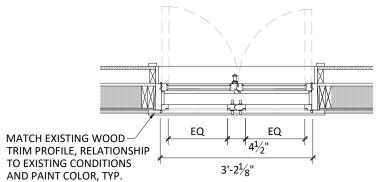
F. EAST COURTYARD FACADE



G. WEST COURTYARD FACADE







NEW INSWING CASEMENT DOOR WITH WOOD SCREEN DOOR TO BE BELISLE WOOD DOOR, OR SIM.
TO BE TRUE DIVIDED LIGHT WITH INSULATED GLAZING,
LOW-E. PAINT TO MATCH EXISTING. TRIM / RELATIONSHIP
STUCCO TO MATCH EXISTING CONDITIONS. SETBACK AND DETAILS
TO CLOSELY MATCH EXISTING DH WINDOWS ABOVE.

FIRST FLOOR CASEMENT DOOR ELEVATION



EXTERIOR PAINT COLOR

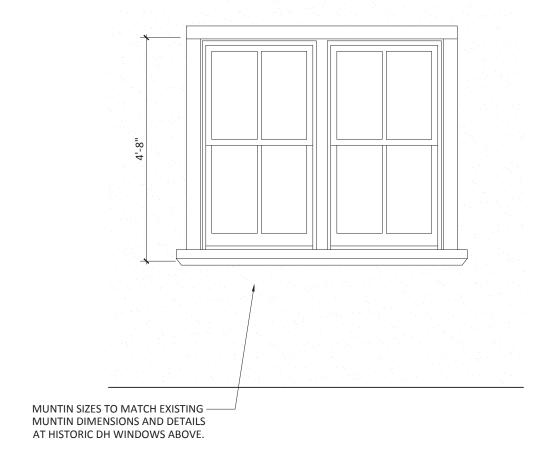


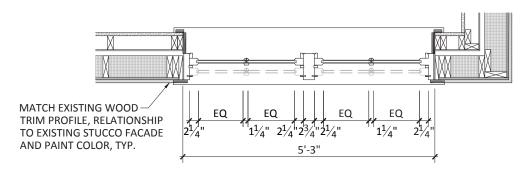
BENJAMIN MOORE HC-71 HASBROUCH BROWN (TO MATCH EXISTING)



PROPOSED STYLE OF EXTERIOR LIGHT FIXTURE (SAVOY MONTE GRANDE 1 SHOWN IN ENGLISH BRONZE)

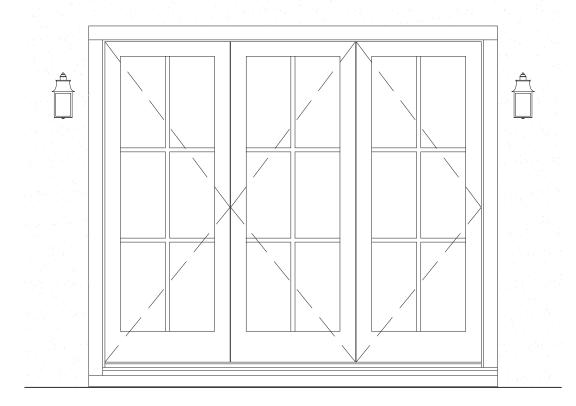
SCALE: 1/2" = 1'-0" PROPOSED DOORS

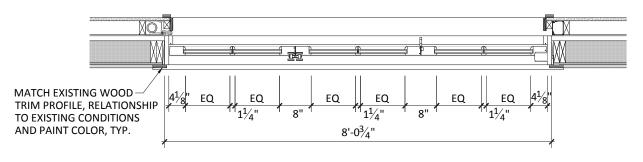




NEW WINDOWS TO BE BELISLE DOUBLE-HUNG WOOD WINDOWS, OR SIM. WINDOWS TO BE TRUE DIVIDED LIGHT WITH INSULATED GLAZING, LOW-E. PAINT TO MATCH EXISTING. TRIM / RELATIONSHIP TO STUCCO FACADE TO MATCH EXISTING CONDITIONS.

GARDEN LEVEL - DOUBLE HUNG WINDOWS ELEVATION AND PLAN DETAIL

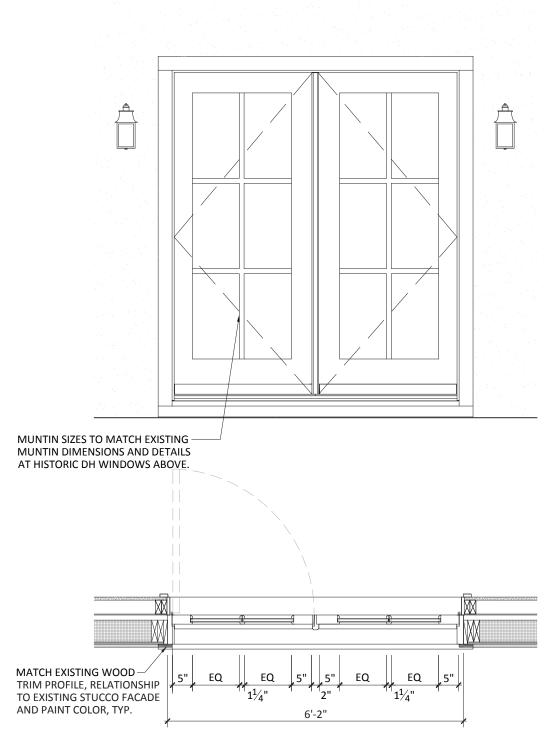




NEW DOORS TO BE BELISLE WOOD DOORS, OR SIM. BIFOLD DOORS TO BE TRUE DIVIDED LIGHT WITH INSULATED GLAZING, LOW-E. PAINT TO MATCH EXISTING. TRIM / RELATIONSHIP TO STUCCO FACADE TO MATCH EXISTING CONDITIONS.

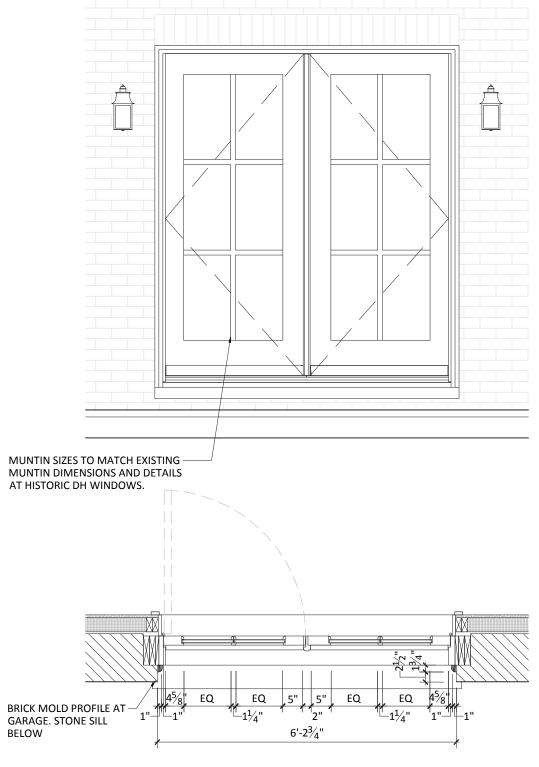
GARDEN LEVEL - BIFOLD DOORS ELEVATION AND PLAN DETAIL

SCALE: 1/2" = 1'-0" PROPOSED DOORS



NEW DOORS TO BE BELISLE WOOD DOORS, OR SIM. FRENCH DOORS TO BE TRUE DIVIDED LIGHT WITH INSULATED GLAZING, LOW-E. PAINT TO MATCH EXISTING. TRIM / RELATIONSHIP TO STUCCO FACADE TO MATCH EXISTING CONDITIONS.

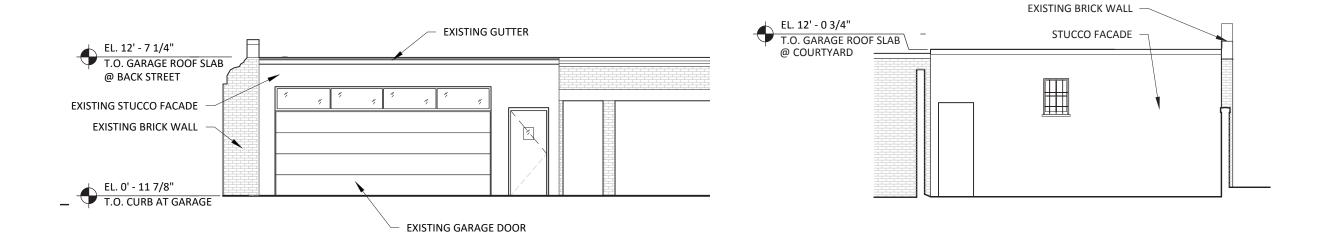
GARDEN LEVEL - FRENCH DOORS ELEVATION AND PLAN DETAIL



NEW DOORS TO BE BELISLE WOOD DOORS, OR SIM. NEW FRENCH DOORS TO BE TRUE DIVIDED LIGHT WITH INSULATED GLAZING, LOW-E. PAINT BLACK AT GARAGE.

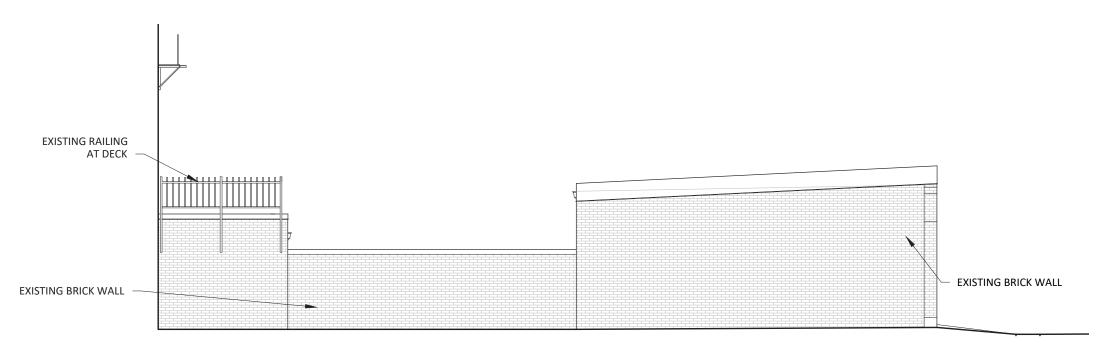
GARDEN LEVEL - GARAGE FRENCH DOORS ELEVATION AND PLAN DETAIL

SCALE: 1/2" = 1'-0" PROPOSED DOORS



GARAGE EXISTING NORTH ELEVATION

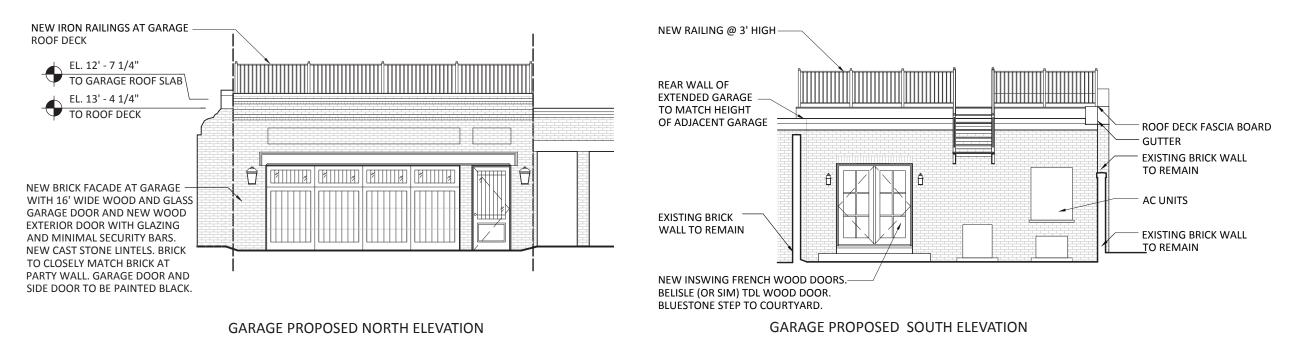
GARAGE EXISTING SOUTH ELEVATION

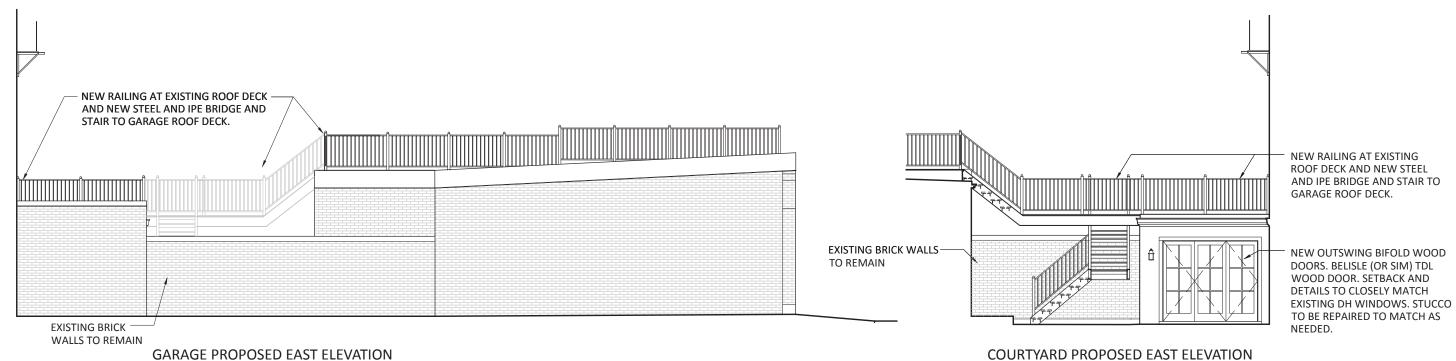


GARAGE EXISTING EAST ELEVATION

SCALE: 1/8'' = 1'-0''

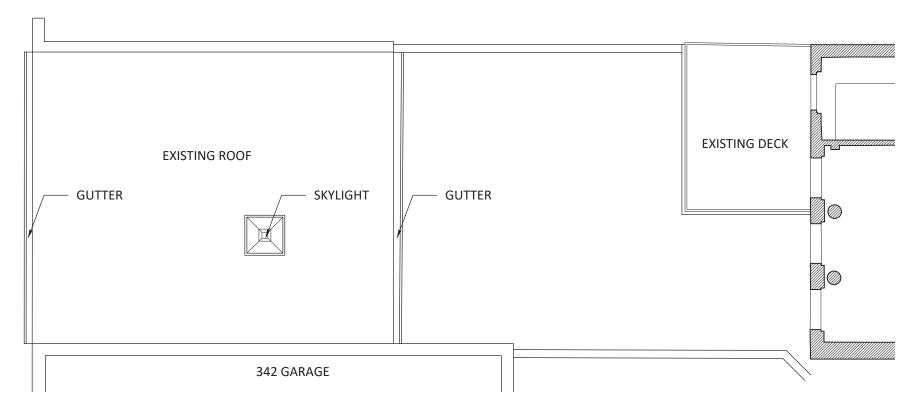
EXISTING GARAGE ELEVATIONS



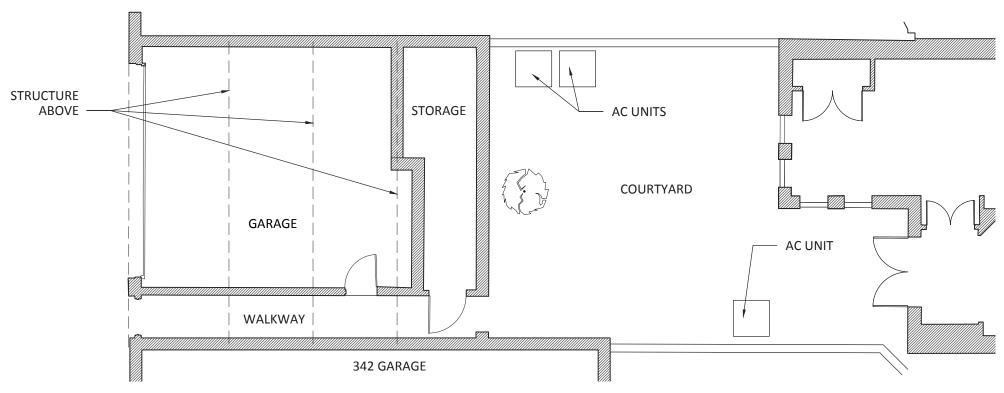


SCALE: 1/8" = 1'-0"

PROPOSED GARAGE AND COURTYARD ELEVATIONS



GARAGE EXISTING ROOF



GARAGE EXISTING PLAN

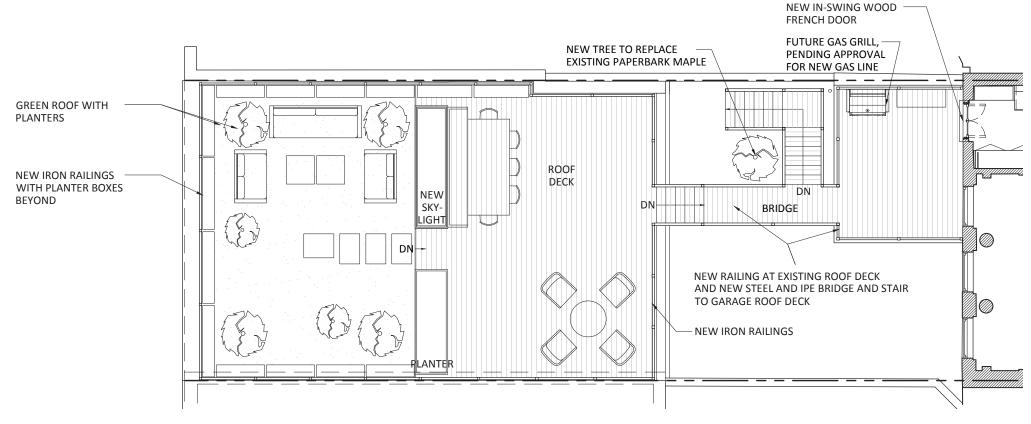
SCALE: 1/8" = 1'-0"

EXISTING PLANS - GARAGE / COURTYARD LEVEL AND FIRST FLOOR

340 BEACON STREET

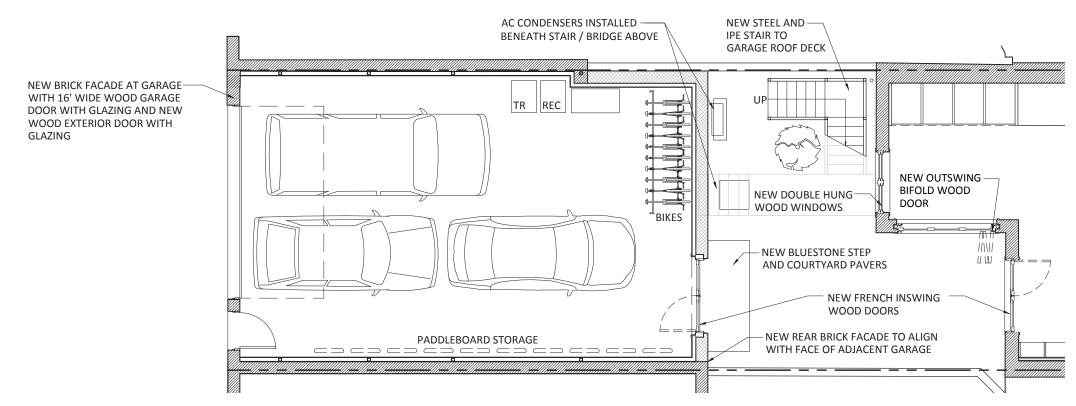
2 NOVEMBER 2021

CATHERINE TRUMAN ARCHITECTS



GARAGE PROPOSED ROOF DECK

GARAGE PROPOSED PLAN



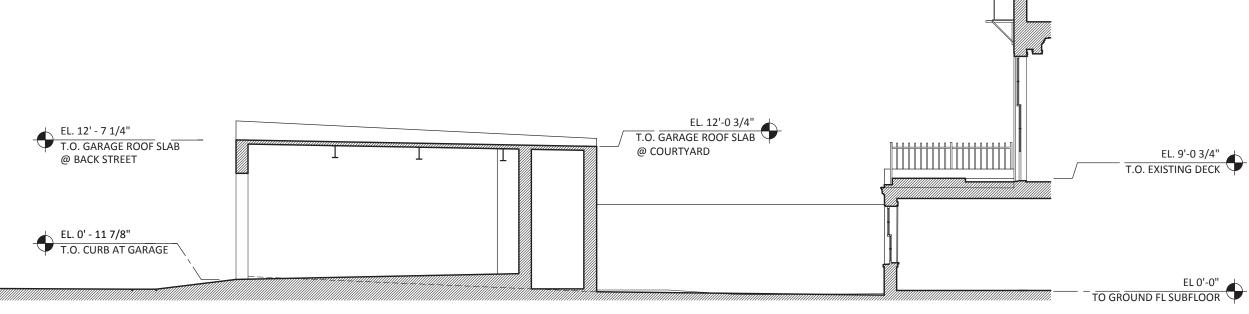
PROPOSED GARAGE PLANS - COURTYARD LEVEL AND ROOF DECK

340 BEACON STREET

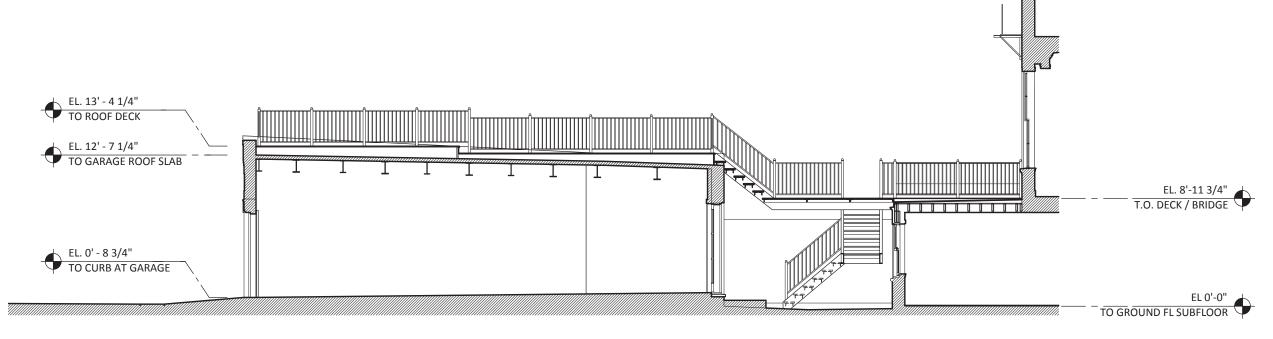
2 NOVEMBER 2021

CATHERINE TRUMAN ARCHITECTS

SCALE: 1/8" = 1'-0"



EXISTING SECTION




PROPOSED SECTION

SCALE: 1/8" = 1'-0"

EXISTING AND PROPOSED GARAGE SECTIONS







334 BEACON STREET REAR ROOF DECK

344 BEACON STREET REAR GARAGE WITH ROOF DECK

348 / 352 BEACON STREET REAR GARAGE WITH ROOF DECK

BEACON STREET PRECEDENTS



142 BEACON STREET (2011) PHOTO FROM BACK STREET



142 BEACON STREET NEW GARAGE WITH ROOF DECK AND CONNECTING BRIDGE



298 BEACON STREET (2011) PHOTO FROM BACK STREET.



298 BEACON STREET NEW GARAGE WITH ROOF DECK AND CONNECTING BRIDGE



472, 474, 476 BEACON STREET (2013) PHOTO FROM BACK STREET.



472, 474, 476 BEACON STREET NEW GARAGES WITH ROOF DECKS AND **CONNECTING BRIDGES**





476 BEACON STREET



474 BEACON STREET

BEACON STREET PRECEDENTS



SKYFLOOR WALKABLE GLASS SKYLIGHT





36" HIGH METAL RAILING AT ROOF DECK




SLIM NANCY EXTERIOR DOWNLIGHT ON POSTS IN BLACK (2" WIDE x 5" TALL)




PROPOSED STYLE OF EXTERIOR LIGHT FIXTURE AT GARAGE (BRASS LIGHT GALLERY 'THE PROVINCIAL' IN VERDIGRIS PATINA)



PROPOSED FLUSH CALL BOX, HOLOVISION MODEL 401, DARK FINISH



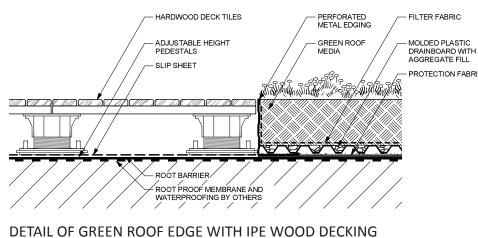
BLUESTONE PAVERS / STEP IN COURTYARD



GREEN ROOF WITH IPE WOOD DECKING ON BISON PAVERS.



IPE OR STEEL PLANTER BOX AT INTERIOR OF ROOF DECK / TREE RING PLANTERS IN GREEN ROOF. PERIMETER PLANTER BOXES TO BE MOVABLE.



DETAIL OF GREEN ROOF EDGE WITH IPE WOOD DECKING ON BISON PAVERS.

GARAGE ROOF DECK AND COURTYARD MATERIALS