



256 - 260 NEWBURY STREET

CHEVRON PARTNERS



	Sheet List
Sheet Number	Sheet Name
0	COVER
1A	EXISTING BUILDING PHOTOS
1B	EXISTING BUILDING PHOTOS
2	SITE PLAN
3	NORTH ELEVATION
4	SOUTH ELEVATION
5	ENLARGED PENTHOUSE ELEVATIONS
6	SIGHT LINE SECTION
7	ENLARGED TERRACE PLAN
8	ENLARGED NORTH ELEVATION AT DIG-OUT
9	ENLARGED SECTION AT DIG-OUT







copyright: EMBARC Studio, C:\Local Revit\20067_256-260 Newbury St_V19_Central_Landmarks Package_ckeller.rvt

EXISTING BUILDING PHOTOS

NEWBURY STREET FACADE

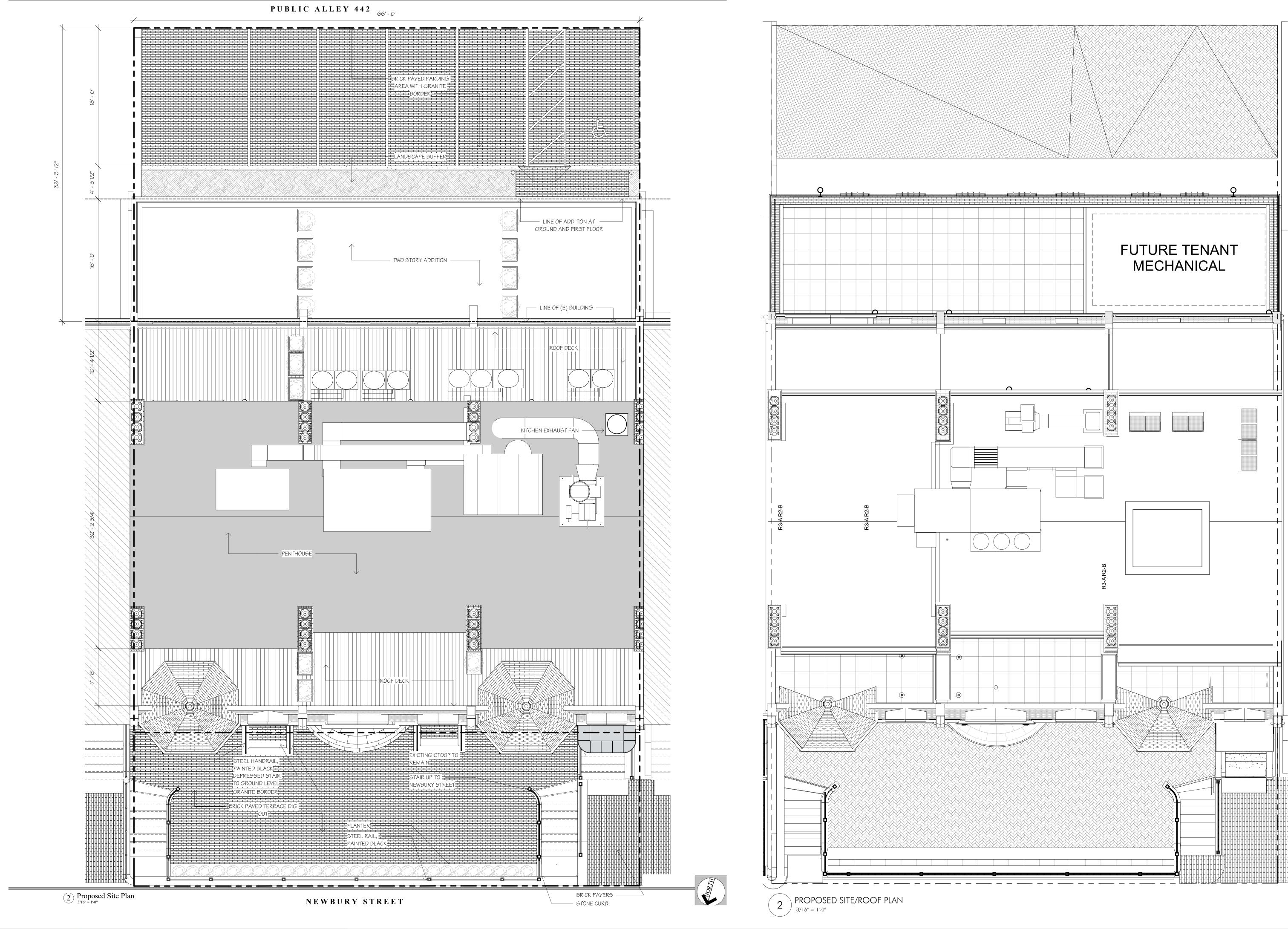




copyright: EMBARC Studio, C:\Local Revit\20067_256-260 Newbury St_V19_Central_Landmarks Package_ckeller.rvt

EXISTING BUILDING PHOTOS

PUBLIC ALLEY FACADE



EMBARC

copyright: EMBARC Studio, C:\Local Revit\20067_256-260 Newbury St_V19_Central_Landmarks Package_ckeller.rvt LLC.

SITE PLAN















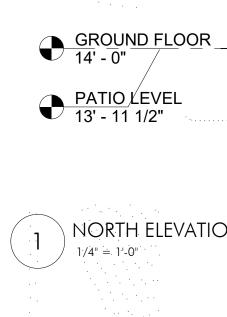














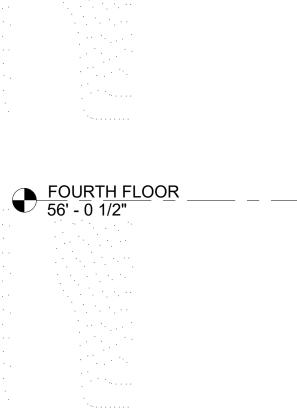


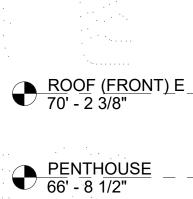


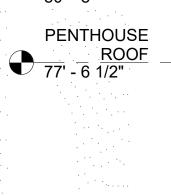


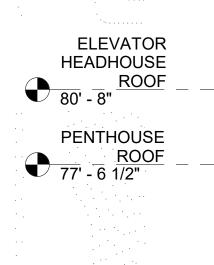




















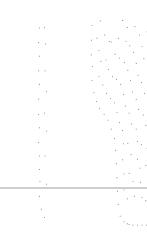
··· · .		
· · · ·		
. • • . •		
· · · ·		
• • •		
 -		
· · · · · · · · · · · · · · · · · · ·		
* .		
-		· · · · · · · · · · · · · · · · · · ·
- · . 		
• • • •		
* . • • •		
• • • •		
• . • • •		
• • •		
• . •		
• • • •		
-		
• . • • .		
• • •		
• . 		
* .		
- · ·	, 1999 - Anna Anna Anna Anna Anna Anna Anna An	
• . • • •		
• • •		
• . •		
• • • •		
• •		
· · · ·		
• • • •		
= .		
• •		
· · · · · · · · · · · · · · · · · · ·		
· · · · · · · · · · · · · · · · · · ·		
• • • • •		256 - 260 NEWBURY STREET
• •		256 - 260 NEWBURY STREET



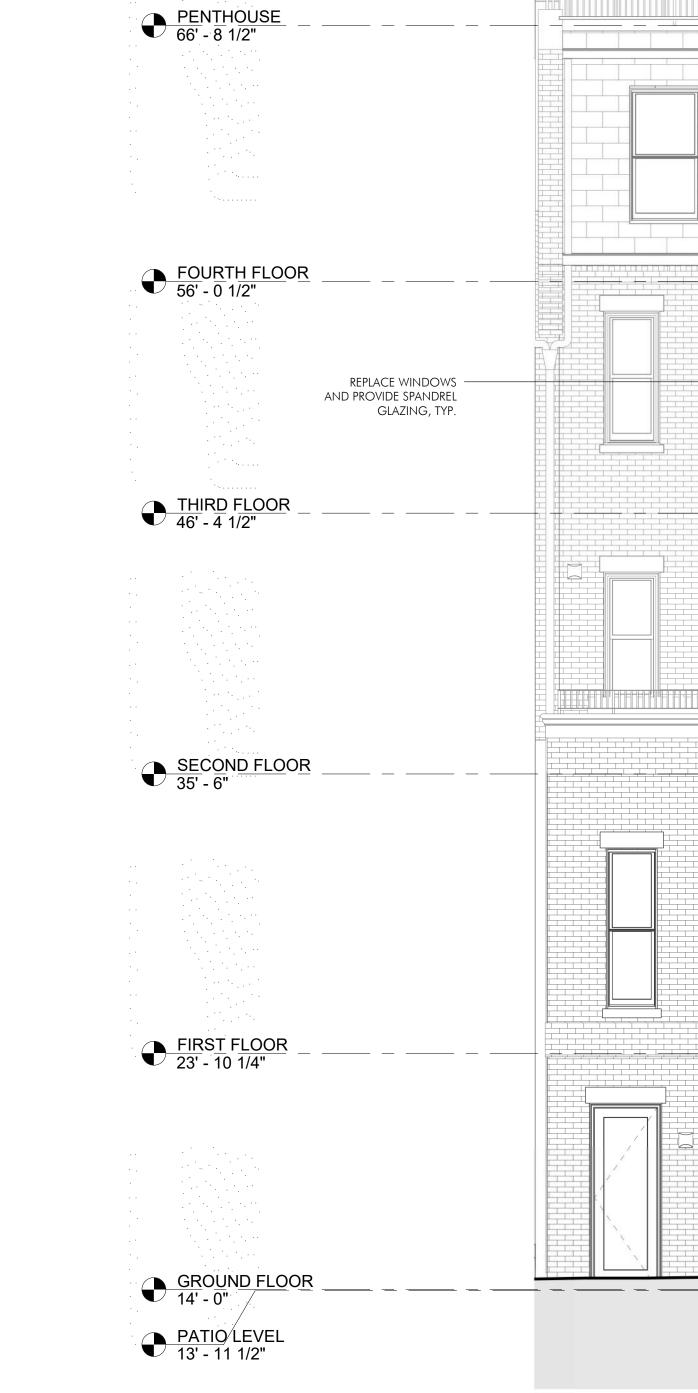
396 Commonwealth Avenue Boston Massachusetts 02215 6 1 7 2 6 6 0 5 5 5 www.meyerandmeyerarchitects.com











ELEVATOR HEADHOUSE

• 80' - 8"

PENTHOUSE **PENTHOUSE ROOF** 77' - 6 1/2"

ROOF (FRONT) E 70' - 2 3/8"

ROOF



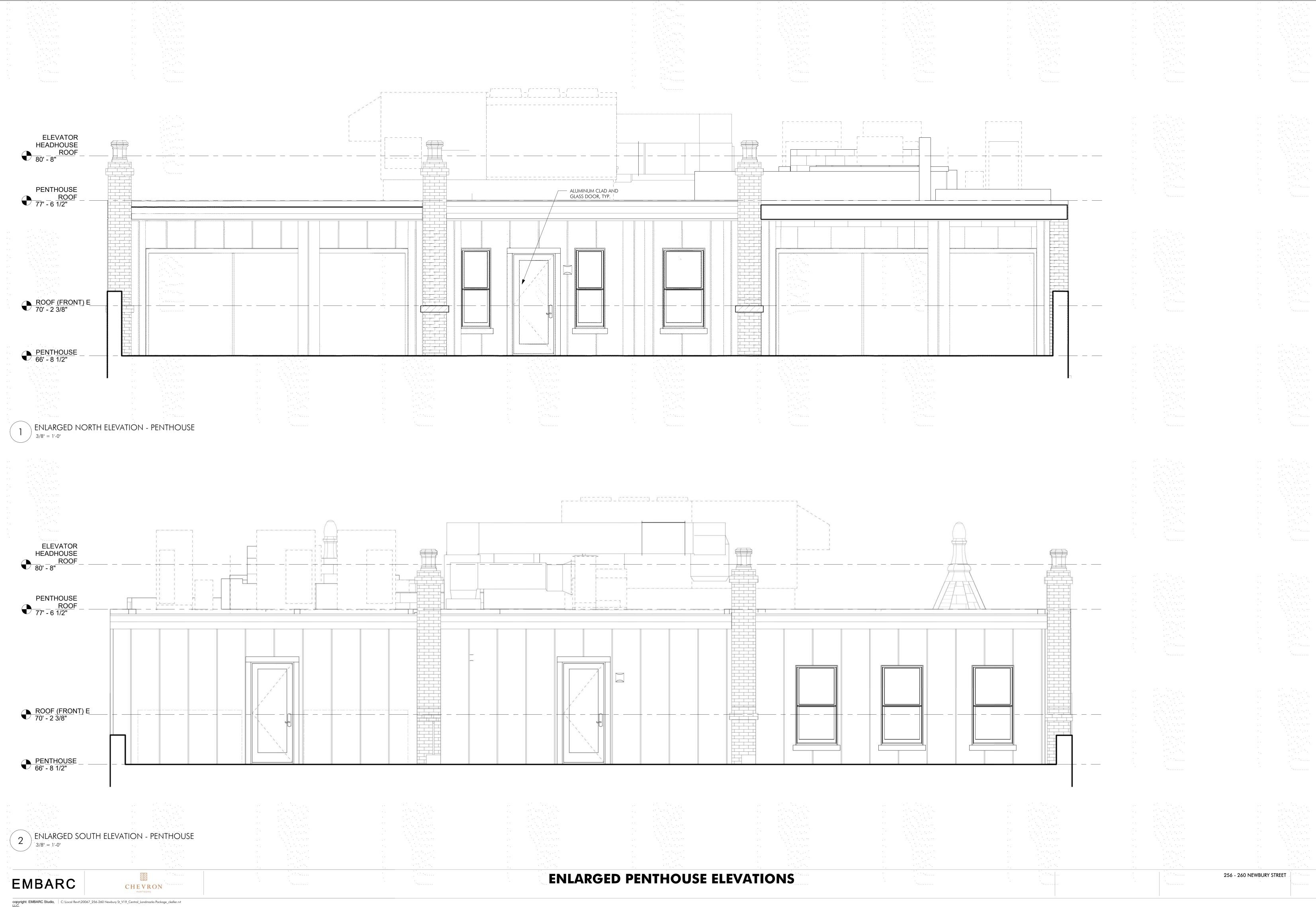
SOUTH ELEVATION




	· .		
	* .		
	•		
		н. Таланан с	
		_	
	· · ·		
		—	
	· · · .		
METAL DOWN	ISPOUT		
	• • •		
		2 - 1 - 1 - 1 - 1 - 1 - 1 - 1 - 1 - 1 -	
	. •		
	• • • •		
	• .		
	· .		
		— 	
	• . •		
RESTORE EXIS		Y REAR	
ELEVATION	ынч с ВКІС 		
		·	
	• •		
	· . · . ·	e Marana e Marana Anton Antoné Marana e Marana Marana	
	· . · . · .		
	· · · ·	- 11	
	· . · . · .	- "	
	· · · · · · · · · · · · · · · · · · ·		
WOOD WIND	OWS, PAI	NTED BLACK.	
WOOD WIND	OWS, PAI		
WOOD WIND MATCH PROF PROVIDE NEW	OWS, PAI ILE AND B / COPPER	NTED BLACK. LACK MOULD. DOWNSPOUT	
WOOD WIND MATCH PROF PROVIDE NEW SERVING ADJ/ GRADE (RECC	OWS, PAI ILE AND B / COPPER ACENT 25	NTED BLACK. LACK MOULD. DOWNSPOUT 4 NEWBURY TO	
WOOD WIND MATCH PROF PROVIDE NEW SERVING ADJ/ GRADE (RECC	OWS, PAI ILE AND B / COPPER ACENT 25	NTED BLACK. LACK MOULD. DOWNSPOUT 4 NEWBURY TO	
WOOD WIND MATCH PROF PROVIDE NEW SERVING ADJ/ GRADE (RECC	OWS, PAI ILE AND B / COPPER ACENT 25	NTED BLACK. LACK MOULD. DOWNSPOUT 4 NEWBURY TO	
MATCH PROF	OWS, PAI ILE AND B / COPPER ACENT 25	NTED BLACK. LACK MOULD. DOWNSPOUT 4 NEWBURY TO	
WOOD WIND MATCH PROF PROVIDE NEW SERVING ADJ/ GRADE (RECC	OWS, PAI ILE AND B / COPPER ACENT 25	NTED BLACK. LACK MOULD. DOWNSPOUT 4 NEWBURY TO	
WOOD WIND MATCH PROF PROVIDE NEW SERVING ADJ/ GRADE (RECC	OWS, PAI ILE AND B / COPPER ACENT 25	NTED BLACK. LACK MOULD. DOWNSPOUT 4 NEWBURY TO	
WOOD WIND MATCH PROF PROVIDE NEW SERVING ADJ/ GRADE (RECC	OWS, PAI ILE AND B / COPPER ACENT 25	NTED BLACK. LACK MOULD. DOWNSPOUT 4 NEWBURY TO	
WOOD WIND MATCH PROF PROVIDE NEW SERVING ADJ/ GRADE (RECC	OWS, PAI ILE AND B / COPPER ACENT 25	NTED BLACK. LACK MOULD. DOWNSPOUT 4 NEWBURY TO	
WOOD WIND MATCH PROF PROVIDE NEW SERVING ADJ/ GRADE (RECC REQUIRED)	OWS, PAI	NTED BLACK. LACK MOULD. DOWNSPOUT 4 NEWBURY TO	
WOOD WIND MATCH PROF PROVIDE NEW SERVING ADJ/ GRADE (RECC REQUIRED)	OWS, PAI	NTED BLACK. LACK MOULD. DOWNSPOUT 4 NEWBURY TO GUTTER AS	
WOOD WIND MATCH PROF PROVIDE NEW SERVING ADJ/ GRADE (RECC REQUIRED)	OWS, PAI	NTED BLACK. LACK MOULD. DOWNSPOUT 4 NEWBURY TO GUTTER AS	
WOOD WIND MATCH PROF PROVIDE NEW SERVING ADJ/ GRADE (RECC REQUIRED)	OWS, PAI	NTED BLACK. LACK MOULD. DOWINSPOUT 4 NEWBURY TO GUTTER AS 	
WOOD WIND MATCH PROF PROVIDE NEW SERVING ADJ/ GRADE (RECC REQUIRED)	OWS, PAI	NTED BLACK. LACK MOULD. DOWNSPOUT 4 NEWBURY TO GUTTER AS	
WOOD WIND MATCH PROF PROVIDE NEW SERVING ADJ/ GRADE (RECC REQUIRED)	OWS, PAI	NTED BLACK. LACK MOULD. DOWINSPOUT 4 NEWBURY TO GUTTER AS 	
WOOD WIND MATCH PROF PROVIDE NEW SERVING ADJ/ GRADE (RECC REQUIRED)	OWS, PAI	NTED BLACK. LACK MOULD. DOWINSPOUT 4 NEWBURY TO GUTTER AS 	
WOOD WIND MATCH PROF PROVIDE NEW SERVING ADJ/ GRADE (RECC REQUIRED)	OWS, PAI	NTED BLACK. LACK MOULD. DOWINSPOUT 4 NEWBURY TO GUTTER AS 	
WOOD WIND MATCH PROF PROVIDE NEW SERVING ADJ/ GRADE (RECC REQUIRED)	OWS, PAI	NTED BLACK. LACK MOULD. DOWINSPOUT 4 NEWBURY TO GUTTER AS 	
WOOD WIND MATCH PROF PROVIDE NEW SERVING ADJ/ GRADE (RECC REQUIRED)	OWS, PAI	NTED BLACK. LACK MOULD. DOWNSPOUT 4 NEWBURY TO GUTTER AS OUTTER AS OMATCH EXISTING S, PAINTED BLACK, TYP.	
WOOD WIND MATCH PROF PROVIDE NEW SERVING ADJ/ GRADE (RECC REQUIRED)	OWS, PAI	NTED BLACK. LACK MOULD. DOWINSPOUT 4 NEWBURY TO GUTTER AS TO MATCH EXISTING TO MATCH EXISTING ES, PAINTED BLACK, TYP.	
WOOD WIND MATCH PROF PROVIDE NEW SERVING ADJ/ GRADE (RECC REQUIRED)	OWS, PAI	NTED BLACK. LACK MOULD. DOWNSPOUT 4 NEWBURY TO GUTTER AS O MATCH EXISTING S, PAINTED BLACK, TYP.	
WOOD WIND MATCH PROF PROVIDE NEW SERVING ADJ/ GRADE (RECC REQUIRED)	OWS, PAI	NTED BLACK. LACK MOULD. DOWNSPOUT 4 NEWBURY TO GUTTER AS OUTTER AS O MATCH EXISTING S, PAINTED BLACK, TYP.	
WOOD WIND MATCH PROF PROVIDE NEW SERVING ADJ/ GRADE (RECC REQUIRED)	OWS, PAI	NTED BLACK. LACK MOULD. DOWINSPOUT 4 NEWBURY TO GUTTER AS TO MATCH EXISTING TO MATCH EXISTING ES, PAINTED BLACK, TYP.	
WOOD WIND MATCH PROF PROVIDE NEW SERVING ADJ/ GRADE (RECC REQUIRED)	OWS, PAI ILE AND B / COPPER ACENT 25 DNFIGURE 	NTED BLACK. LACK MOULD. DOWNSPOUT 4 NEWBURY TO GUTTER AS OUTTER AS O MATCH EXISTING S, PAINTED BLACK, TYP.	
WOOD WIND MATCH PROF PROVIDE NEW SERVING ADJ/ GRADE (RECC REQUIRED)	OWS, PAI ILE AND B / COPPER ACENT 25 DNFIGURE 	NTED BLACK. LACK MOULD. DOWINSPOUT 4 NEWBURY TO GUTTER AS TO MATCH EXISTING TO MATCH EXISTING ES, PAINTED BLACK, TYP.	
WOOD WIND MATCH PROF PROVIDE NEW SERVING ADJ/ GRADE (RECC REQUIRED)	OWS, PAI	NTED BLACK. LACK MOULD. DOWINSPOUT 4 NEWBURY TO GUTTER AS OUTTER AS O MATCH EXISTING ES, PAINTED BLACK, TYP.	
WOOD WIND MATCH PROF PROVIDE NEW SERVING ADJ/ GRADE (RECC REQUIRED)	OWS, PAI	NTED BLACK. LACK MOULD. DOWINSPOUT 4 NEWBURY TO GUTTER AS OUTTER AS O MATCH EXISTING ES, PAINTED BLACK, TYP.	
WOOD WIND MATCH PROF PROVIDE NEW SERVING ADJ/ GRADE (RECC REQUIRED)	OWS, PAI	NTED BLACK. LACK MOULD. DOWINSPOUT 4 NEWBURY TO GUTTER AS TO MATCH EXISTING TO MATCH EXISTING ES, PAINTED BLACK, TYP.	
WOOD WIND MATCH PROF PROVIDE NEW SERVING ADJ/ GRADE (RECC REQUIRED)	OWS, PAI	NTED BLACK. LACK MOULD. DOWINSPOUT 4 NEWBURY TO GUTTER AS O MATCH EXISTING ES, PAINTED BLACK, TYP.	

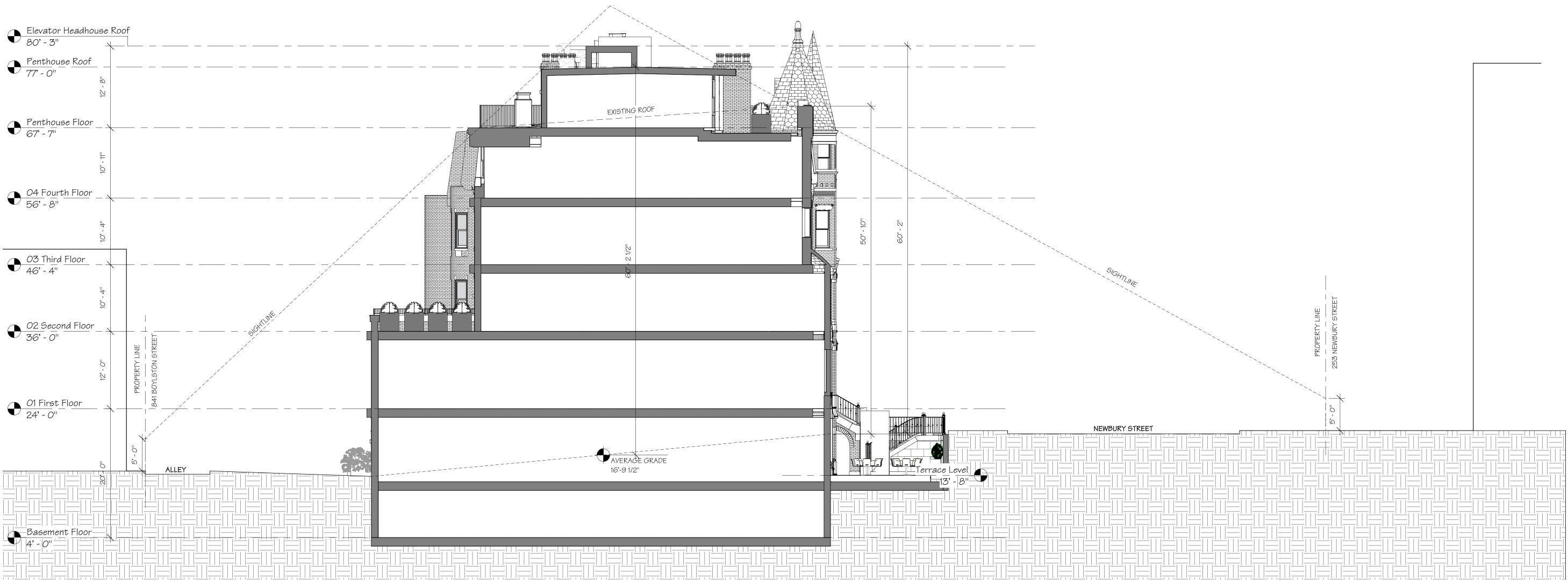
. • • • • • • • • • • •

·		
	- ¹⁹⁹	
•		
•		
	2007 - 20	
	· · · · · · · · · · · · · · · · · · ·	· · · · · · · · · · · · · · · · · · ·
	· · · · · · · · · · · · · · · · · · ·	
•		
•		
	- - 	
		256 - 260 NEWBURY STREET
	1	







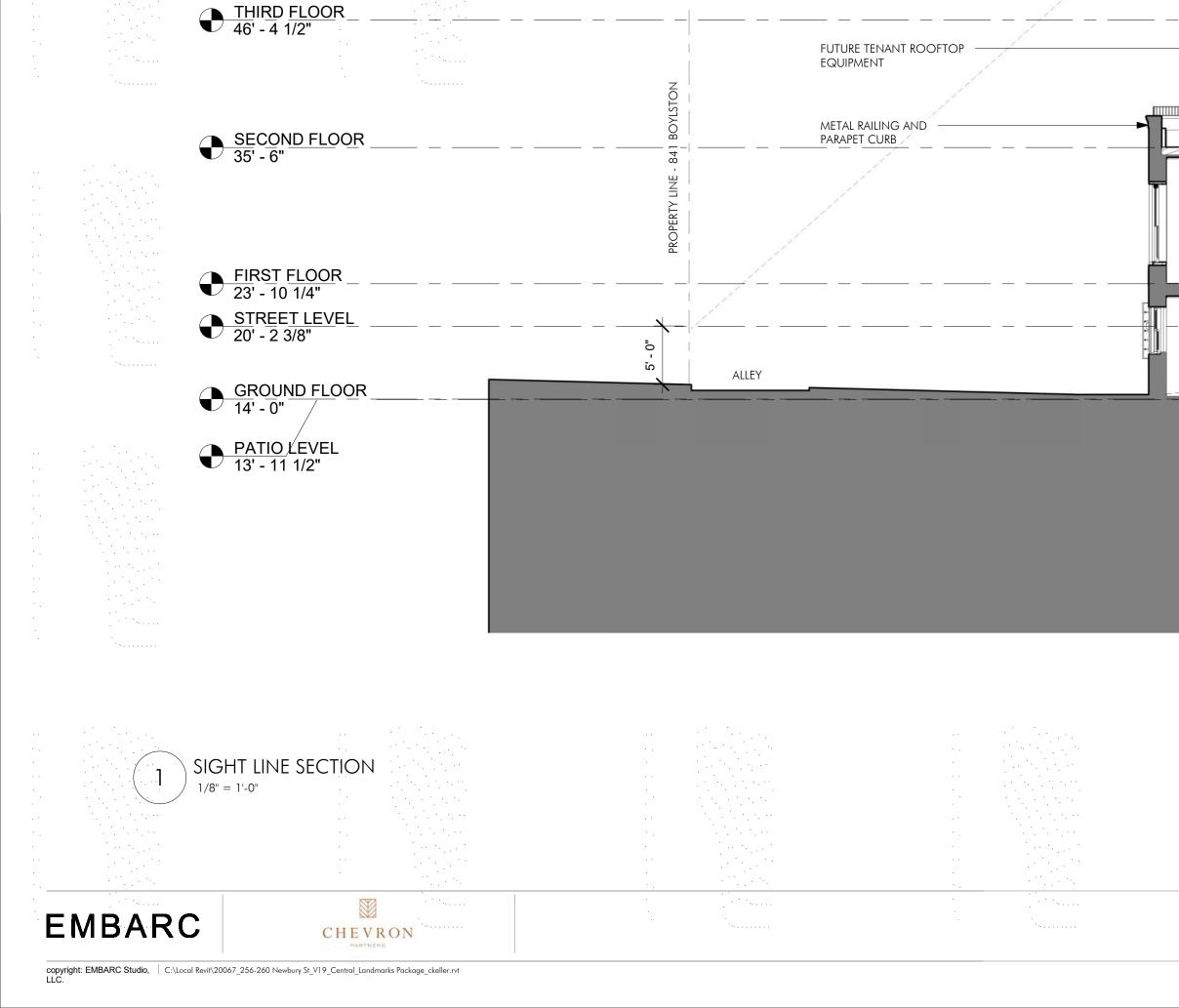


Sightline Diagram

1/8" = 1'-0"




MEYER & MEYER I N C. ARCHITECTURE & INTERIORS 396 Commonwealth Avenue Boston Massachusetts 02215 6 1 7 2 6 6 0 5 5 5 www.meyerandmeyerarchitects.com





FOURTH FLOOR 56' - 0 1/2"



















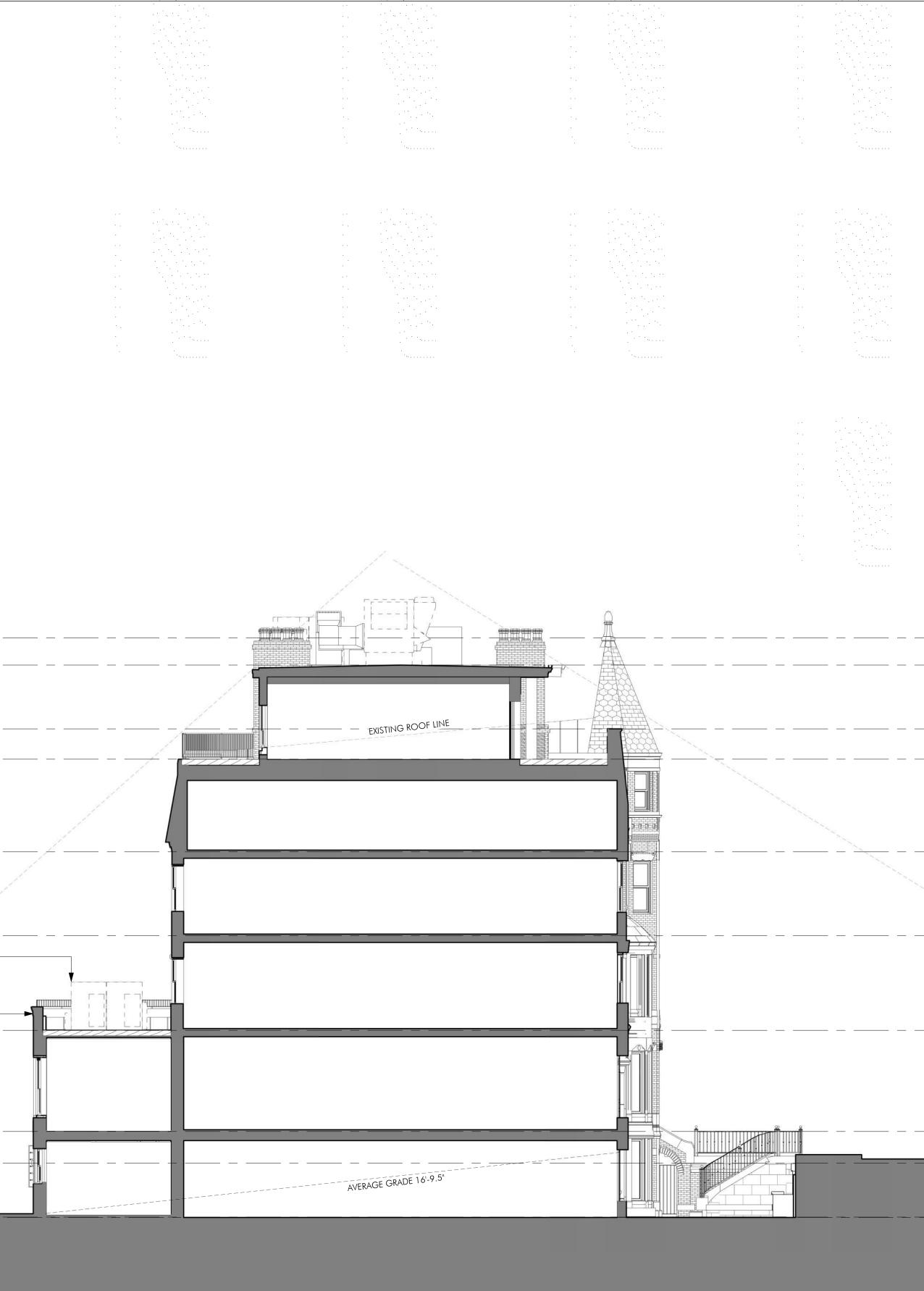













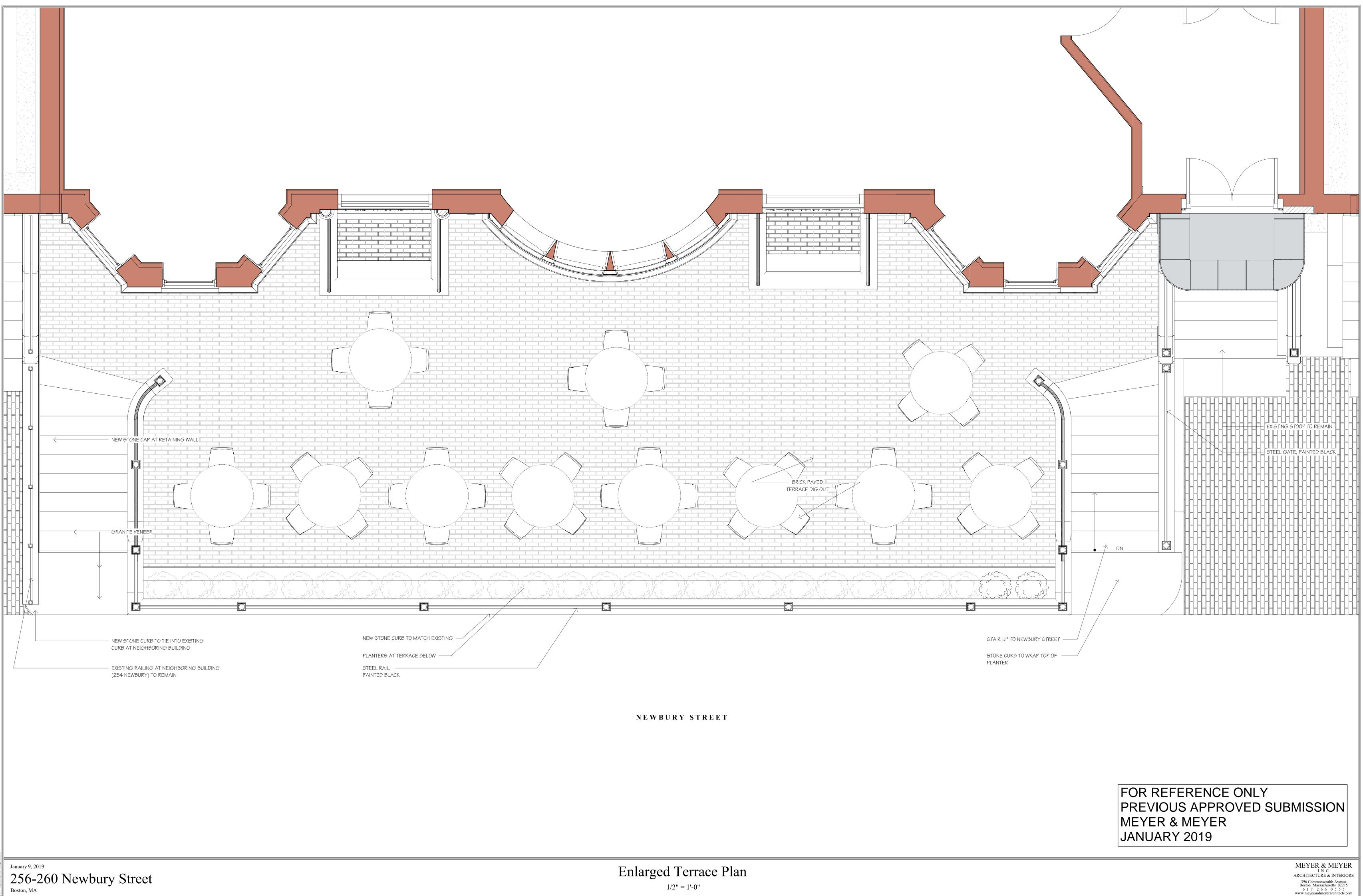




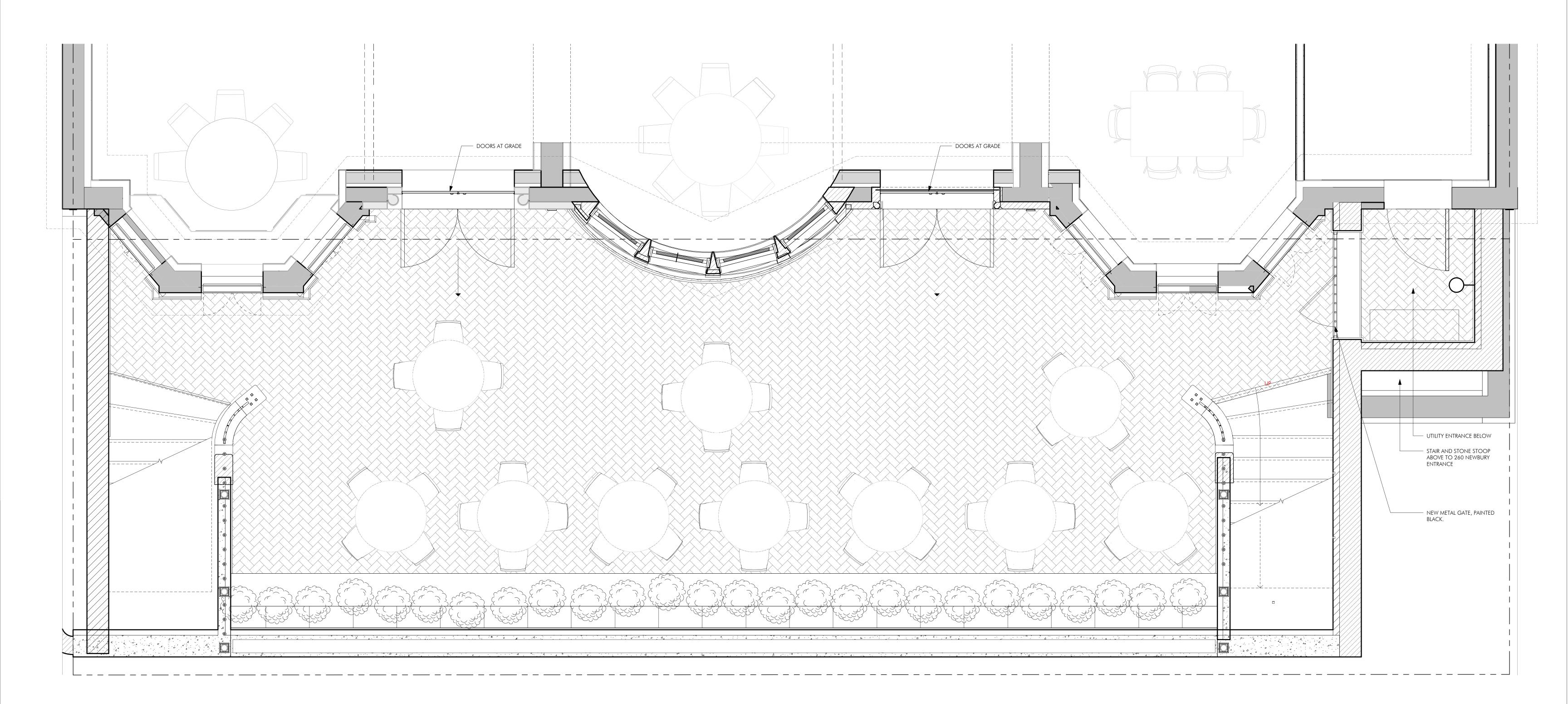




256 - 260 NEWBURY STREET




1/2" = 1'-0"







ENLARGED TERRACE PLAN



256-260 Newbury Street

1/2" = 1'-0"

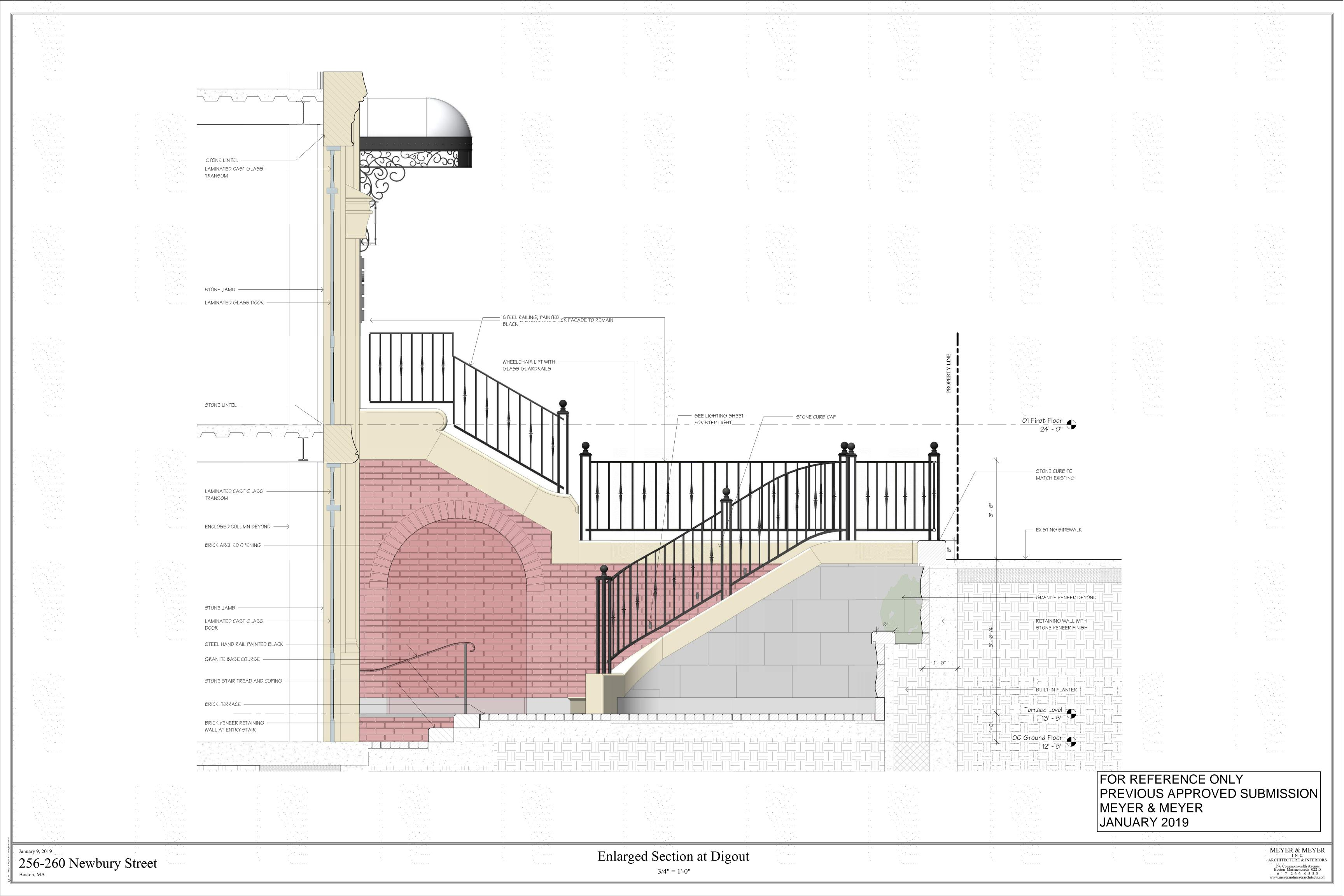
396 Commonwealth Avenue Boston Massachusetts 02215 6 1 7 2 6 6 0 5 5 5 www.meyerandmeyerarchitects.com

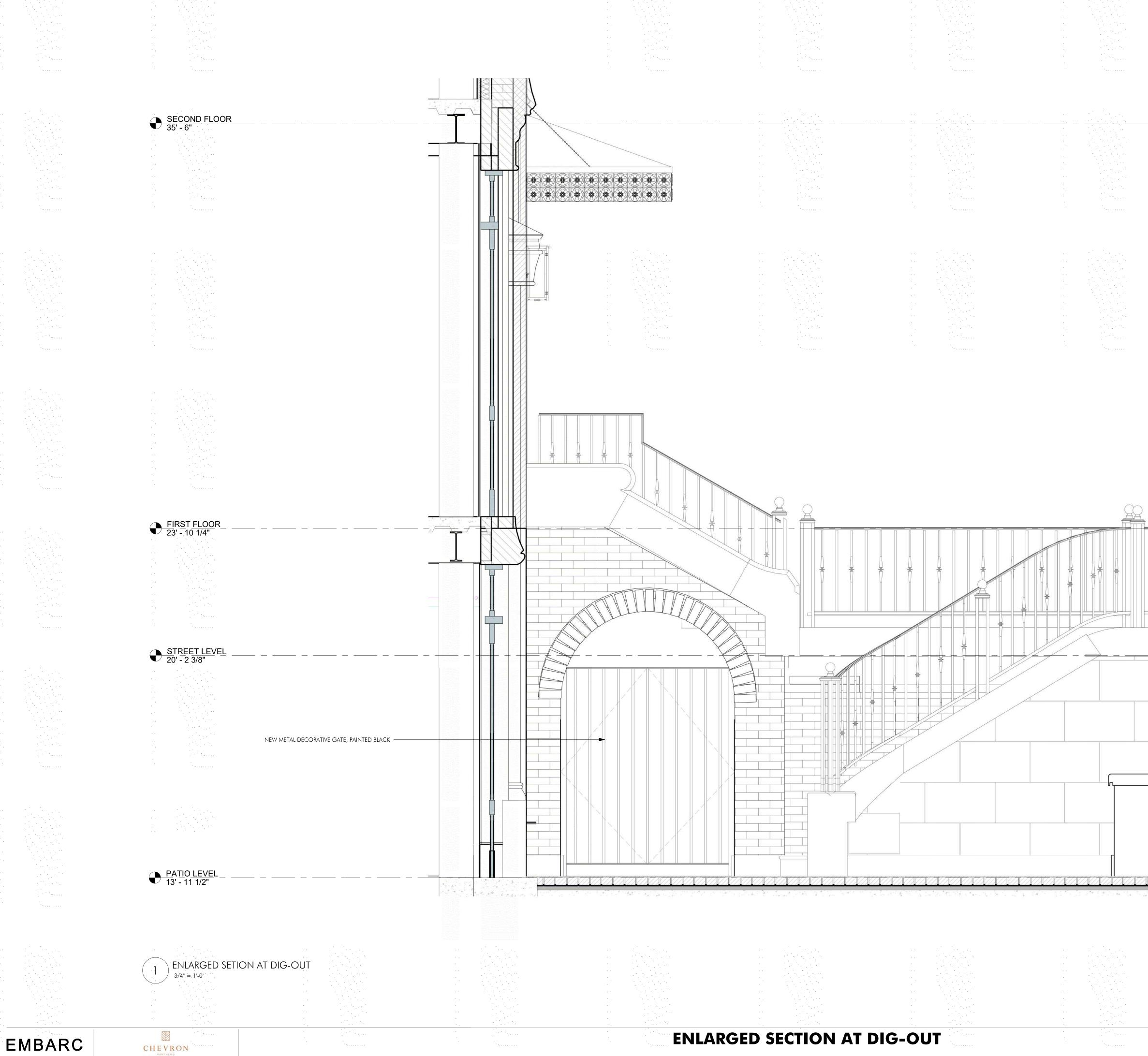
CHEVRON











PARTNERS

copyright: EMBARC Studio, C:\Local Revit\20067_256-260 Newbury St_V19_Central_Landmarks Package_ckeller.rvt LLC.

